

08

NFIS

Table of correspondence with Law 11/2018 and Taxonomy Regulation [PAGE 586]

Table of correspondence with the Corporate Sustainability Reporting Directive (CSRD) [PAGE 600]

Table of content associated with other regulations [PAGE 612] Taxonomy Regulation (EU) 2020/852 and Delegated Acts [PAGE 621]






Table of correspondence with Law 11/2018 and Taxonomy Regulation

In accordance with the provisions of Law 11/2018 of 28 December on nonfinancial information and diversity, CaixaBank presents in the Statement of Non-Financial Information, among other matters, the information necessary to understand the evolution, results and situation of the Group, and the impact of its activity with respect to environmental and social issues, respect for human rights and the fight against corruption and bribery, as well as in relation to staff. The following shows the content requirements to be disclosed as specified in the Law and their agreement with the contents of the 2023 Consolidated Management Report.

aw 11/2018, 28th December	Section or subsection of the CMR 2024 index/Direct Response	Page	Reporting Framework
Description of the business mode	el strategy		
Description of the business model	Section "Value creation model - Business model" Consolidated Management Report (CMR 2024)	134	ESRS2 (SBM-1): Strategy, business model and value chain
	Section "Sustainability information - General introduction - Sustainability strategy and business model" CMR 2024	212	
	Section "Our identity - Presentation of the CaixaBank Group" CMR 2024	10	
	Note 1.1 Consolidated Financial Statements 2024 (CFS 2024)		
	Section "Corporate strategy and environment - Environment" CMR 2024	20	
	Section "Value creation model - Business model" CMR 2024	134	
Business environment and narkets in which the Group	Section "Sustainability information - General introduction - Sustainability strategy and business model" CMR 2024	212	ESRS2 (SBM-1): Strategy, business model and value chain ESRS2 (SBM-2): Interests and views of stakeholders
operates	Section "Sustainability information - General introduction - Sustainability strategy and business model - Integration of the views of key stakeholders into the strategy" CMR 2024	220	
	Note 8 CFS 2024		
	Section "Glossary and structure - Group Structure" CMR 2024	790	
Organisation and structure	Section "Sustainability information - General introduction - Sustainability governance" CMR 2024	519	ESRS2 (GOV-1): The role of the administrative, management and supervisory bodies
5	Section "Corporate Governance" CMR 2024	40	ESRS2 (SBM-1): Strategy, business model and value chain
	Note 8 CFS 2024		
Objectives and strategies	Section "Corporate strategy and environment - Strategy" CMR 2024	28	ESRS2 (SBM-1): Strategy, business model and value chain ESRS2 (MDR-T): Tracking effectiveness of policies and
	Section "Sustainability information - General introduction - Sustainability strategy and business model" CMR 2024	212	 actions through targets E1-4 S3-5 S1-5



Law 11/2018, 28th December	Section or subsection of the CMR 2024 index/Direct Response	Page	Reporting Framework
Description of the business model	strategy		
Main factors and trends that can	Section "Corporate strategy and environment - Environment" CMR 2024	20	– ESRS2 (SBM-1): Strategy, business model and value
affect future evolution	Section "Sustainability information - General introduction - Sustainability strategy and business model" CMR 2024	212	chain
Description of the policies applied to the Group, which will include due dilligence procedures applied to identify, assess,	Section "Risk Management" CMR 2024	124	ESRS2 (GOV-4): Statement on due diligence ESRS2 (MDR-P): Policies adopted to manage material sustainability matters E1 (E1-2): Policies related to the mitigation of and adaptation to climate change S1 (S1-1): Policies related to own workforce
prevent and mitigate significant risks and implications, and control and verification procedures, including any	Section "Sustainability information - General introduction - Sustainability governance - Framework for Policies, principles and statements in the field of sustainability" CMR 2024	194	S1 (S1-1): Policies related to own workforce S3 (S3-1): Policies related to affected communities S4 (S4-1): Policies related to consumers and end-users G1 (G1-1): Corporate culture and corporate culture
measures adopted	Section "Sustainability Information - General Introduction - Sustainability Governance - Statement on due diligence" CMR 2024	201	policies and business conduct
The result of the policies, including key indicators that allow for progress to be monitored and assessed	The outcomes of the policies, along with key indicators and their trends, are outlined in the following thematic sections: Climate Change, Own Workforce, Impacted Communities, Customers, Business Conduct, and in <i>entity-specific</i> areas: Sustainable finance and Cybersecurity.	-	ESRS2 (MDR-P): Policies adopted to manage material sustainability matters ESRS2 (MDR-M): Metrics in relation to material sustainability matters E1-1 E1-2 E1-3 E1-4 S1-1 S1-3 S1-4 S1-5 S3-1 S3-4 S3-5 S4-1 S4-3 S4-4 S4-5 G1-1 G1-2 G1-3 G1-5
The main short, medium and	Section "Risk Management" CMR 2024	124	ESRS2 (SBM-3): Material impacts, risks and
long-term risks associated with the group's activities. These include, inter alia, trade relations, products or services that can have negative effects in these areas	Section "Sustainability information - General introduction - Sustainability strategy and business model - Material impacts, risks and opportunities" CMR 2024	225	opportunities, including how they inform its strategy and business model. ESRS2 (IRO-1): Description of the processes for
	Section "Sustainability information - General introduction - Materiality Analysis" CMR 2024	230	determining and evaluating material impacts, risks and opportunities



Law 11/2018, 28th December	Section or subsection of the CMR 2024 index/Direct Response	Page	ESRS Reporting Framework
General			
Reporting framework	Section "Sustainability information - General introduction - Basis for preparation" CMR 2024	173	ESRS2 (BP-1): General basis for preparation of sustainability statements ESRS2 (BP-2): Disclosures in relation to specific circumstances
	Section "Sustainability information - General introduction - Materiality Analysis" CMR 2024	230	ESRS2 (SBM-3): Material impacts, risks and opportunities and their interaction with strategy and business model
Materiality principle	Section "Sustainability information - General introduction - Sustainability strategy and business model - Material impacts, risks and opportunities" CMR 2024	225	ESRS2 (IRO-1): Description of the processes to identify and assess material impacts, risks and opportunities
Matters relating to human rights	and ethical conduct		
Application of due diligence procedures regarding human rights; prevention of risks of human rights violations and, where applicable, measures to	Section "Sustainability Information - General Introduction - Sustainability Governance - Statement on due diligence" CMR 2024	201	ESRS2 (GOV-4): Statement on due diligence ESRS2 (MDR-P): Policies adopted to manage material sustainability matters ESRS2 (MDR-A): Actions and resources in relation to material sustainability matters S1 (S1-1): Policies related to own workforce S3 (S3-1): Policies related to affected communities (ref.
mitigate, manage and redress possible abuses committed	Section "Sustainability information - General introduction - Sustainability governance - Framework for Policies, principles and statements in the field of sustainability" CMR 2024	194	Human Rights Policy) S4 (S4-1): Policies related to consumers and end-users (ref. Human Rights Policy)
Allegations of cases of human rights violations	Section "Sustainability information - Governance - Mechanisms for detecting and investigating illicit behaviours" CMR 2024	462	S1 (S1-17): Incidents, complaints and severe human rights impacts
Promotion of and compliance with the provisions of	Section "Sustainability information - Social - Own workforce - Work environment and compensation" CMR 2024	356	
fundamental Conventions of the International Labour Organisation related to	Section "Sustainability information - Governance - Management of relationships with suppliers" CMR 2024	486	ESRS2 (MDR-P): Policies adopted to manage material sustainability matters
respecting the freedom of association and the right to collective bargaining	Section "Sustainability information - General introduction - Sustainability governance - Framework for Policies, principles and statements in the field of sustainability" CMR 2024	194	S1 (S1-1): Policies related to own workforce
The elimination of discrimination	Section "Sustainability information - Social - Own Workforce - Diversity and equal opportunity" CMR 2024	332	ESRS2 (MDR-P): Policies adopted to manage material
in employment and the workplace	Section "Sustainability information - General introduction - Sustainability governance - Framework for Policies, principles and statements in the field of sustainability" CMR 2024	194	sustainability matters S1 (S1-1): Policies related to own workforce
The elimination of forced or	Section "Sustainability information - Social - Own workforce - Work environment and compensation" CMR 2024	356	ESRS2 (MDR-P): Policies adopted to manage material
compulsory labour and the effective abolition of child labour	Section "Sustainability information - General introduction - Sustainability governance - Framework for Policies, principles and statements in the field of sustainability" CMR 2024	194	sustainability matters S1 (S1-1): Policies related to own workforce



Law 11/2018, 28th December	Section or subsection of the CGR 2024 index/Direct Response	Page	Reporting Framework
Matters relating to human rights a	and ethical conduct		
Measures adopted to prevent	Section "Sustainability information - Governance - Prevention and detection of corruption and bribery" CMR 2024	474	ESRS2 (MDR-P): Policies adopted to manage material sustainability matters – ESRS2 (MDR-A): Actions and resources in relation to
	Section "Sustainability information - Governance - Corporate culture and corporate culture policies and business conduct" CMR 2024	445	material sustainability matters ESRS2 (MDR-M): Metrics in relation to material
corruption and bribery	Section "Sustainability Information - General Introduction - Sustainability Governance" CMR 2024	177	sustainability matters G1 (G1-1): Corporate culture and corporate culture policies and business conduct
	Section "Sustainability information - General introduction - Sustainability governance - Framework for Policies, principles and statements in the field of sustainability" CMR 2024	194	G1 (G1-3): Prevention and detection of corruption and bribery G1 (G1-4): Cases of corruption and bribery
Measures to fight against money	Section "Sustainability information - General introduction - Sustainability governance - Framework for Policies, principles and statements in the field of sustainability" CMR 2024	194	ESRS2 (MDR-P): Policies adopted to manage material sustainability matters ESRS2 (MDR-A): Actions and resources in relation to material sustainability matters ESRS2 (MDR-M): Metrics in relation to material sustainability matters G1 (G1-1): Corporate culture and corporate culture policies and business conduct G1 (G1-3): Prevention and detection of corruption and bribery GRI 413.1
laundering	Section "Sustainability information - Governance - Corporate culture and corporate culture policies and business conduct" CMR 2024	445	
	Section "Sustainability information - Governance - Prevention and detection of corruption and bribery" CMR 2024	474	
Contributions to foundations and non-profit entities	Section "Sustainability Information - Social - Affected communities - Social action" CMR 2024	375	
Subcontracting and suppliers: inclusion of social, gender equality and environmental matters in the procurement policy; in relationships with suppliers and subcontractors, consideration of their social and environmental responsibility; oversight systems and their audit and results	Section "Sustainability information - Governance - Management of relationships with suppliers" CMR 2024	486	ESRS2 (MDR-P): Policies adopted to manage material sustainability matters ESRS2 (MDR-A): Actions and resources in relation to material sustainability matters ESRS2 (MDR-M): Metrics in relation to material curtainability matters
	Section "Sustainability information - General introduction - Sustainability governance - Framework for Policies, principles and statements in the field of sustainability" CMR 2024	194	– sustainability matters G1 (G1-2): Management of relationships with supplier



Law 11/2018, 28th December	Section or subsection of the CMR 2024 index/Direct Response	Page	Reporting Framework
Environmental issues			
Detailed information on the current and foreseeable effects of the company's environmental activities	Section "Sustainability information - General introduction - Sustainability strategy and business model - Material impacts, risks and opportunities" CMR 2024	225	
	Section "Sustainability information - General introduction - Materiality Analysis" CMR 2024	230	E1 (SBM-3): Material impacts, risks and opportunities and their interaction with strategy and business model E1 (IRO-1): Description of the processes to identify and
	Section "Sustainability information - Environment - Climate change" CMR 2024	240	assess material climate-related impacts, risks and opportunities E1 (E1-6): Gross Scopes 1, 2, 3 and Total GHG emissions E1 (E1-9): Anticipated financial effects from material
	Section "Sustainability information - Sustainable finance - Sustainability risk management / ESG" CMR 2024	503	ESRS2 (SBM-3): Material impacts, risks and opportunities ESRS2 (SBM-3): Material impacts, risks and opportunities and their interaction with strategy and business model (IRO-1): Description of the processes to identify and assess material climate-related impacts, risks and opportunities
	Section "Sustainability information - Sustainable finance - Sustainable business" CMR 2024	519	
Detailed information on the current and foreseeable effects of the company's health and safety activities	Section "Sustainability information - Social - Own workforce - Work environment and compensation - Promoting well-being in a healthy and sustainable environment" CMR 2024	364	
	Section "Sustainability information - General introduction - Sustainability strategy and business model - Material impacts, risks and opportunities" CMR 2024	225	
	Section "Sustainability information - General Introduction - Materiality Analysis" CMR 2024	230	

Environmental assessment or certification procedures	Section "Sustainability information - Environment - Climate change" CMR 2024	240	ESRS2 (MDR-A): Actions and resources in relation to material sustainability matters E1 (IRO-1): Description of the processes to identify and assess material climate-related impacts, risks and opportunities E2 (IRO-1) E3 (IRO-1) E3 (IRO-1) E4 (IRO-1) E5 (IRO-1)
	Section "Sustainability information - General Introduction - Materiality Analysis" CMR 2024	230	_



Law 11/2018, 28th December	Section or subsection of the CMR 2024 index/Direct Response	Page	Reporting Framework
Environmental issues			
Resources dedicated to the prevention of environmental risks	Section "Sustainability information - Environment - Climate change" CMR 2024	240	ESRS2 (MDR-A): Actions and resources in relation to material sustainability matters E1 (E1-3): Actions and resources in relation to climate
	Section "Sustainability information - Sustainable finance - Sustainability risk management / ESG" CMR 2024	503	change policies E1 (E1-7): GHG removals and GHG mitigation projects financed through carbon credits
Application of the principle of precaution	Section "Sustainability information - General introduction - Sustainability governance - Framework for Policies, principles and statements in the field of sustainability" CMR 2024	194	ESRS2 (MDR-P): Policies adopted to manage material sustainability matters ESRS2 (MDR-A): Actions and resources in relation to material sustainability matters ESRS2 (MDR-M): Metrics in relation to material sustainability matters ESRS2 (MDR-T): Tracking effectiveness of policies and actions through targets E1 (E1-1): Transition plan for climate change mitigation E1 (E1-3): Actions and resources in relation to climate
	Section "Sustainability information - Environment - Climate change" CMR 2024	240	E1 (E1-3): Actions and resources in relation to climate change policies
	Considering the nature of the Group's operations, there is no substantial environmental risk to the Group, and therefore, no provisions have been made to mitigate such risks. CaixaBank has not been subject to any significant fines or sanctions related to compliance with environmental regulations in 2024.		ESRS2 (MDR-A): Actions and resources in relation to material sustainability matters E1 (IRO-1): Description of the process to identify and assess climate-related material impacts, risks and opportunities
Amount of provisions and guarantees for environmental risks	Section "Sustainability information - General introduction - Sustainability governance - Framework for Policies, principles and statements in the field of sustainability" CMR 2024	194	E1 (E1-1): Transition plan for climate change mitigation E1 (E1-3): Actions and resources in relation to climate change policies E1 (E1-7): GHG removals and GHG mitigation projects
	Section "Sustainability information - Environment - Climate change" CMR 2024	240	financed through carbon credits E1 (E1-9): Anticipated financial effects from material
	Note 24 "Provisions" Consolidated Financial Statements 2024 (CFS 2024)		physical and transition risks and potential climate- related opportunities
Measures to prevent, reduce or restore carbon emissions that seriously affect the environment, taking into account any activity specific form of air pollution, including noise and light pollution	Section "Sustainability information - Environment - Climate change" CMR 2024	240	ESRS2 (MDR-A): Actions and resources in relation to material sustainability matters E1 (E1-3): Actions and resources in relation to climate change policies E1 (E1-7): GHG removals and GHG mitigation projects financed through carbon credits
Prevention, recycling and reuse measures, and other forms of recovering and eliminating waste;	This is not material for CaixaBank Group.		E5 (IRO 1)
actions to fight against food waste	Section "Sustainability information - Environment - Climate change - Climate strategy - Environmental management plan" CMR 2024	296	



Law 11/2018, 28th December	Section or subsection of the CMR 2024 index/Direct Response	Page	Reporting Framework	
Environmental issues				
Water consumption and supply with respect for local limitations and constraints	This is not material for CaixaBank Group.			
	Section "Sustainability information - Environment - Climate change - Climate strategy - Environmental management plan" CMR 2024	296	E3 (IRO 1)	
Consumption of raw materials and measures adopted to	This is not material for CaixaBank Group.			
improve the efficiency of their use	Section "Sustainability information - Environment - Climate change - Climate strategy - Environmental management plan" CMR 2024	296	E3 (IRO 1)	
Direct and indirect energy consumption, measures taken to improve energy efficiency and the use of renewable energy	Section "Sustainability information - Environment - Climate change - Climate strategy - Environmental management plan" CMR 2024	296	ESRS2 (MDR-A): Actions and resources in relation to material sustainability matters E1 (E1-3): Actions and resources in relation to climate change policies E1 (E1-5): Energy consumption and mix	
The important elements of greenhouse gas emissions generated as a result of the company's activities, including the use of the goods and services it provides	Section "Sustainability information - Environment - Climate change" CMR 2024	240	ESRS2 (MDR-M): Metrics in relation to material sustainability matters E1 (E1-6): Gross Scopes 1, 2, 3 and Total GHG emissions	
Law 11/2018, 28th December	Section or subsection of the CMR 2024 index/Direct Response	Page	Reporting Framework	
Environmental issues				
Environmental issues				
Environmental issues	Section "Sustainability information - General introduction - Sustainability strategy and business model - Material impacts, risks and opportunities" CMR 2024	225		
Environmental issues	Section "Sustainability information - General introduction - Sustainability strategy and business model - Material impacts, risks and opportunities" CMR 2024 Section "Sustainability information - General introduction - Sustainability strategy and business model" CMR 2024		ESRS2 (MDR-A): Actions and resources in relation to material sustainability matters E1 (SBM-3): Material impacts, risks and opportunities	
	and business model - Material impacts, risks and opportunities" CMR 2024	225	material sustainability matters E1 (SBM-3): Material impacts, risks and opportunities	
The measures adopted to adapt to the consequences of climate	and business model - Material impacts, risks and opportunities" CMR 2024 Section "Sustainability information - General introduction - Sustainability strategy and business model" CMR 2024	225	material sustainability matters	
The measures adopted to adapt to the consequences of climate	and business model - Material impacts, risks and opportunities" CMR 2024 Section "Sustainability information - General introduction - Sustainability strategy and business model" CMR 2024 Section "Sustainability information - Environment - Climate change" CMR 2024 Section "Sustainability information - Sustainable finance - Sustainability risk	225 212 240	material sustainability matters E1 (SBM-3): Material impacts, risks and opportunities and their interaction with strategy and business model E1 (E1-1): Transition plan for climate change mitigation E1 (E1-3): Actions and resources in relation to climate	



	This is not material for CaixaBank Group due to the nature of its activities. Section "Sustainability information - General introduction - Materiality Analysis" CMR 2024	230	ESRS2 (MDR-T): Tracking effectiveness of policies and actions through targets
Preservation of biodiversity	Section "Sustainability information - Sustainable finance - Sustainability risk management / ESG" CMR 2024	503	E1 (E1-4): Targets related to climate change mitigation and adaptation
Impacts caused by activities or operations in protected areas	This is not material for CaixaBank Group.		E1 (SBM-3): Material impacts, risks and opportunities, including how they inform its strategy and business model. E4 (IRO-1): Description of the process to identify and assess climate-related material impacts, risks and opportunities
Social and personnel matters			
Dialogue with local communities actions taken to ensure the safeguard and advancement of these communities. Relationships with agents in local communities	Section "Sustainability information - Sustainability governance - Integration of the views of key stakeholders into the strategy" CMR 2024	220	ESRS2 (MDR-A): Actions and resources in relation to material sustainability matters ESRS 2 (SBM-2): Interests and views of stakeholders S1 (S1-2): Processes for engaging with own workers a
	Section "Sustainability information - Social - Own workforce" CMR 2024	326	workers' representatives about impacts S3 (S3-2): Processes for engaging with affected
	Section "Sustainability information - Social - Affected communities" CMR 2024	375	communities about impacts



Law 11/2018, 28th December	Section or subsection of the CGR 2024 index/Direct Response	Page	Reporting Framework
Corporate matters and employees	S		
Measures adopted to promote employment. Impact of the company's activity on employment and local development. Impact of the company on local populations and in the surrounding area	Section "Sustainability information - Social - Affected communities - Social action" CMR 2024	375	ESRS2 (MDR-A): Actions and resources in relation to material sustainability matters S1 (SBM-3): Material impacts, risks and opportunities, including how they inform its strategy and business model S1 (S1-4): Taking action on material impacts on own workforce, and approaches to mitigating material risks and pursuing material opportunities related to own workforce, and effectiveness of those actions S3 (SBM-3): Material impacts, risks and opportunities, including how they inform its strategy and business model S3 (S3-4): Taking action on material impacts on affected communities, and approaches to managing material risks and pursuing material opportunities related to affected communities, and effectiveness of those
	Section "Sustainability information - Customers - Financial inclusion and fostering employability" CMR 2024	407	actions
	Section "Our Identity - Memberships and Alliances" CMR 2024	544	ESRS2 (MDR-A): Actions and resources in relation to — material sustainability matters
Association and sponsorship actions	Section "Sustainability information - Governance - Political influence and lobbying activities" CMR 2024	481	ESRS2 (MDR-M): Metrics in relation to material sustainability matters G1 (G1-5): Political influence and lobbying activities
	Section "Risk management - Reputation" CMR 2024	131	
Policy against all forms of discrimination and diversity	Section "Sustainability information - Social - Own workforce - Diversity and equal opportunity" CMR 2024	332	ESRS2 (MDR-P): Policies adopted to manage material sustainability matters ESRS2 (MDR-A): Actions and resources in relation to
management Measures to promote equal treatment and equal opportunities between	Section "Sustainability information - Social - Own workforce - Work environment and compensation" CMR 2024	356	 material sustainability matters S1 (S1-1): Policies related to own workforce S1 (S1-4): Taking action on material impacts and
men and women	Section "Sustainability information - General introduction - Sustainability governance - Framework for Policies, principles and statements in the field of sustainability" CMR 2024	194	approaches to mitigating material risks and pursuing material opportunities related to own workforce, and effectiveness of those actions and approaches
Equality plans, measures adopted to promote employment, protocols against sexual and gender-based harassment,	Section "Sustainability information - General introduction - Sustainability governance - Framework for Policies, principles and statements in the field of sustainability" CMR 2024	194	ESRS2 (MDR-P): Policies adopted to manage material sustainability matters ESRS2 (MDR-A): Actions and resources in relation to material sustainability matters S1 (S1-1): Policies related to own workforce
integration and universal accessibility for people with	Section "Sustainability information - Social - Own workforce - Diversity and equal opportunity" CMR 2024	332	S1 (S1-4): Taking action on material impacts and approaches to mitigating material risks and pursuing material opportunities related to own workforce, and
disabilities	Section "Sustainability information - Governance - Management of relationships with suppliers" CMR 2024	486	 material opportunities related to own workforce, and effectiveness of those actions and approaches



Law 11/2018, 28th December	Section or subsection of the CMR 2024 index/Direct Response	Page	Reporting Framework
Social and personnel matters			
Social dialogue: (i) Procedures for informing, consulting and negotiating with employees (ii) Mechanisms and procedures available to the company to encourage the involvement of employees in the company's management, in terms of information, queryng and participation (Law 5/2022,	Section "Sustainability information - Social - Own workforce - Work environment and compensation" CMR 2024	356	ESRS2 (MDR-A): Actions and resources in relation to material sustainability matters S1 (S1-2): Processes for engaging with own workers and workers' representatives about impacts S1 (S1-3): Processes to remediate negative impacts and channels for own workers to raise concerns S1 (S1-8): Collective bargaining coverage and social dialogue
amending the consolidated text of the Corporate Enterprise Act)	Section "Sustainability information - Social - Own workforce - Dialogue with employees" CMR 2024	371	
Total number of employees by	Section "Sustainability information - Social - Own workforce - Diversity and equal opportunity" CMR 2024	332	
gender, age, country, occupational classification and	Section "Sustainability Information - Social - Own workforce - Characteristics of the workforce" CMR 2024	327	GRI 2-7, 405-1
contract type	Section "Sustainability Information - Social - Own workforce - Professional development of talent" CMR 2024	347	
Average annual number of permanent, temporary and part- time contracts, broken down by gender, age and occupational classification	The activities of the Group are not significantly cyclical or seasonal. For this reason, the annual average indicator is not significantly different from the number of employees at year-end		GRI 405-1
	Section "Sustainability information - Social - Own workforce - Diversity and equal opportunity" CMR 2024	332	
Average remuneration and its evolution disaggregated by	Section "Sustainability information - Social - Own workforce - Diversity and equal opportunity" CMR 2024	332	ESRS2 (MDR-M): Metrics in relation to material
gender, age and occupational classification	Section "Sustainability Information - Social - Own workforce - Professional development of talent" CMR 2024	347	sustainability matters
Number of dismissals by gender,	Section "Sustainability information - Social - Own workforce - Diversity and equal opportunity" CMR 2024	332	— GRI 401-1
age and professional category	Section "Sustainability Information - Social - Own workforce - Professional development of talent" CMR 2024	347	- GRI 401-1
Salary gap	Section "Our identity - CaixaBank in 2024 - People and culture" CMR 2024	14	ESRS2 (MDR-T): Tracking effectiveness of policies and actions through targets ESRS2 (MDR-M): Metrics in relation to material sustainability matters
	Section "Sustainability information - Social - Own workforce - Diversity and equal opportunities" CMR 2024	332	S1 (S1-16): Compensation metrics (pay gap and total compensation)
Average remuneration of Directors and Executives by	Section "Sustainability information - Social - Own workforce - Diversity and equal opportunity" CMR 2024	332	GRI 405-2
gender	Section "Sustainability information - General Introduction - Sustainability Governance" CGR 2024	177	



Law 11/2018, 28th December	Section or subsection of the CMR 2024 index/Direct Response	Page	Reporting Framework
Social and personnel matters			
Implementation of policies to	Section "Sustainability information - Social - Own workforce - Work environment and compensation" CMR 2024	356	ESRS2 (MDR-P): Policies adopted to manage material
Implementation of policies to disconnect from work	Section "Sustainability information - General introduction - Sustainability governance - Framework for Policies, principles and statements in the field of sustainability" CMR 2024	177	sustainability matters S1 (S1-1): Policies related to own workforce S1 (S1-15): Work-life balance metrics
Number of employees with disabilities	Section "Sustainability information - Social - Own workforce - Diversity and equal opportunity" CMR 2024	332	ESRS2 (MDR-M): Metrics in relation to material sustainability matters S1 (S1-12): Persons with disabilities
Organisation of working hours	Section "Sustainability information - Sustainability governance - Framework for Policies, principles and statements in the field of sustainability" CMR 2024	177	ESRS2 (MDR-P): Policies adopted to manage material sustainability matters S1 (S1-1): Policies related to own workforce S1 (S1-4): Taking action on material impacts on own workforce, and approaches to mitigating material risks and pursuing material opportunities related to own
	Section "Sustainability information - Social - Own workforce - Work environment and compensation" CMR 2024	356	workforce, and effectiveness of those actions S1 (S1-15): Work-life balance metrics
Number of hours of absenteeism	Section "Sustainability information - Social - Own workforce - Work environment and compensation" CMR 2024	356	GRI 403-9 / GRI 403-10
Measures for promoting work-life balance for both parents	Section "Sustainability information - Social - Own workforce - Work environment and compensation" CMR 2024	356	ESRS2 (MDR-A): Actions and resources in relation to material sustainability matters S1 (S1-4): Taking action on material impacts on own workforce, and approaches to mitigating material risks and pursuing material opportunities related to own workforce, and effectiveness of those actions S1 (S1-15): Work-life balance metrics
Occupational health and safety conditions	Section "Sustainability information - Social - Own workforce - Work environment and compensation" CMR 2024	356	ESRS2 (MDR-A): Actions and resources in relation to material sustainability matters S1 (S1-4): Taking action on material impacts on own workforce, and approaches to mitigating material risks and pursuing material opportunities related to own workforce, and effectiveness of those actions
Occupational accidents, in particular their frequency and severity, distributed by gender	Section "Sustainability information - Social - Own workforce - Work environment and compensation" CMR 2024	356	ESRS2 (MDR-M): Metrics in relation to material sustainability matters
Type of occupational illnesses and distributed by gender	CaixaBank's activities do not lead to the development in its workers of any of the classified occupational diseases		ESRS2 (MDR-M): Metrics in relation to material sustainability matters
Percentage of employees covered by a collective bargaining agreement by country	Section "Sustainability information - Social - Own workforce - Work environment and compensation" CMR 2024	356	ESRS2 (MDR-M): Metrics in relation to material sustainability matters S1 (S1-8): Collective bargaining coverage and social dialogue



Law 11/2018, 28th December	Section or subsection of the CMR 2024 index/Direct Response	Page	Reporting Framework
Social and personnel matters			
Overview of collective bargaining agreements, particularly in the field of occupational health and safety	Section "Sustainability information - Social - Own workforce - Work environment and compensation" CMR 2024	356	S1 (S1-8): Collective bargaining coverage and social dialogue S1 (S1-2): Processes for engaging with own workforce and workers' representatives about impacts
Policies implemented in the field	Section "Sustainability information - Social - Own workforce - Professional talent development" CMR 2024	347	ESRS2 (MDR-P): Policies adopted to manage material sustainability matters S1 (S1-1): Policies related to own workforce
of training	Section "Sustainability information - Sustainability governance - Framework for Policies, principles and statements in the field of sustainability" CMR 2024	194	S1 (S1-13): Training and skills development metrics G1 (G1-1): Corporate culture and corporate culture policies and business conduct
Total hours of training by job caategory	Section "Sustainability information - Sustainability governance - Framework for Policies, principles and statements in the field of sustainability" CMR 2024	194	GRI 404-1
Protocols for integration and universal accessibility for people with disabilities. Universal access for people with disabilities	Section "Sustainability information - Social - Own workforce - Diversity and equal opportunity" CMR 2024	332	ESRS2 (MDR-A): Actions and resources in relation to material sustainability matters
	Section "Sustainability information - Social - Customers - Financial inclusion and promotion of employability" CMR 2024	407	S1 (S1-12): Persons with disabilities



Law 11/2018, 28th December	Section or subsection of the CMR 2024 index/Direct Response	Page	Reporting Framework
Other information			
Complaint systems available to customers	Section "Sustainability information - Social - Customers - Customer service" CMR 2024	403	ESRS2 (MDR-M): Metrics in relation to material sustainability matters S4 (S4-3): Processes to remediate negative impacts and channels for consumers and end-users to raise concerns
Number of complaints received from customers and their	Section "Sustainability information - Social - Customers - Customer service" CMR 2024	403	S4 (S4-3): Processes to remediate negative impacts and channels for consumers and end-users to raise concerns S4 (S4-4) Taking action on material impacts on consumers and end-users, and approaches to managing material
from customers and their resolution	Section "Sustainability information - Social - Customers - Customer experience" CMR 2024	393	risks and pursuing material opportunities related to consumers and end- users, and effectiveness of those actions S4 (S4-5) Targets related to managing material negative impacts, advancing positive impacts, and managing material risks and opportunities
	This is not material for CaixaBank Group due to the nature of its activities.		ESRS2 (MDR-P): Policies adopted to manage material sustainability matters
Measures for customer health and safety	Section "Sustainability information - General introduction - Sustainability governance - Framework for Policies, principles and statements in the field of sustainability" CMR 2024	194	 ESRS2 (MDR-A): Actions and resources in relation to material sustainability matters S4 (S4-1): Policies related to consumers and end-users S4 (S4-4): Taking action on material impacts on consumers and end- users, and approaches to managing material risks and pursuing material opportunities related
	Section "Sustainability information - Social - Customers - Customer care" CMR 2024	397	to consumers and end-users, and effectiveness of those actions
Amount of profit obtained, country-by-country	Section "Sustainability information - Governance - Tax transparency" CMR 2024	496	GRI 201-1
Amount of profit tax paid	Section "Sustainability information - Governance - Tax transparency" CMR 2024	496	GRI 201-1/ GRI 207-4
Amount of subsidies received	Section "Grants and public aid received" of Annex 5 CFS 2024		GRI 201-4



Taxonomy Regulation (EU) 2020/852 and Delegated Acts C2022/4987	Section or subsection of the CMR 2024 index/Direct Response	Page
Proportion in total assets of exposures to Taxonomy-eligible economic activitiesSection "Sustainability information - Environment - Green taxonomy" CMR 2024 Section "NFIS - Taxonomy Regulation (EU) 2020/852 and Delegated Acts" CMR 2024Proportion in total assets of exposures to Taxonomy non-eligible economic activitiesSection "Sustainability information - Environment - Green taxonomy" CMR 2024 Section "Sustainability information - Environment - Green taxonomy" CMR 2024 Section "NFIS - Taxonomy Regulation (EU) 2020/852 and Delegated Acts" CMR 2024 Section "NFIS - Taxonomy Regulation (EU) 2020/852 and Delegated Acts" CMR 2024 Section "NFIS - Taxonomy Regulation (EU) 2020/852 and Delegated Acts" CMR 2024 Section "Sustainability information - Environment - Green taxonomy" CMR 2024 Section "NFIS - Taxonomy Regulation (EU) 2020/852 and Delegated Acts" CMR 2024 Section "NFIS - Taxonomy Regulation (EU) 2020/852 and Delegated Acts" CMR 2024 Section "NFIS - Taxonomy Regulation (EU) 2020/852 and Delegated Acts" CMR 2024 Section "NFIS - Taxonomy Regulation (EU) 2020/852 and Delegated Acts" CMR 2024 Section "NFIS - Taxonomy Regulation (EU) 2020/852 and Delegated Acts" CMR 2024 Section "NFIS - Taxonomy Regulation (EU) 2020/852 and Delegated Acts" CMR 2024Proportion in total assets of exposures to derivativesSection "Sustainability information - Environment - Green taxonomy" CMR 2024 Section "NFIS - Taxonomy Regulation (EU) 2020/852 and Delegated Acts" CMR 2024Proportion in total assets of exposures to companies that are not required to publish non-financial information in accordance with Article 19bis orSection "Sustainability information - Environment - Green taxonomy" CMR 2024Section "Sustainability information - Environment - Green taxonomy" CMR 2024Section "Sustainability information - Environment - Green taxonomy" CMR 2024	315	
activities	Section "NFIS - Taxonomy Regulation (EU) 2020/852 and Delegated Acts" CMR 2024	621
Proportion in total assets of exposures to Taxonomy-eligible economic activitiesSection "Sustainability information - Environment - Green taxonomy" CMR 2024 Section "NFIS - Taxonomy Regulation (EU) 2020/852 and Delegated Acts" CMR 2024Proportion in total assets of exposures to Taxonomy non-eligible economic activitiesSection "Sustainability information - Environment - Green taxonomy" CMR 2024 Section "NFIS - Taxonomy Regulation (EU) 2020/852 and Delegated Acts" CMR 2024 Section "NFIS - Taxonomy Regulation (EU) 2020/852 and Delegated Acts" CMR 2024 Section "NFIS - Taxonomy Regulation (EU) 2020/852 and Delegated Acts" CMR 2024 Section "NFIS - Taxonomy Regulation (EU) 2020/852 and Delegated Acts" CMR 2024 Section "NFIS - Taxonomy Regulation (EU) 2020/852 and Delegated Acts" CMR 2024 Section "NFIS - Taxonomy Regulation (EU) 2020/852 and Delegated Acts" CMR 2024 Section "NFIS - Taxonomy Regulation (EU) 2020/852 and Delegated Acts" CMR 2024 Section "NFIS - Taxonomy Regulation (EU) 2020/852 and Delegated Acts" CMR 2024 Section "NFIS - Taxonomy Regulation (EU) 2020/852 and Delegated Acts" CMR 2024Proportion in total assets of exposures to derivativesSection "Sustainability information - Environment - Green taxonomy" CMR 2024 Section "NFIS - Taxonomy Regulation (EU) 2020/852 and Delegated Acts" CMR 2024Proportion in total assets of exposures to companies that are not required to publish non-financial information in accordance with Article 19bis or 29bis of Directive 2013/34/EU (NFRD)Section "Sustainability information - Environment - Green taxonomy" CMR 2024 Section "NFIS - Taxonomy Regulation (EU) 2020/852 and Delegated Acts" CMR 2024 Section "NFIS - Taxonomy Regulation (EU) 2020/852 and Delegated Acts" CMR 2024Proportion in total assets of the trading bookSection "Sustainability information - Environment - Green taxonomy	315	
activities	Section "Sustainability information - Environment - Green taxonomy" CMR 2024 Section "NFIS - Taxonomy Regulation (EU) 2020/852 and Delegated Acts" CMR 2024 Section "Sustainability information - Environment - Green taxonomy" CMR 2024 Section "NFIS - Taxonomy Regulation (EU) 2020/852 and Delegated Acts" CMR 2024 Section "Sustainability information - Environment - Green taxonomy" CMR 2024 Section "NFIS - Taxonomy Regulation (EU) 2020/852 and Delegated Acts" CMR 2024 Section "NFIS - Taxonomy Regulation (EU) 2020/852 and Delegated Acts" CMR 2024 Section "Sustainability information - Environment - Green taxonomy" CMR 2024 Section "Sustainability information - Environment - Green taxonomy" CMR 2024 Section "NFIS - Taxonomy Regulation (EU) 2020/852 and Delegated Acts" CMR 2024 Section "NFIS - Taxonomy Regulation (EU) 2020/852 and Delegated Acts" CMR 2024 Section "NFIS - Taxonomy Regulation (EU) 2020/852 and Delegated Acts" CMR 2024 Section "NFIS - Taxonomy Regulation (EU) 2020/852 and Delegated Acts" CMR 2024 Section "NFIS - Taxonomy Regulation (EU) 2020/852 and Delegated Acts" CMR 2024 Section "NFIS - Taxonomy Regulation (EU) 2020/852 and Delegated Acts" CMR 2024 Section "NFIS - Taxonomy Regulation (EU) 2020/852 and Delegated Acts" CMR 2024 Section "NFIS - Taxonomy Regulation (EU) 2020/852 and Delegated Acts" CMR 2024 Section "Sustainability information - Environment - Green taxonomy" CMR 2024 Section "NFIS - Taxonomy Regulation (EU) 2020/852 and Delegated Acts" CMR 2024 Section "NFIS - Taxonomy Regulation (EU) 2020/852 and Delegated Acts" CMR 2024 Section "NFIS - Taxonomy Regulation (EU) 2020/852 and Delegated Acts" CMR 2024 Section "NFIS - Taxonomy Regulation (EU) 2020/852 and Delegated Acts" CMR 2024 Section "NFIS - Taxonomy Regulation (EU) 2020/852 and Delegated Acts" CMR 2024	621
Proportion in total assests of exposures to central governments, central	Section "Sustainability information - Environment - Green taxonomy" CMR 2024	315
banks and supranational issuers	Section "Sustainability information - Environment - Green taxonomy" CMR 2024osures to Taxonomy non-eligible economicSection "NFIS - Taxonomy Regulation (EU) 2020/852 and Delegated Acts" CMR 2024osures to Taxonomy non-eligible economicSection "Sustainability information - Environment - Green taxonomy" CMR 2024osures to central governments, centralSection "Sustainability information - Environment - Green taxonomy" CMR 2024osures to central governments, centralSection "Sustainability information - Environment - Green taxonomy" CMR 2024osures to derivativesSection "NFIS - Taxonomy Regulation (EU) 2020/852 and Delegated Acts" CMR 2024osures to companies that are not required ion in accordance with Article 19bis or "RD)Section "NFIS - Taxonomy Regulation (EU) 2020/852 and Delegated Acts" CMR 2024rading bookSection "NFIS - Taxonomy Regulation - Environment - Green taxonomy" CMR 2024and interbank loansSection "NFIS - Taxonomy Regulation - Environment - Green taxonomy" CMR 2024section "NFIS - Taxonomy Regulation (EU) 2020/852 and Delegated Acts" CMR 2024section "NFIS - Taxonomy Regulation (EU) 2020/852 and Delegated Acts" CMR 2024section "NFIS - Taxonomy Regulation (EU) 2020/852 and Delegated Acts" CMR 2024section "NFIS - Taxonomy Regulation (EU) 2020/852 and Delegated Acts" CMR 2024rading bookSection "Sustainability information - Environment - Green taxonomy" CMR 2024section "NFIS - Taxonomy Regulation (EU) 2020/852 and Delegated Acts" CMR 2024section "NFIS - Taxonomy Regulation (EU) 2020/852 and Delegated Acts" CMR 2024section "NFIS - Taxonomy Regulation (EU) 2020/852 and Delegated Acts" CMR 2024section "NFIS - Tax	621
Droportion in total access of ovpositives to derivatives	Section "Sustainability information - Environment - Green taxonomy" CMR 2024	315
Proportion in total assets of exposures to derivatives	Internet Section "NFIS - Taxonomy Regulation (EU) 2020/852 and Delegated Acts" CMR 2024nomic nomicSection "Sustainability information - Environment - Green taxonomy" CMR 2024ral ral Section "NFIS - Taxonomy Regulation (EU) 2020/852 and Delegated Acts" CMR 2024Section "Sustainability information - Environment - Green taxonomy" CMR 2024Section "Sustainability information - Environment - Green taxonomy" CMR 2024Section "NFIS - Taxonomy Regulation (EU) 2020/852 and Delegated Acts" CMR 2024Section "NFIS - Taxonomy Regulation (EU) 2020/852 and Delegated Acts" CMR 2024Section "Sustainability information - Environment - Green taxonomy" CMR 2024Section "NFIS - Taxonomy Regulation (EU) 2020/852 and Delegated Acts" CMR 2024Section "NFIS - Taxonomy Regulation (EU) 2020/852 and Delegated Acts" CMR 2024Section "NFIS - Taxonomy Regulation (EU) 2020/852 and Delegated Acts" CMR 2024Section "NFIS - Taxonomy Regulation (EU) 2020/852 and Delegated Acts" CMR 2024Section "NFIS - Taxonomy Regulation (EU) 2020/852 and Delegated Acts" CMR 2024Section "NFIS - Taxonomy Regulation (EU) 2020/852 and Delegated Acts" CMR 2024Section "NFIS - Taxonomy Regulation (EU) 2020/852 and Delegated Acts" CMR 2024Section "NFIS - Taxonomy Regulation (EU) 2020/852 and Delegated Acts" CMR 2024Section "NFIS - Taxonomy Regulation (EU) 2020/852 and Delegated Acts" CMR 2024Section "Sustainability information - Environment - Green taxonomy" CMR 2024Section "Sustainability information - Environment - Green taxonomy" CMR 2024Section "Sustainability information - Environment - Green taxonomy" CMR 2024Section "Sustainability information - Environment - Green taxonomy" CMR	621
Proportion in total assets of exposures to companies that are not required	Section "Sustainability information - Environment - Green taxonomy" CMR 2024	315
29bis of Directive 2013/34/EU (NFRD)	Section "Sustainability information - Environment - Green taxonomy" CMR 2024Section "NFIS - Taxonomy Regulation (EU) 2020/852 and Delegated Acts" CMR 2024Section "Sustainability information - Environment - Green taxonomy" CMR 2024Section "Sustainability information - Environment - Green taxonomy" CMR 2024Section "NFIS - Taxonomy Regulation (EU) 2020/852 and Delegated Acts" CMR 2024Section "NFIS - Taxonomy Regulation (EU) 2020/852 and Delegated Acts" CMR 2024Section "NFIS - Taxonomy Regulation (EU) 2020/852 and Delegated Acts" CMR 2024Section "NFIS - Taxonomy Regulation (EU) 2020/852 and Delegated Acts" CMR 2024Section "NFIS - Taxonomy Regulation (EU) 2020/852 and Delegated Acts" CMR 2024Section "NFIS - Taxonomy Regulation (EU) 2020/852 and Delegated Acts" CMR 2024Section "NFIS - Taxonomy Regulation (EU) 2020/852 and Delegated Acts" CMR 2024Section "NFIS - Taxonomy Regulation (EU) 2020/852 and Delegated Acts" CMR 2024Section "NFIS - Taxonomy Regulation (EU) 2020/852 and Delegated Acts" CMR 2024Section "NFIS - Taxonomy Regulation (EU) 2020/852 and Delegated Acts" CMR 2024Section "NFIS - Taxonomy Regulation (EU) 2020/852 and Delegated Acts" CMR 2024Section "NFIS - Taxonomy Regulation (EU) 2020/852 and Delegated Acts" CMR 2024Section "NFIS - Taxonomy Regulation (EU) 2020/852 and Delegated Acts" CMR 2024Section "NFIS - Taxonomy Regulation (EU) 2020/852 and Delegated Acts" CMR 2024Section "NFIS - Taxonomy Regulation (EU) 2020/852 and Delegated Acts" CMR 2024Section "NFIS - Taxonomy Regulation (EU) 2020/852 and Delegated Acts" CMR 2024Section "NFIS - Taxonomy Regulation (EU) 2020/852 and Delegated Acts" CMR 2024Section "NFIS - Taxo	621
Dreportion in total accest of the trading book	Section "Sustainability information - Environment - Green taxonomy" CMR 2024	315
Proportion in total assest of the trading book	Section "NFIS - Taxonomy Regulation (EU) 2020/852 and Delegated Acts" CMR 2024	621
Properties is total access of demand interbank loans	Section "Sustainability information - Environment - Green taxonomy" CMR 2024	315
Proportion in total assets of demand interbank loans	Section "NFIS - Taxonomy Regulation (EU) 2020/852 and Delegated Acts" CMR 2024	621



Table of correspondence with the Corporate Sustainability Reporting Directive (CSRD)

			Section	Subsection	Page
ESRS 2 - Genera	l Disclos	ures			
Basis for	BP-1	General basis for preparation of the sustainability statement	Sustainability information - General introduction	Basis for preparation	173
preparation of the report	BP-2	Disclosures in relation to specific circumstances	Sustainability information - General introduction	Basis for preparation	173
	GOV-1	The role of the administrative, management and supervisory bodies	Sustainability information - General introduction	Sustainability governance	177
	GOV-2	Information provided to and sustainability matters addressed by the undertaking's administrative, management and supervisory bodies	Sustainability information - General introduction	Sustainability governance	177
Governance	GOV-3	Integration of sustainability-related performance in incentive schemes	Sustainability information - General introduction	Sustainability governance	177
	GOV-4	Statement on sustainability due diligence	Sustainability information - General introduction	Governance of sustainability - Statement on due diligence	201
	GOV-5	Risk management and internal controls over sustainability reporting	Sustainability information - General introduction	Sustainability governance - Risk management and internal controls for the disclosure of information about sustainability	206
	SBM-1	Market position, strategy, business model(s) and value chain	Sustainability information - General introduction	Sustainability strategy and business model	212
Strategy	SBM-2	Interests and views of stakeholders	Sustainability information - General introduction	Sustainability strategy and business model - Integration of the views of key stakeholders into the strategy	220
	SBM-3	Material impacts, risks and opportunities and their interaction with strategy and business model(s)	Sustainability information - General introduction	Sustainability strategy and business model - Material impacts, risks and opportunities	225



			Section	Subsection	Page
Impact, risk and opportunity management	IRO-1	Description of the processes to identify and assess material impacts, risks and opportunities	Sustainability information - General introduction	Materiality Analysis	230
	IRO-2	Disclosure requirements in ESRS covered by the undertaking's sustainability statement	Sustainability information - General introduction	Materiality Analysis	230
			Sustainability information - General introduction	Sustainability governance - Framework of Policies, principles and statements in the field of sustainability	194
			Sustainability information - Environment	Climate change	240
		DR-P Policies adopted to manage material sustainability matters	Sustainability information - Social	Own workforce	326
Minimum			Sustainability information - Social	Affected communities	375
disclosure requirements	MDR-P		Sustainability information - Social	Customers	392
			Sustainability information	Governance	443
			Sustainability information	Sustainable finance	503
			Sustainability information	Cybersecurity	546



		Section	Subsection	Page
		Sustainability information - Environment	Climate change	240
		Sustainability information - Social	Own workforce	326
		Sustainability information - Social	Affected communities	375
	MDR-A Actions and resources in relation to material sustainability matters	Sustainability information - Social	Customers	392
		Sustainability information	Governance	443
		Sustainability information	Sustainable finance	503
Minimum disclosure		Sustainability information	Cybersecurity	546
requirements	MDR-M Metrics in relation to material sustainability matters	Sustainability information - Environment	Climate change	240
		Sustainability information - Social	Own workforce	326
		Sustainability information - Social	Affected communities	375
		Sustainability information - Social	Customers	392
		Sustainability information	Governance	443
		Sustainability information	Sustainable finance	503
		Sustainability information	Cybersecurity	546



			Section	Subsection	Page
			Sustainability information - Environment	Climate change	240
			Sustainability information - Social	Own workforce	326
			Sustainability information - Social	Affected communities	375
Minimum disclosure requirements	MDR-T	Tracking effectiveness of policies and actions through targets	Sustainability information - Social	Customers	392
			Sustainability information	Governance	443
			Sustainability information	Sustainable finance	503
			Sustainability information	Cybersecurity	546
ESRS E1 - Clima	ite chang	e			
Governance	ESRS 2 GOV-3	Integration of sustainability-related performance in incentive schemes	Sustainability information - General introduction	Sustainability governance	177
Strategy	E1-1	Transition plan for climate change mitigation	Sustainability information - Environment - Climate change	Climate strategy	267
	ESRS 2 SBM-3	Material impacts, risks and opportunities, including how they inform its strategy and business model	Sustainability information - Environment - Climate change	Description of the processes to identify and assess material impacts, risks and opportunities related to climate change	241



			Section	Subsection	Page
	ESRS 2 IRO-1	Description of the processes to identify and assess material climate-related impacts, risks and opportunities	Sustainability information - Environment - Climate change	Description of the processes to identify and assess material impacts, risks and opportunities related to climate change	241
Impact, risk and	E1-2	Policies related to the mitigation of and adaptation to climate change	Sustainability information - Environment - Climate change	Risk management and monitoring - Policies and statements related to climate change	266
opportunity management	E1-3	E1-3 Actions and resources in relation to climate change policies	Sustainability information - Environment - Climate change	Climate change risk management	248
			Sustainability information - Environment - Climate change	Climate strategy	267



		Section	Subsection	Page
F1 4		Sustainability information - Environment - Climate change	Climate strategy - NZBA decarbonisation targets	270
E1-4	Targets related to climate change mitigation and adaptation	Sustainability information - Environment - Climate change	Climate strategy - Environmental Management Plan	296
E1-5	Energy consumption and mix	Sustainability information - Environment - Climate change	Climate strategy - Environmental Management Plan	296
F1 6	1-6 Gross Scopes 1, 2, 3 and Total GHG emissions	Sustainability information - Environment - Climate change	Climate strategy - Calculation of financed CO_2 emissions	288
EI-O		Sustainability information - Environment - Climate change	Climate strategy - Environmental Management Plan - Carbon footprint	296
E1-7	GHG removals and GHG mitigation projects financed through carbon credits	Sustainability information - Environment - Climate change	Climate strategy - Environmental Management Plan - Offsetting CO ₂ emissions	312
E1-8	Internal carbon pricing	Sustainability information - Environment - Climate change	Climate strategy - Promote the decarbonisation of the economy	269
E1-9	Anticipated financial effects from material physical and transition risks and potential climate- related opportunities	Sustainability information - Environment - Climate change	Climate change risk management - Scenario measurement and analysis framework	248
E5				
ESRS 2 IRO-1	Description of the processes to identify and assess material impacts, risks and opportunities	Sustainability information - General introduction	Materiality Analysis	230
	E1-6 E1-7 E1-8 E1-9 E5 ESRS 2	 E1-5 Energy consumption and mix E1-6 Gross Scopes 1, 2, 3 and Total GHG emissions E1-7 GHG removals and GHG mitigation projects financed through carbon credits E1-8 Internal carbon pricing E1-9 Anticipated financial effects from material physical and transition risks and potential climate-related opportunities E5RS 2 Description of the processor to identify and across material impacts risks and potential climate- 	E1-4 Targets related to climate change mitigation and adaptation Sustainability information - Environment - Climate change E1-5 Energy consumption and mix Sustainability information - Environment - Climate change E1-5 Energy consumption and mix Sustainability information - Environment - Climate change E1-6 Gross Scopes 1, 2, 3 and Total GHG emissions Sustainability information - Environment - Climate change E1-7 GHG removals and GHG mitigation projects financed through carbon credits Sustainability information - Environment - Climate change E1-8 Internal carbon pricing Sustainability information - Environment - Climate change E1-9 Anticipated financial effects from material physical and transition risks and potential climate- Climate change Sustainability information - Environment - Climate change E1-9 ESERS 2 Description of the processes to identify and assess material impacts, risks and opportunities Sustainability information - Environment - Climate change	E1-4 Targets related to climate change mitigation and adaptation Sustainability information - Environment - Climate strategy - NZBA decarbonisation targets E1-4 Targets related to climate change mitigation and adaptation Sustainability information - Environment - Climate strategy - Environmental Environment - Climate change Climate strategy - Environmental Environment - Climate strategy - Environmental Environment - Climate change E1-6 Gross Scopes 1, 2, 3 and Total GHG emissions Sustainability information - Environment - Climate change Climate strategy - Calculation of financed CO ₂ emissions E1-7 GHG removals and GHG mitigation projects financed through carbon credits Sustainability information - Environment - Climate change Climate strategy - Environmental Management Plan - Carbon footprint E1-8 Internal carbon pricing Climate strategy - Environmental Management Plan - Carbon footprint Climate strategy - Environmental Management Plan - Carbon footprint E1-8 Internal carbon pricing Sustainability information - Environment - Environment - Environment - Climate change Climate strategy - Promote the decarbonisation of financeal effects from material physical and transition risks and potential climate Sustainability information - Environment - Climate change Climate strategy - Promote the decarbonisation of the economy climate change E1-9 Anticipate



			Section	Subsection	Page
ESRS S1 - Own V	Vorkforc	e			
	ESRS 2	Interests and views of stakeholders	Sustainability information - General introduction	Sustainability strategy and business model - Integration of the views of key stakeholders into the strategy	220
Strategy	SBM-2		Sustainability information - Social - Own workforce	Dialogue with employees	371
	ESRS 2 SBM-3	Material impacts, risks and opportunities and their interaction with strategy and business model	Sustainability information - General introduction	Sustainability strategy and business model - Material impacts, risks and opportunities	225
	S1-1	Policies related to own workforce	Sustainability information - General introduction	Sustainability governance - Framework for Policies, principles and statements in the field of sustainability	194
Impact, risk and	S1-2	Processes for engaging with own workers and workers' representatives about impacts	Sustainability information - Social - Own workforce	Dialogue with employees	371
opportunity management	S1-3	Processes to remediate negative impacts and channels for own workers to raise concerns	Sustainability information - Social - Own workforce	Dialogue with employees	371
	S1-4	Taking action on material impacts on own workforce, and approaches to mitigating material risks and pursuing material opportunities related to own workforce, and effectiveness of those actions	Sustainability information - Social - Own workforce	Impact on employees	329



			Section	Subsection	Page
Metrics and targets	S1-5	Targets related to managing material negative impacts, advancing positive impacts, and managing material risks and opportunities	Sustainability information - Social - Own Workforce	Impact on employees	329
	S1-6	Characteristics of the undertaking's employees	Sustainability information - Social - Own Workforce	Characteristics of the workforce	327
	S1-7	Characteristics of non-employee workers in the undertaking's own workforce	Sustainability information - Social - Own Workforce	Characteristics of the workforce	327
	S1-8	Collective bargaining coverage and social dialogue	Sustainability information - Social - Own Workforce	Working environment and compensation - Adequate working environment - Collective bargaining and social dialogue	358
	S1-9	Diversity metrics	Sustainability information - Social - Own Workforce	Diversity and equal opportunity	332



			Section	Subsection	Page
	S1-10	Adequate wages	Sustainability information - Social - Own Workforce	Work environment and compensation - Appropriate and meritocratic remuneration	366
	S1-11	Social protection	Sustainability information - Social - Own Workforce	Working environment and compensation - Adequate working environment - Collective bargaining and social dialogue - Commitment to dignified working conditions	359
	S1-12	Persons with disabilities	Sustainability information - Social - Own Workforce	Diversity and equal opportunities - Functional diversity	342
Metrics and targets	S1-13	Training and skills development metrics	Sustainability information - Social - Own Workforce	Professional development of talent	347
	S1-14	Health and safety metrics	Sustainability information - Social - Own Workforce	Work environment and compensation - Promoting well- being in a healthy and sustainable environment	364
	S1-15	Work-life balance metrics	Sustainability information - Social - Own Workforce	Work environment and compensation - Suitable work environment - Work-life balance	361
	S1-16	Compensation metrics (pay gap and total compensation)	Sustainability information - Social - Own Workforce	Diversity and equal opportunity	332
			Sustainability information - Social - Own Workforce	Work environment and compensation - Appropriate and meritocratic remuneration	366
Metrics and targets	S1-17	Incidents, complaints and severe human rights impacts	Sustainability information - Social - Own Workforce	Working environment and compensation - Adequate working environment - Collective bargaining and social dialogue - Commitment to dignified working conditions	359
			Sustainability information - Social - Governance	Mechanisms for detecting and investigating illicit behaviours - Internal Information System (IIS)	464



		Section	Subsection	Page
ed comn	nunities			
ESRS 2 SBM-2	Interests and views of stakeholders	Sustainability information - General introduction	Sustainability strategy and business model - Integration of the views of key stakeholders into the strategy	220
ESRS 2 SBM-3	Material impacts, risks and opportunities and their interaction with strategy and business model	Sustainability information - General introduction	Material impacts, risks and opportunities, including how they inform its strategy and business model	329
C2 1	Policies related to affected communities	Sustainability information - Social - General introduction	Sustainability governance - Framework for Policies, principles and declarations in the field of sustainability	194
22-1		Sustainability information - Social - Affected communities	Policies related to affected communities	376
S3-2	Processes for engaging with affected communities about impacts	Sustainability information - Social - Affected communities	Communication channels to collaborate with the affected communities	377
S3-3	Processes to remediate negative impacts and channels for affected communities to raise concerns	Sustainability information - Social - Affected communities	Policies related to affected communities	376
S3-4	Taking action on material impacts on affected communities, and approaches to managing material risks and pursuing material opportunities related to affected communities, and effectiveness of those actions	Sustainability information - Social - Affected communities	Policies related to affected communities	376
S3-5	Targets related to managing material negative impacts, advancing positive impacts, and managing material risks and opportunities	Sustainability information - Social - Affected communities	Policies related to affected communities	376
mers an	d end-users			
ESRS 2 SBM-2	Interests and views of stakeholders	Sustainability information - General introduction	Sustainability strategy and business model - Integration of the views of key stakeholders into the strategy	220
ESRS 2 SBM-3	Material impacts, risks and opportunities and their interaction with strategy and business model	Sustainability information - General introduction	Material impacts, risks and opportunities, including how they inform its strategy and business model	329
	ESRS 2 SBM-2 ESRS 2 SBM-3 S3-1 S3-1 S3-2 S3-3 S3-4 S3-4 S3-5 S3-5 ESRS 2 SBM-2 ESRS 2 SBM-2	SBM-2 Interests and views of stakeholders ESRS 2 Material impacts, risks and opportunities and their interaction with strategy and business S3-1 Policies related to affected communities S3-2 Processes for engaging with affected communities about impacts S3-3 Processes to remediate negative impacts and channels for affected communities to raise concerns S3-4 Taking action on material impacts on affected communities, and approaches to managing material risks and pursuing material opportunities related to affected communities, and effectiveness of those actions S3-5 Targets related to managing material negative impacts, advancing positive impacts, and managing material risks and opportunities S3-5 Targets related to managing material negative impacts, advancing positive impacts, and managing material risks and opportunities S3-5 Targets related to managing material negative impacts, advancing positive impacts, and managing material risks and opportunities S3-6 Targets related to managing material negative impacts, advancing positive impacts, and managing material risks and opportunities S3-7 Interests and views of stakeholders S3-8 ESRS 2 Interests and views of stakeholders	ed communities ESRS 2 SBM-2 Interests and views of stakeholders Sustainability information - General introduction ESRS 2 SBM-3 Material impacts, risks and opportunities and their interaction with strategy and business Sustainability information - General introduction S3-1 Policies related to affected communities Sustainability information - Social - Affected communities S3-2 Processes for engaging with affected communities about impacts Sustainability information - Social - Affected communities S3-3 Processes for engaging with affected communities and channels for affected communities to raise concerns Sustainability information - Social - Affected communities S3-4 Taking action on material impacts on affected communities related to affected communities of those actions Sustainability information - Social - Affected communities S3-4 Taking action on material impacts on affected communities related to affected communities, and approaches to managing material risks and poportunities related to affected communities, and endertiveness of those actions Sustainability information - Social - Affected communities S3-5 Targets related to managing material negative impacts, advancing positive impacts, and managing material risks and opportunities Sustainability information - Social - Affected communities S3-5 Targets related to managing material negative impacts, advancing positive impacts, and managing material risks and opportunities	ed communities Sustainability information - General Introduction Methods into the strategy and business model - Integration of the views of key stakeholders into the strategy and business model - Integration of the views of key stakeholders into the strategy and business model - Integration of the views of key stakeholders into the strategy and business model - Integration of the views of key stakeholders into the strategy and business model - Integration of the views of key stakeholders into the strategy and business model - Integration of the views of key stakeholders into the strategy and business model - Integration of the views of key stakeholders into the strategy and business model - Integration of the views of key stakeholders into the strategy and business model - Integration of the views of key stakeholders into the strategy and business model - Integration of the views of key stakeholders into the strategy and business model - Integration of the views of key stakeholders into the strategy and business model - Integration of the views of key stakeholders into the strategy and business model - Integration of the views of key stakeholders into the strategy and business model - Integration of the views of key stakeholders into the strategy and business model - Integration of the views of key stakeholders into the strategy and business model - Integration of the views of key stakeholders into the strategy and business model - Integration of the views of key stakeholders into the strategy and business model - Integration of the views of stakeholders into the strategy and business is strategy and business into the strategy and business is strategy and business includes and proportunities related to affected communities or astrategy informati



			Section	Subsection	Page
	S4-1	Policies related to consumers and end-users	Sustainability information - General introduction	Sustainability governance - Framework for Policies, principles and declarations in the field of sustainability	194
	S4-2	Processes for engaging with consumers and end-users about impacts	Sustainability information - Social -	Customer service	403
	34-2	Processes for engaging with consumers and end-users about impacts	Customers	Customer experience	393
	S4-3	Processes to remediate negative impacts and channels for consumers and end-users to raise	Sustainability information - Social -	Customer service	403
Impact, risk and	54-5	concerns	Customers	Customer experience	393
opportunity management				Introduction	392
				Customer service	403
	S4-4 material risks and pursuing material opportunities related to consumers and end-users, and in	Sustainability	Customer experience	393	
S4-4		information - Social - Customers	Customer care	397	
		customers	Financial inclusion and promotion of employability	407	
				Privacy and personal data protection	435
Metrics and	S4-5	Targets related to managing material negative impacts, advancing positive impacts, and	Sustainability information - Social -	Customer experience	393
targets		mañaging material risks and opportunities	Customers	Customer service	403
ESRS G1 - Busin	ess cond	uct			
Governance	ESRS 2 GOV-1	The role of the administrative, supervisory and management bodies	Sustainability information - General introduction	Sustainability governance	177
			Sustainability information - General introduction	Materiality analysis	230
	ESRS 2 IRO-1	Description of the processes to identify and assess material impacts, risks and opportunities	Sustainability information - Governance	Description of the processes to identify and assess material impacts, risks and opportunities related to business conduct	444
Impact, risk and opportunity management	G1-1	Corporate culture and business conduct policies and corporate culture	Sustainability information - Governance	Corporate culture and corporate culture policies and business conduct	445
	G1-2	Management of relationships with suppliers	Sustainability information - Governance	Management of relationships with suppliers	486
	G1-3	Prevention and detection of corruption and bribery	Sustainability information - Governance	Prevention and detection of corruption and bribery	474



			Section	Subsection	Page
Metrics and targets	G1-4	Confirmed incidents of corruption or bribery	Sustainability information - Governance	Prevention and detection of corruption and bribery	474
	G1-5	Political influence and lobbying activities	Sustainability information - Governance	Political influence and lobbying activities	481
	G1-6	Payment practices	Sustainability information - Governance	Payment practices	494



Table of content associated with other regulations

Disclosure requirement and related data point ¹	Regulation reference on the disclosure of information relating to sustainability in the financial services sector	Pillar 3 reference	Benchmark Regulation reference	EU Climate Law reference	
ESRS 2 GOV-1 ESRS 2 GOV-1 Board's gender diversity paragraph 19 (d)	Indicator 13 of Table 1 of Annex 1		Commission Delegated Regulation (EU) 2020/1816 (5), Annex II		Corporate governance - Diversity of Board of Directors
ESRS 2 GOV-1 Percentage of board members who are independent paragraph 21 (e)			CDR (EU) 2020/1816, Annex II		Corporate governance - The Board of Directors
ESRS 2 GOV-4 Statement on due diligence paragraph 30	Indicator 10 Table 3 of Annex 1				Sustainability information - General introduction - Sustainability governance - Due diligence statement
ESRS 2 SBM-1 Involvement in activities related to fossil fuel activities paragraph 38 (d) i	Indicator 4 Table 1 of Annex 1	Article 449 bis of Regulation (EU) 575/2013; Commission Implementing Regulation (EU) 2022/2453 (6), Table 1: Qualitative information on Environmental risk and Table 2: Qualitative information on social risk	CDR (EU) 2020/1816, Annex II		_
ESRS 2 SBM-1 Involvement in activities related to chemical production paragraph 40 (d) ii	Indicator 9 Table 2 of Annex 1		CDR (EU) 2020/1816, Annex II		-
ESRS 2 SBM-1 Involvement in activities related to controversial weapons paragraph 40 (d) iii	Indicator 14 Table 1 of Annex 1		CDR (EU) 2020/1818 (7), Article 12 (1) CDR (EU) 2020/1816, Annex II		-
ESRS 2 SBM-1 Involvement in activities related to cultivation and production of tobacco paragraph 40 (d) iv			CDR (EU) 2020/1818, Article 12 (1) CDR (EU) 2020/1816, Annex II		_
ESRS E1-1 Transition plan to reach climate neutrality by 2050 paragraph 14				Regulation (EU) 2021/1119 Article 2 (1)	Sustainability information - Climate strategy



Disclosure requirement and related data point	Regulation reference on the disclosure of information relating to sustainability in the financial services sector	Pillar 3 reference	Benchmark Regulation reference	EU Climate Law reference	Section
ESRS E1-1 Undertakings excluded from Paris-aligned Benchmarks paragraph 16 (g)		Article 449(a) of Regulation (EU) No 575/2013; Commission Implementing Regulation (EU) 2022/2453 Template 1: Banking book - Climate Change transition risk: Credit quality of exposures by sector, emissions and residual maturity	and Article 12,		Sustainability information - Climate strategy
ESRS E1-4 GHG emission reduction targets paragraph 34	Indicator 4 Table 2 of Annex 1	Article 449(a) of Regulation (EU) No 575/2013; Commission Implementing Regulation (EU) 2022/2453 Template 3: Banking book - Climate Change transition risk: alignment metrics	Delegated regulation (EU) 2020/1818, Article 6		Sustainability information - Climate strategy
ESRS E1-5 Energy consumption from fossil sources disaggregated by sources (only high climate impact sectors) paragraph 38	Indicator 5 in Table 1 and Indicator 5 in Table 2 of Annex I				_
ESRS E1-5 Energy consumption and mix paragraph 37	Indicator 5 in Table 1 of Annex I				Sustainability information - Climate strategy - Environmental management plan
ESRS E1-5 Energy intensity associated with activities in high climate impact sectors paragraphs 40 to 43	Indicator 6 of Table 1 of Annex I				_
ESRS E1-6 Gross Scope 1, 2, 3 and Total GHG emissions paragraph 44	Indicators 1 and 2 of Table 1 of Annex I	Article 449 bis; Regulation (EU) No 575/2013; Commission Implementing Regulation (EU) 2022/2453 Template 1: Banking book - Climate Change transition risk: Credit quality of exposures by sector, emissions and residual maturity	Delegated Regulation (EU) 2020/1818, Article 5(1), 6 and 8(1)		Sustainability information - Climate strategy - Environmental management plan
ESRS E1-6 Gross GHG emissions intensity paragraphs 53 to 55	Indicator 3 of Table 1 of Annex I	Article 449a of Regulation (EU) No 575/2013; Commission Implementing Regulation (EU) 2022/2453 Template 3: Banking book - Climate Change transition risk: alignment metrics	CDR (EU) 2020/1818, Article 8 (1)		_



Disclosure requirement and related data point	Regulation reference on the disclosure of information relating to sustainability in the financial services sector	Pillar 3 reference	Benchmark Regulation reference	EU Climate Law reference	Section
ESRS E1-7 GHG removals and carbon credits paragraph 56				Regulation (EU) 2021/1119 Article 2 (1)	Sustainability information - Climate strategy - Environmental management plan
ESRS E1-9 Exposure of the benchmark portfolio to climate-related physical risks paragraph 66			CDR (EU) 2020/1818, Annex II CDR (EU) 2020/1816, Annex II		Sustainability information - Management of risks associated with climate change
ESRS E1-9 Disaggregation of monetary amounts by acute and chronic physical risk paragraph 66 (a) ESRS E1-9 Location of significant assets at material physical risk paragraph 66 (c).		Article 449a of Regulation (EU) No 575/2013; Commission Implementing Regulation (EU) 2022/2453, paragraphs 46 and 47; Template 5. Banking portfolio. Climate change physical risk: Exposures subject to physical risk.			Sustainability information - Management of risks associated with climate change
ESRS E1-9 Breakdown of the carrying value of its real estate assets by energy-efficiency classes paragraph 67 (c).		Article 449a of Regulation (EU) No 575/2013; Commission Implementing Regulation (EU) 2022/2453, paragraph 34; Workforce 2: Banking book - Climate change transition risk: Real estate backed loans - Energy efficiency of collateral			Sustainability information - Management of risks associated with climate change
ESRS E1-9 Degree of exposure of the portfolio to climat-related opportunities paragraph 69			CDR (EU) 2020/1818, Annex II		Sustainability information - Management of risks associated with climate change
ESRS E2-4 Amount of each pollutant listed in Annex II of the EPRTR Regulation (European Pollutant Release and Transfer Register) emitted to air, water and soil, paragraph 28	Indicator No. 8 in Table 1 of Annex I, indicator No. 2 in Table 2 of Annex I, indicator No. 1 in Table 2 of Annex I, indicator No. 3 in Table 2 of Annex I				No material
ESRS E3-1 Water and marine resources paragraph 9	Indicator No 7 in Table 2 of Annex I				No material
ESRS E3-1 Dedicated policy paragraph 13	Indicator No 8 in Table 2 of Annex I				No material
ESRS E3-1 Sustainable oceans and seas paragraph 14	Indicator No 12 in Table 2 of Annex I				No material
ESRS E3-4 Total water recycled and reused paragraph 28 (c)	Indicator No 6.2 in Table 2 of Annex I				No material



Disclosure requirement and related data point ¹	Regulation reference on the disclosure of information relating to sustainability in the financial services sector	Pillar 3 reference	Benchmark Regulation reference	EU Climate Law reference	Section
ESRS E3-4 Total water consumption in m3 per net revenue on own operations paragraph 29	Indicator No 6.1 in Table 2 of Annex I				No material
ESRS 2- IRO 1 - E4 paragraph 16 (a) i	Indicator No 7 in Table 1 of Annex I				Sustainability information - Sustainability governance - Framework of policies, principles and declarations in the field of sustainability
ESRS 2- IRO 1 - E4 paragraph 16 (b)	Indicator No. 10 of Table 2 of Annex I				Sustainability information - Sustainability governance - Framework of policies, principles and declarations in the field of sustainability
ESRS 2- IRO 1 - E4 paragraph 16 (c)	Indicator No 14 in Table 2 of Annex I				Sustainability information - Sustainability governance - Framework of policies, principles and declarations in the field of sustainability
ESRS E4-2 Sustainable land/agriculture practices or policies paragraph 24 (b)	Indicator No 11 in Table 2 of Annex I				No material
ESRS E4-2 Sustainable oceans/seas practices or policies paragraph 24 (c)	Indicator No 12 in Table 2 of Annex I				No material
ESRS E4-2 Policies to address deforestation paragraph 24 (d)	Indicator No 15 in Table 2 of Annex I				No material
ESRS E5-5 Non-recycled waste paragraph 37 (d)	Indicator No 13 in Table 2 of Annex I				No material
ESRS E5-5 Hazardous waste and radioactive waste paragraph 39	Indicator No 9 in Table 1 of Annex I				No material
ESRS 2- SBM3 - S1 Risk of incidents of forced labour paragraph 14 (f)	Indicator No 13 in Table 3 of Annex I				_
ESRS 2- SBM3 - S1 Risk of incidents of child labour paragraph 14 (g)	Indicator No 12 in Table 3 of Annex I				_



Disclosure requirement and related data point ¹	Regulation reference on the disclosure of information relating to sustainability in the financial services sector	Pillar 3 reference	Benchmark Regulation reference	EU Climate Law reference	Section
ESRS S1-1 Human rights policy commitments paragraph 20	Indicator No 9 in Table 3 and indicator No 11 in Table 1 of Annex I				Sustainability information - Sustainability governance - Framework of policies, principles and declarations in the field of sustainability
ESRS S1-1 Due diligence policies on issues addressed by the fundamental International Labor Organisation Conventions 1 to 8, paragraph 21			CDR (EU) 2020/1816, Annex II		Sustainability information - Sustainability governance - Framework of policies, principles and declarations in the field of sustainability Sustainability information - General introduction - Sustainability governance - Due diligence statement
ESRS S1-1 processes and measures for preventing trafficking in human beings paragraph 22	Indicator No 11 in Table 3 of Annex I				_
ESRS S1-1 workplace accident prevention policy or management system paragraph 23	Indicator No 1 in Table 3 of Annex l				Sustainability information - Work environment and compensation - Promoting well-being in a healthy and sustainable environment
ESRS S1-3 grievance/complaints handling mechanisms paragraph 32 (c)	Indicator No 5 in Table 3 of Annex l				Sustainability information - Mechanisms for detecting and investigating illicit behaviours - Internal Information System (IIS)



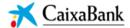
Disclosure requirement and related data point ¹	Regulation reference on the disclosure of information relating to sustainability in the financial services sector	Pillar 3 reference	Benchmark Regulation reference	EU Climate Law reference	Section
ESRS S1-14 Number of fatalities and number and rate of work-related accidents paragraph 88 (b) and (c)	Indicator No 2 in Table 3 of Annex I		CDR (EU) 2020/1816, Annex II		Sustainability information - Work environment and compensation - Promoting well-being in a healthy and sustainable environment
ESRS S1-14 Number of days lost to injuries, accidents, fatalities or illness paragraph 88 (e)	Indicator No 3 in Table 3 of Annex I				Sustainability information - Work environment and compensation - Promoting well-being in a healthy and sustainable environment
ESRS S1-16 Unadjusted gender pay gap paragraph 97 (a)	Indicator No 12 in Table 1 of Annex I		CDR (EU) 2020/1816, Annex II		Sustainability information - Diversity and equal opportunities - Gender pay gap
ESRS S1-16 Excessive CEO pay ratio paragraph 97 (b)	Indicator No 8 in Table 3 of Annex I				_
ESRS S1-17 Incidents of discrimination paragraph 103 (a)	Indicator No 7 in Table 3 of Annex I				_
ESRS S1-17 Non-compliance with UNGPs on Business and Human Rights and OECD paragraph 104 (a)	Indicator No 10 of Table 1 and indicator No 14 of Table 3 of Annex I		Commission Delegated Regulation (EU) 2020/1816, Annex II Commission Delegated Regulation (EU) 2020/1818, Article 12 (1)		_
ESRS 2- SBM3 – S2 Significant risk of child labour or forced labour in the value chain paragraph 11 (b)	Indicators No 12 and 13 of Table 3 of Annex I				Sustainability information - Own workforce
ESRS S2-1 Human rights policy commitments paragraph 17	Indicator No 9 in Table 3 and indicator No 11 in Table 1 of Annex I				Sustainability information - Sustainability governance - Framework of policies, principles and declarations in the field of sustainability



Disclosure requirement and related data point ¹	Regulation reference on the disclosure of information relating to sustainability in the financial services sector	Pillar 3 reference	Benchmark Regulation reference	EU Climate Law reference	Section
ESRS S2- Policies related to value chain workers - Section 1	Indicators No 11 and 4 of Table 3 of Annex l				Sustainability information - Sustainability governance - Framework of policies, principles and declarations in the field of sustainability
ESRS S1-1. Non-compliance with UNGPs on Business and Human Rights and OECD guidelines paragraph 19	Indicator No 10 in Table 1 of Annex I		Commission Delegated Regulation (EU) 2020/1816, Annex II Commission Delegated Regulation (EU) 2020/1818, Article 12 (1)		_
ESRS S2-1 Due diligence policies on issues addressed by the fundamental International Labor Organisation Conventions 1 to 8, paragraph 19			CDR (EU) 2020/1816, Annex II		Sustainability information - Sustainability governance - Framework of policies, principles and declarations in the field of sustainability
ESRS S2-4 Human rights issues and incidents connected to its upstream and downstream value chain paragraph 36	Indicator No 14 in Table 3 of Annex I				_
ESRS S3-1 Human rights policy commitments paragraph 16	Indicator No 9 in Table 3 and indicator No 11 in Table 1 of Annex I				Sustainability information - Sustainability governance - Framework of policies, principles and declarations in the field of sustainability
ESRS S3-1 Non-compliance with UNGPs on Business and Human Rights, ILO principles or and OECD guidelines paragraph 17	Indicator No 10 in Table 1 of Annex l		Commission Delegated Regulation (EU) 2020/1816, Annex II Commission Delegated Regulation (EU) 2020/1818, Article 12 (1)		_
ESRS S3-4 Human rights issues and incidents paragraph 3	Indicator No 14 in Table 3 of Annex I				Sustainability information - Mechanisms for detecting and investigating unlawful behaviour - Internal Information System (IIS)

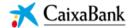


Disclosure requirement and related data point	Regulation reference on the disclosure of information relating to sustainability in the financial services sector	Pillar 3 reference	Benchmark Regulation reference	EU Climate Law reference	Section
ESRS S4-1 Policies related to consumers and end users paragraph 16	Indicator No 9 in Table 3 and indicator No 11 in Table 1 of Annex I				Sustainability information - Sustainability governance - Framework of policies, principles and declarations in the field of sustainability
ESRS S4-1 Non-compliance with UNGPs on Business and Human Rights and OECD guidelines paragraph 17	Indicator No 10 in Table 1 of Annex I		Commission Delegated Regulation (EU) 2020/1816, Annex II Commission Delegated Regulation (EU) 2020/1818, Article 12 (1)		_
ESRS S4-4 Human rights issues and incidents paragraph 35	Indicator No 14 in Table 3 of Annex I				Sustainability information - Mechanisms for detecting and investigating unlawful behaviours
ESRS G1-1 United Nations Convention against Corruption paragraph 10 (b)	Indicator No 15 in Table 3 of Annex I				Sustainability information - Prevention and detection of corruption and bribery
ESRS G1-1 Protection of whistle-blowers paragraph 10 (d)	Indicator No 6 of Table 3 of Annex I				Sustainability information - Mechanisms for detecting and investigating unlawful behaviours - Protection of whistle- blowers



Disclosure requirement and related data point ¹	Regulation reference on the disclosure of information relating to sustainability in the financial services sector	Pillar 3 reference	Benchmark Regulation reference	EU Climate Law reference	Section
ESRS G1-4 Fines for violation of anti- corruption and anti-bribery laws paragraph 24 (a)	Indicator No 17 in Table 3 of Annex I		CDR (EU) 2020/1816, Annex II		Sustainability information - Prevention and detection of corruption and bribery
ESRS G1-4 Standards of ant-corruption and anti-bribery paragraph 24 (b)	Indicator No 16 in Table 3 of Annex I				Sustainability information - Sustainability governance - Framework of policies, principles and declarations in the field of sustainability

¹ As indicated in ESRS-2 — Appendix B, 'The table below shows the data points addressed in ESRS 2 and related thematic ESRSs stemming from other EU laws.' CaixaBank notes, however, that including this table in the CSRD requirements does not necessarily mean that a full response to the referenced legislation is provided. CaixaBank explicitly responds to the requests made by the transversal and thematic ESRS.



Taxonomy Regulation (EU) 2020/852 and Delegated Acts

The following table breaks down the templates that comply with Taxonomy Regulation (EU) 2020/852 and delegated acts for the 2024 financial year of the CaixaBank Group (excluding the Insurance Group), as well as the specific templates of the Insurance Group and pension plans and EPSV of VidaCaixa.

The regulatory framework, the methodology used and the main conclusions are described in the *section "Green taxonomy"*.

0. SUMMARY OF THE KEY INDICATORS OF RESULTS THAT CREDIT INSTITUTIONS MUST DISCLOSE IN ACCORDANCE WITH ARTICLE 8 OF THE TAXONOMY REGULATION (BASELINE YEAR T: 2024)

		Total environmentally sustainable assets (in millions of euros)	Key performance indicator (****)	Key performance indicator (*****)	% coverage (over total assets) (***)	% of assets excluded from the GAR's numerator (article 7, sections 2 and 3, and Annex V, section 1.1.2)	% of assets excluded from the GAR's denominator (article 7, section 1, and Annex V, section 1.2.4)
Key performance indicator	Green asset ratio (GAR) in terms of stock	12,617	3.05%	3.93%	73.85%	32.77%	26.15%

		Total environmentally sustainable activities (in millions of euros)	Key performance indicator (****)	Key performance indicator (*****)	% coverage (over total assets) (***)	% of assets excluded from the GAR's numerator (article 7, sections 2 and 3, and Annex V, section 1.1.2)	% of assets excluded from the GAR's denominator (article 7, section 1, and Annex V, section 1.2.4)
Key indicators of additional results	GAR (flow)	3,887	3.58%	4.87%	61.76%	32.46%	38.24%
	Financial guarantees	852	8.67%	15.16%			
	Assets managed	1,183	1.09%	1.77%			

(*) For credit institutions that do not meet the conditions of Article 94, section 1 of the CRR or the terms established in Article 325 bis, section 1 of the CRR.

(**) Income from fees and commissions of services other than granting loans and assets managed.

Institutions will disclose forward-looking information in relation to this key performance indicator, including information in terms of objectives, together with relevant explanations on the methodology applied.

(***) % of assets covered by the key performance indicator versus the total assets of banks.

(****) based on the key performance indicator of counterparty turnover.

(*****) based on the key performance indicator for the counterparty's CapEx, except in loan activities, in which the key performance indicator for turnover is used for general loans.

Note 1: In all the templates: black coloured cells should not be filled in.

Note 2: The key performance indicators for fees and commissions (sheet 6) and the trading book (sheet 7) will only be applicable as of 2026. SMEs will only be included in these key performance indicators if the impact assessment is positive.



0. SUMMARY OF THE KEY INDICATORS OF RESULTS THAT CREDIT INSTITUTIONS MUST DISCLOSE IN ACCORDANCE WITH ARTICLE 8 OF THE TAXONOMY REGULATION (BASELINE YEAR T-1: 2023)

		Total environmentally sustainable assets	Key performance indicator (****)	Key performance indicator (*****)	% coverage (over total assets) (***)	% of assets excluded from the GAR's numerator (article 7, sections 2 and 3, and Annex V, section 1.1.2)	% of assets excluded from the GAR's denominator (article 7, section 1, and Annex V, section 1.2.4)
Key performance indicator	Green asset ratio (GAR) in terms of stock	4,241	1.05%	2.30%	75%	36%	25%
		Total environmentally sustainable assets	Key performance indicator (****)	Key performance indicator (*****)	% coverage (over total assets) (***)	% of assets excluded from the GAR's numerator (article 7, sections 2 and 3, and Annex V, section 1.1.2)	% of assets excluded from the GAR's denominator (article 7, section 1, and Annex V, section 1.2.4)
Key indicators of additional results	GAR (flow)	1,293	1.74%	4.26%	63%	35%	37%
	Financial guarantees	1,423	25.16%	41.80%			
	Assets managed	36	0.04%	0.04%			

(*) For credit institutions that do not meet the conditions of Article 94, section 1 of the CRR or the terms established in Article 325 bis, section 1 of the CRR.

(**) Income from fees and commissions of services other than granting loans and assets managed.

Institutions will disclose forward-looking information in relation to this key performance indicator, including information in terms of objectives, together with relevant explanations on the methodology applied.

(***) % of assets covered by the key performance indicator versus the total assets of banks.

(****) based on the key performance indicator of counterparty turnover.

(*****) based on the key performance indicator for the counterparty's CapEx, except in loan activities, in which the key performance indicator for turnover is used for general loans.

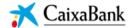
Note 1: In all the templates: black coloured cells should not be filled in.

Note 2: The key performance indicators for fees and commissions (sheet 6) and the trading book (sheet 7) will only be applicable as of 2026. SMEs will only be included in these key performance indicators if the impact assessment is positive




1. ASSETS FOR CALCULATING THE GAR (TURNOVER)

	Reference date of T disclosure								
		Climate change mi	itigation (CCM)						
		Of which: sectors relevant to the taxonomy (taxonomy-eligible)							
Million of euros	Carrying amount		Of which: environm	entally sustainable (ir	line with the taxono	my)			
	[gross] total			Of which: statement on the use of funds	Of which: transition	Of which: facilitators			
GAR - Assets included in the numerator and denominator									
Loans and advances, debt securities and equity instruments not held to negotiate eligibles in the calculation of the GAR	227,064	173,720	12,537	250	427	2,391			
Financial companies	18,902	8,200	870	0	11	702			
Credit institutions	7,502	1,214	137	0	6	71			
Loans and advances	5,736	1,079	128	0	3	69			
Debt securities, including statement on the use of funds	1,737	134	8	0	2	1			
Equity instruments	29	1	0		0	0			
Other financial undertakings	11,400	6,985	733	0	5	631			
Of which investment firms	2	0	0	0	0	0			
Loans and advances	2	0	0	0	0	0			
Debt securities, including statement on the use of funds	0	0	0	0	0	0			
Equity instruments	0	0	0		0	0			
Of which management companies	72	1	0	0	0	0			
Loans and advances	70	1	0	0	0	0			
Debt securities, including statement on the use of funds	0	0	0	0	0	0			
Equity instruments	3	0	0		0	0			
Of which insurance companies	3,809	1,507	36	0	3	18			
Loans and advances	212	3	0	0	0	0			
Debt securities, including statement on the use of funds	0	0	0	0	0	0			
Equity instruments	3,597	1,504	36		3	18			
Non-financial undertakings	55,891	17,386	4,191	250	416	1,689			
Loans and advances	53,799	16,818	3,826	0	411	1,667			
Debt securities, including statement on the use of funds	1,796	455	362	250	5	21			
Equity instruments	296	113	3		0	1			
Households	149,008	147,909	7,471	0	0	0			
Of which: loans secured by residential immovable property	137,043	137,043	7,471	0	0	0			
Of which: loans for renovating buildings	6,442	6,442	0	0	0	0			
Of which: car loans	5,523	4,424	0	0	0	0			



Climate change mitigation (CCM) Of which: sectors relevant to the taxonomy (taxonomy-eligible) Million of euros Carrying amount [gross] total Of which: environmentally sustainable (in line with the taxonomy) Of which: statement on the Of which: use of funds Of which: transition facilitators Local government financing 3.263 226 6 0 0 0 70 Housing financing 70 6 0 0 0 Other local government financing 3,193 156 0 0 0 0 Collateral obtained by taking possession: residential and commercial immovable 3,374 2,755 12 0 0 0 property Assets excluded from the numerator to calculate GAR (included in the denominator) 183,876 0 0 0 0 0 Non-financial and financial companies: 104,092 Non-financial companies (non-SMEs) and SMEs not subject to NFRD disclosure 81,421 obligations 79.155 Loans and advances Of which: loans secured by commercial immovable property 17,181 Of which: loans for renovating buildings 0 Debt securities 1.830 Equity instruments 436 Counterparties in non-EU countries not subject to NFRD disclosure obligations 22,671 20.265 Loans and advances Debt securities 1,862 544 Equity instruments Derivatives 358 **On demand interbank loans** 705 Cash and cash related assets 2,402 76.319 Other assets (goodwill, commodities, etc.) Total assets of the GAR 414,314 427 146,741 Assets not included in the calculation of the GAR 88,169 **Central governments and supranational issuers Exposures to central banks** 45,955 **Trading book** 12,618 427 2.391 Off-balance-sheet exposures - Companies subject to NFRD disclosure obligations **Financial guarantees** 9,825 1,849 848 0 61 484 74 3.727 0 Assets managed 108,307 1.164 464 Of which: debt securities 66,406 2,860 817 0 67 231 Of which: equity instruments 26,997 865 347 0 7 233

Reference date of T disclosure



Reference date of T disclosure

Climate change adaptation (CCA)

Of which: sectors relevant to the taxonomy (taxonomy-eligible)

Million of euros

Of which: environmentally sustainable (in line with the taxonomy)

		Of which: sta funds	atement on the use of Of which: facilitators
GAR - Assets included in the numerator and denominator			
Loans and advances, debt securities and equity instruments not held to negotiate eligibles in the calculation of the GAR	200	68	0
Financial companies	7	4	0
Credit institutions	1	0	0
Loans and advances	1	0	0
Debt securities, including statement on the use of funds	0	0	0
Equity instruments	0	0	
Other financial undertakings	6	4	0
Of which investment firms	0	0	0
Loans and advances	0	0	0
Debt securities, including statement on the use of funds	0	0	0
Equity instruments	0	0	
Of which management companies	0	0	0
Loans and advances	0	0	0
Debt securities, including statement on the use of funds	0	0	0
Equity instruments	0	0	
Of which insurance companies	4	2	0
Loans and advances	1	0	0
Debt securities, including statement on the use of funds	0	0	0
Equity instruments	3	2	
Non-financial undertakings	193	64	0
Loans and advances	120	8	0
Debt securities, including statement on the use of funds	71	56	0
Equity instruments	1	0	
Households	0	0	0
Of which: loans secured by residential immovable property	0	0	0
Of which: loans for renovating buildings	0	0	0
Of which: car loans			
Local government financing	0	0	0
Housing financing	0	0	0
Other local government financing	0	0	0
Collateral obtained by taking possession: residential and commercial immovable property	0	0	0



	Reference date of T disclosu	re					
	Climate change adaptation (CCA)						
Million of euros	Of which: sectors relevant to the taxonomy (taxonomy-eligible)						
Willion of Euros	Of which	: environmentally sustainal	ble (in line with the taxonomy)				
		Of which: state funds	ement on the use of Of which: facilitators				
Assets excluded from the numerator to calculate GAR (included in the denominator)	0	0	0	0			
Non-financial and financial companies:							
Non-financial companies (non-SMEs) and SMEs not subject to NFRD disclosure obligations							
Loans and advances							
Of which: loans secured by commercial immovable property							
Of which: loans for renovating buildings							
Debt securities							
Equity instruments							
Counterparties in non-EU countries not subject to NFRD disclosure obligations							
Loans and advances							
Debt securities							
Equity instruments							
Derivatives							
On demand interbank loans							
Cash and cash related assets							
Other assets (goodwill, commodities, etc.)							
Total assets of the GAR	200	68	0	5			
Assets not included in the calculation of the GAR							
Central governments and supranational issuers							
Exposures to central banks							
Trading book							
Total assets	200	68	0	5			
Off-balance-sheet exposures - Companies subject to NFRD disclosure obligations							
Financial guarantees	21	3	0	0			
Assets managed	100	19	0	10			
Of which: debt securities	74	14	0	5			
Of which: equity instruments	26	6	0	5			



	Reference date of T disclosure					
Million of euros	Water and marine resources (WTR)	Circular economy (CE)	Pollution (PPC)	Biodiversity and ecosystems (BIO)		
	Of which: sectors rele	vant to the taxonomy (ta	xonomy-eligible)			
GAR - Assets included in the numerator and denominator						
Loans and advances, debt securities and equity instruments not held to negotiate eligibles in the calculation o the GAR	f 12	2 299	17	3 120		
Financial companies	() 130		0 0		
Credit institutions	() 1		0 0		
Loans and advances	() 1		0 0		
Debt securities, including statement on the use of funds	() 0		0 0		
Equity instruments	() 0		0 0		
Other financial undertakings	() 129		0 0		
Of which investment firms	() 0		0 0		
Loans and advances	() 0		0 0		
Debt securities, including statement on the use of funds	() 0		0 0		
Equity instruments	() 0		0 0		
Of which management companies	() 0		0 0		
Loans and advances	() 0		0 0		
Debt securities, including statement on the use of funds	() 0		0 0		
Equity instruments	() 0		0 0		
Of which insurance companies	() 0		0 0		
Loans and advances	() 0		0 0		
Debt securities, including statement on the use of funds	() 0		0 0		
Equity instruments	() 0		0 0		
Non-financial undertakings	12	2 168	17	3 120		
Loans and advances	11	164	17	2 115		
Debt securities, including statement on the use of funds	() 5		1 5		
Equity instruments	() 0		0 0		
Households		0				
Of which: loans secured by residential immovable property		0				
Of which: loans for renovating buildings		0				
Of which: car loans						
Local government financing	() 0		0 0		
Housing financing	() 0		0 0		
Other local government financing	() 0		0 0		
Collateral obtained by taking possession: residential and commercial immovable property	() 0		0 0		



	Reference date of T d	isclosure			
Million of euros	Water and marine resources (WTR)	Circular economy (CE) Pollution		iversity and ystems (BIO)
	Of which: sectors rele	evant to the taxonom	y (taxonomy-e	ligible)	
Assets excluded from the numerator to calculate GAR (included in the denominator)		0	0	0	0
Non-financial and financial companies:					
Non-financial companies (non-SMEs) and SMEs not subject to NFRD disclosure obligations					
Loans and advances					
Of which: loans secured by commercial immovable property					
Of which: loans for renovating buildings					
Debt securities					
Equity instruments					
Counterparties in non-EU countries not subject to NFRD disclosure obligations					
Loans and advances					
Debt securities					
Equity instruments					
Derivatives					
On demand interbank loans					
Cash and cash related assets					
Other assets (goodwill, commodities, etc.)					
Total assets of the GAR	1.	2	299	173	120
Assets not included in the calculation of the GAR					
Central governments and supranational issuers					
Exposures to central banks					
Trading book					
Total assets	1.	2	299	173	120
Off-balance-sheet exposures - Companies subject to NFRD disclosure obligations					
Financial guarantees		2	30	4	9
Assets managed	2	4	144	211	13
Of which: debt securities	2	0	56	116	1
Of which: equity instruments		4	88	96	13



	Reference dat	e of T disclosu	ıre				
	TOTAL						
Million of euros	Of which: sectors relevant to the taxonomy (taxonomy-eligible) (CCM + CCA + WTR + CE + PPC + BIO)						
		Of which: env (CCM + CCA)	vironmentally sustainable (in l	ine with the tax	e taxonomy) TOTAL		
			Of which: statement on the use of funds	Of which: transition	Of which: facilitators		
GAR - Assets included in the numerator and denominator							
Loans and advances, debt securities and equity instruments not held to negotiate eligibles in the calculation of the GAR	174,523	12,605	25	0 42	2,396		
Financial companies	8,337	874		0 1	1 702		
Credit institutions	1,217	137		0	6 71		
Loans and advances	1,082	129		0	3 69		
Debt securities, including statement on the use of funds	134	8		0	2 1		
Equity instruments	1	0			0 0		
Other financial undertakings	7,120	736		0	5 631		
Of which investment firms	0	0		0	0 0		
Loans and advances	0	0		0	0 0		
Debt securities, including statement on the use of funds	0	0		0	0 0		
Equity instruments	0	0			0 0		
Of which management companies	1	0		0	0 0		
Loans and advances	1	0		0	0 0		
Debt securities, including statement on the use of funds	0	0		0	0 0		
Equity instruments	0	0			0 0		
Of which insurance companies	1,511	38		0	3 18		
Loans and advances	4	0		0	0 0		
Debt securities, including statement on the use of funds	0	0		0	0 0		
Equity instruments	1,507	38			3 18		
Non-financial undertakings	18,051	4,255	25	0 41	6 1,694		
Loans and advances	17,400	3,834		0 41	1 1,672		
Debt securities, including statement on the use of funds	537	418	25	0	5 21		
Equity instruments	114	3			0 1		
Households	147,909	7,471		0	0 0		
Of which: loans secured by residential immovable property	137,043	7,471		0	0 0		
Of which: loans for renovating buildings	6,442	0		0	0 0		
Of which: car loans	4,424	0		0	0 0		
Local government financing	226	6		0	0 0		
Housing financing	70	6		0	0 0		
Other local government financing	156	0		0	0 0		
Collateral obtained by taking possession: residential and commercial immovable property	2,755	12		0	0 0		



	Reference date	of T disclosure						
	TOTAL							
Million of euros	Of which: secto PPC + BIO)	Of which: sectors relevant to the taxonomy (taxonomy-eligible) (CCM + CCA + WTR + CE + PPC + BIO)						
		Of which: environmenta CCM + CCA)	lly sustainable (in line with t	he taxonomy	/) TOTAL			
	_	Of which: use of fun	statement on the Of whi ds transit		which: ilitators			
Assets excluded from the numerator to calculate GAR (included in the denominator)	0	0	0	0	0			
Non-financial and financial companies:								
Non-financial companies (non-SMEs) and SMEs not subject to NFRD disclosure obligations								
Loans and advances								
Of which: loans secured by commercial immovable property								
Of which: loans for renovating buildings								
Debt securities								
Equity instruments								
Counterparties in non-EU countries not subject to NFRD disclosure obligations								
Loans and advances								
Debt securities								
Equity instruments								
Derivatives								
On demand interbank loans								
Cash and cash related assets								
Other assets (goodwill, commodities, etc.)								
Total assets of the GAR	177,278	12,617	250	427	2,396			
Assets not included in the calculation of the GAR								
Central governments and supranational issuers								
Exposures to central banks								
Trading book								
Total assets	177,278	12,617	250	427	2,396			
Off-balance-sheet exposures - Companies subject to NFRD disclosure obligations								
Financial guarantees	1,916	852	0	61	484			
Assets managed	4,219	1,183	0	74	474			
Of which: debt securities	3,127	830	0	67	236			
Of which: equity instruments	1,092	352	0	7	238			



	Reference date of T-1 disclosure							
		Climate change mitigation (CCM) Of which: sectors relevant to the taxonomy (taxonomy-eligible)						
	Caralia							
Million of euros	Carrying amount [gross]		Of which: environn	nentally sustainable (i	n line with the taxond	imy)		
	total			Of which: statement on the use of funds	Of which: transition	Of which: facilitators		
GAR - Assets included in the numerator and denominator								
Loans and advances, debt securities and equity instruments not held to negotiate eligibles in the calculation of the GAR	205,165	166,307	4,014	0	313	1,994		
Financial companies	9,353	4,647	295	0	6	258		
Credit institutions	3,824	381	2	0	0	2		
Loans and advances	2,512	236	2	0	0	2		
Debt securities, including statement on the use of funds	1,110	71	0	0	0	0		
Equity instruments	202	75	0		0	0		
Other financial undertakings	5,529	4,266	293	0	6	257		
Of which investment firms	8	0	0	0	0	0		
Loans and advances	8	0	0	0	0	0		
Debt securities, including statement on the use of funds	0	0	0	0	0	0		
Equity instruments	0	0	0		0	0		
Of which management companies	114	0	0	0	0	0		
Loans and advances	72	0	0	0	0	0		
Debt securities, including statement on the use of funds	0	0	0	0	0	0		
Equity instruments	42	0	0		0	0		
Of which insurance companies	515	12	0	0	0	0		
Loans and advances	455	2	0	0	0	0		
Debt securities, including statement on the use of funds	0	0	0	0	0	0		
Equity instruments	60	11	0		0	0		
Non-financial undertakings	41,941	12,793	3,434	0	307	1,736		
Loans and advances	40,356	12,445	3,241	0	301	1,708		
Debt securities, including statement on the use of funds	1,584	347	193	0	7	27		
Equity instruments	1	1	0		0	0		
Households	150,513	148,384	0	0	0	0		
Of which: loans secured by residential immovable property	138,530	138,530	0	0	0	0		
Of which: loans for renovating buildings	6,976	6,976	0	0	0	0		
Of which: car loans	5,007	2,878	0	0	0	0		
Local government financing	3,358	484	285	0	0	0		
Housing financing	60	59	0	0	0	0		
Other local government financing	3,298	425	285	0	0	0		
Collateral obtained by taking possession: residential and commercial immovable	3,738	2,930	0	0	0	0		




Reference date of T-1 disclosure Climate change mitigation (CCM) Of which: sectors relevant to the taxonomy (taxonomy-eligible) Carrying amount [gross] total Million of euros Of which: environmentally sustainable (in line with the taxonomy) Of which: statement on the Of which: use of funds Of which: transition facilitators Assets excluded from the numerator to calculate GAR (included in the denominator) 195,919 0 0 0 0 0 Non-financial and financial companies: 113,153 Non-financial companies (non-SMEs) and SMEs not subject to NFRD disclosure 91,670 obligations Loans and advances 89,011 Of which: loans secured by commercial immovable property 17,882 Of which: loans for renovating buildings 0 1,831 Debt securities Equity instruments 828 Counterparties in non-EU countries not subject to NFRD disclosure obligations 21,484 19,534 Loans and advances Debt securities 1,593 Equity instruments 357 Derivatives 526 On demand interbank loans 937 Cash and cash related assets 2,418 Other assets (goodwill, commodities, etc.) 78,884 404,821 4.014 Assets not included in the calculation of the GAR 137,720 90,268 Central governments and supranational issuers **Exposures to central banks** 33,704 **Trading book** 13,748 1,994 4,014 Off-balance-sheet exposures - Companies subject to NFRD disclosure obligations **Financial guarantees** 5,657 2,249 1,381 0 44 763 94,159 120 0 7 17 Assets managed 36 25 Of which: debt securities 49,080 100 0 0 14 11 0 Of which: equity instruments 14,058 20 6 3



	Reference date of T	-1 disclosure					
	Climate change ada	ptation (CCA)					
Million of euros	Of which: sectors relevant to the taxonomy (taxonomy-eligible)						
	Of which: environmentally sustainable (in line with the taxonomy)						
		Of which of funds	h: statement on the use	Of which: facilitators			
GAR - Assets included in the numerator and denominator							
Loans and advances, debt securities and equity instruments not held to negotiate eligibles in the calculation of the GAR	364	227	0	11			
Financial companies	2	0	0	0			
Credit institutions	0	0	0	0			
Loans and advances	0	0	0	0			
Debt securities, including statement on the use of funds	0	0	0	0			
Equity instruments	0	0		0			
Other financial undertakings	2	0	0	0			
Of which investment firms	0	0	0	0			
Loans and advances	0	0	0	0			
Debt securities, including statement on the use of funds	0	0	0	0			
Equity instruments	0	0		0			
Of which management companies	0	0	0	0			
Loans and advances	0	0	0	0			
Debt securities, including statement on the use of funds	0	0	0	0			
Equity instruments	0	0		0			
Of which insurance companies	0	0	0	0			
Loans and advances	0	0	0	0			
Debt securities, including statement on the use of funds	0	0	0	0			
Equity instruments	0	0		0			
Non-financial undertakings	362	227	0	11			
Loans and advances	362	226	0	11			
Debt securities, including statement on the use of funds	1	0	0	0			
Equity instruments	0	0		0			
Households	0	0	0	0			
Of which: loans secured by residential immovable property	0	0	0	0			
Of which: loans for renovating buildings	0	0	0	0			
Of which: car loans							
Local government financing	0	0	0	0			
Housing financing	0	0	0	0			
Other local government financing	0	0	0	0			
Collateral obtained by taking possession: residential and commercial immovable property	0	0	0	0			




	Reference date of T-1						
	Climate change adaptation (CCA) Of which: sectors relevant to the taxonomy (taxonomy-eligible)						
Million of euros							
	Of w	hich: environmentally sustai	nable (in line with the	e taxonomy)			
		Of which: state of funds	ement on the use	Of which: facilitators			
Assets excluded from the numerator to calculate GAR (included in the denominator)	0	0	0	0			
Non-financial and financial companies:							
Non-financial companies (non-SMEs) and SMEs not subject to NFRD disclosure obligations							
Loans and advances							
Of which: loans secured by commercial immovable property							
Of which: loans for renovating buildings							
Debt securities							
Equity instruments							
Counterparties in non-EU countries not subject to NFRD disclosure obligations							
Loans and advances							
Debt securities							
Equity instruments							
Derivatives							
On demand interbank loans							
Cash and cash related assets							
Other assets (goodwill, commodities, etc.)							
Total assets of the GAR	364	227	0	11			
Assets not included in the calculation of the GAR							
Central governments and supranational issuers							
Exposures to central banks							
Trading book							
Total assets	364	227	0	11			
Off-balance-sheet exposures - Companies subject to NFRD disclosure obligations							
Financial guarantees	125	42	0	20			
Assets managed	0	0	0	0			
Of which: debt securities	0	0	0	0			
Of which: equity instruments	0	0	0	0			



Reference date of T-1 disclosure

	TOTAL (CCM + CCA)						
Million of euros	Of which: sectors relevant to the taxonomy (taxonomy-eligible)						
	Of which: environmentally sustainable (in line with the taxonomy)						
			Of which: statement on the use of funds	Of which: transition	Of which: facilitators		
GAR - Assets included in the numerator and denominator							
Loans and advances, debt securities and equity instruments not held to negotiate eligibles in the calculation of the GAR	166,671	4,241	C	313	2,006		
Financial companies	4,649	295	C	6	258		
Credit institutions	381	2	C	0	2		
Loans and advances	236	2	C	0	2		
Debt securities, including statement on the use of funds	71	0	C	0	0		
Equity instruments	75	0		C	0		
Other financial undertakings	4,268	293	C	6	257		
Of which investment firms	0	0	C	0	0		
Loans and advances	0	0	C	0	0		
Debt securities, including statement on the use of funds	0	0	C	0	0		
Equity instruments	0	0		C	0		
Of which management companies	0	0	C	0	0		
Loans and advances	0	0	C	0	0		
Debt securities, including statement on the use of funds	0	0	C	0	0		
Equity instruments	0	0		C	0		
Of which insurance companies	12	0	C	C	0		
Loans and advances	2	0	C) (0		
Debt securities, including statement on the use of funds	0	0	C) (0		
Equity instruments	11	0		C	0		
Non-financial undertakings	13,155	3,661	C	307	1,747		
Loans and advances	12,807	3,467	C	301	1,720		
Debt securities, including statement on the use of funds	347	194	C	7	27		
Equity instruments	1	0		C	0		
Households	148,384	0	C	C	0		
Of which: loans secured by residential immovable property	138,530	0	C) (0		
Of which: loans for renovating buildings	6,976	0	C) (0		
Of which: car loans	2,878	0	C	о С	0		
Local government financing	484	285	C	C	0		
Housing financing	59	0	C	C	0		
Other local government financing	425	285	C	с С	0		
Collateral obtained by taking possession: residential and commercial immovable property	2,930	0	C) (0		



	Reference date of T-	Reference date of T-1 disclosure					
	TOTAL (CCM + CCA) Of which: sectors relevant to the taxonomy (taxonomy-eligible)						
Million of euros							
	Of which: environmentally sustainable (in line with the taxonomy)						
		Of which: s the use of			Of which: facilitators		
Assets excluded from the numerator to calculate GAR (included in the denominator)	0	0	0	0	0		
Non-financial and financial companies:							
Non-financial companies (non-SMEs) and SMEs not subject to NFRD disclosure obligations							
Loans and advances							
Of which: loans secured by commercial immovable property							
Of which: loans for renovating buildings							
Debt securities							
Equity instruments							
Counterparties in non-EU countries not subject to NFRD disclosure obligations							
Loans and advances							
Debt securities							
Equity instruments							
Derivatives							
On demand interbank loans							
Cash and cash related assets							
Other assets (goodwill, commodities, etc.)							
Total assets of the GAR	169,601	4,241		313	2,006		
Assets not included in the calculation of the GAR							
Central governments and supranational issuers							
Exposures to central banks							
Trading book							
Total assets	169,601	4,241		313	2,006		
Off-balance-sheet exposures - Companies subject to NFRD disclosure obligations							
Financial guarantees	2,374	1,423	0	44	783		
Assets managed	120	36	0	7	17		
Of which: debt securities	100	25	0	0	14		
Of which: equity instruments	20	11	0	6	3		

^{1.} This template will include information on loans and advances, debt securities and equity instruments in the banking book against financial companies, non-financial companies -including SMEs, housing (only residential property, home renewal loans and car loans) and local governments or municipalities (housing financing).


² The following accounting categories of financial assets must be considered: financial assets at amortised cost, financial assets at fair value with changes in other comprehensive income, investments in subsidiaries, joint ventures and associates, financial assets designated at fair value through profit or loss, and financial assets not designated for trading compulsorily measured at fair value through profit or loss, and financial assets in exchange for debt cancellation.
³ Banks with subsidiaries in non-EU countries must provide separately this information on exposure to counterparties in non-EU countries. As for exposures to non-EU countries, in spite of the additional challenges in terms of a lack of disclosure requirements for common information and methodology due to the EU taxonomy and NFRD only being applicable at the EU level, these institutions must disclose a separate EAR in relation exposures to non-EU countries, as far as possible, in the form of estimates and intervals, using approximations and explaining, exceptions and limitations, given the importance of these exposures to credit institutions with subsidiaries in non-EU countries.

⁴ As for car loans, the institutions shall only include exposures generated after the date on which the disclosure obligation starts to apply.




1. ASSETS FOR CALCULATING THE GAR (CAPEX)

	Reference date of T disclosure							
		Climate change m	itigation (CCM)					
		Of which: sectors relevant to the taxonomy (taxonomy-eligible)						
Million of euros	Carrying amount		Of which: environm	nentally sustainable (in	line with the taxonon	ny)		
	[gross] total			Of which: statement on the use of funds	Of which: transition	Of which: facilitators		
GAR - Assets included in the numerator and denominator								
Loans and advances, debt securities and equity instruments not held to negotiate eligibles in the calculation of the GAR	227,064	176,583	16,124	250	500	4,206		
Financial companies	18,902	8,710	1,604	0	22	1,173		
Credit institutions	7,502	1,201	190	0	8	109		
Loans and advances	5,736	1,078	179	0	4	107		
Debt securities, including statement on the use of funds	1,737	122	11	0	5	3		
Equity instruments	29	1	0		0	0		
Other financial undertakings	11,400	7,509	1,415	0	13	1,064		
Of which investment firms	2	0	0	0	0	0		
Loans and advances	2	0	0	0	0	0		
Debt securities, including statement on the use of funds	0	0	0	0	0	0		
Equity instruments	0	0	0		0	0		
Of which management companies	72	1	0	0	0	0		
Loans and advances	70	1	0	0	0	0		
Debt securities, including statement on the use of funds	0	0	0	0	0	0		
Equity instruments	3	0	0		0	0		
Of which insurance companies	3,809	1,535	81	0	4	42		
Loans and advances	212	3	0	0	0	0		
Debt securities, including statement on the use of funds	0	0	0	0	0	0		
Equity instruments	3,597	1,532	81		4	42		
Non-financial undertakings	55,891	19,738	7,043	250	479	3,033		
Loans and advances	53,799	18,834	6,442	0	464	2,975		
Debt securities, including statement on the use of funds	1,796	789	596	250	14	55		
Equity instruments	296	115	6		0	3		
Households	149,008	147,909	7,471	0	0	0		
Of which: loans secured by residential immovable property	137,043	137,043	7,471	0	0	0		
Of which: loans for renovating buildings	6,442	6,442	0	0	0	0		
Of which: car loans	5,523	4,424	0	0	0	0		



Reference date of T disclosure

	Reference dute of	i i alberobare						
		Climate change mitigation (CCM)						
		Of which: sectors relevant to the taxonomy (taxonomy-eligible)						
Million of euros	Carrying amount [gross] total		Of which: environ	imentally sustainable (i	e (in line with the taxonomy)			
	[gross] totai			Of which: statement on the use of funds	Of which: transition	Of which: facilitators		
Local government financing	3,263	226	i I	6 0	0	0		
Housing financing	70	70)	6 0	0	0		
Other local government financing	3,193	156	i I	0 0	0	0		
Collateral obtained by taking possession: residential and commercial immovable property	3,374	2,755	1	2 0	0	0		
Assets excluded from the numerator to calculate GAR (included in the denominator)	183,876	0	1	0 0	0	0		
Non-financial and financial companies:	104,092							
Non-financial companies (non-SMEs) and SMEs not subject to NFRD disclosure obligations	81,421							
Loans and advances	79,155							
Of which: loans secured by commercial immovable property	17,181							
Of which: loans for renovating buildings	_							
Debt securities	1,830							
Equity instruments	436							
Counterparties in non-EU countries not subject to NFRD disclosure obligations	22,671							
Loans and advances	20,265							
Debt securities	1,862							
Equity instruments	544							
Derivatives	358							
On demand interbank loans	705							
Cash and cash related assets	2,402							
Other assets (goodwill, commodities, etc.)	76,319							
Total assets of the GAR	414,314	179,338	16,13	6 250	500	4,206		
Assets not included in the calculation of the GAR	146,741							
Central governments and supranational issuers	88,169							
Exposures to central banks	45,955							
Trading book	12,618							
Total assets	561,055	179,338	16,13	6 250	500	4,206		
Off-balance-sheet exposures - Companies subject to NFRD disclosure obligations								
Financial guarantees	9,825				62	592		
Assets managed	108,307		1,86	4 0		690		
Of which: debt securities	66,406	3,303	1,26	1 0	99	361		
Of which: equity instruments	26,997	1,141	60	3 0	20	329		



Reference date of T disclosure

Climate change adaptation (CCA)

Of which: sectors relevant to the taxonomy (taxonomy-eligible)

	Of w	Of which: environmentally sustainable (in line with the taxonomy)					
		Of wh funds	ich: statement on the use of	Of which: facilitators			
GAR - Assets included in the numerator and denominator							
Loans and advances, debt securities and equity instruments not held to negotiate eligibles in the calculation of the GAR	354	166	0	2			
Financial companies	6	3	0	0			
Credit institutions	1	0	0	0			
Loans and advances	1	0	0	0			
Debt securities, including statement on the use of funds	0	0	0	0			
Equity instruments	0	0		0			
Other financial undertakings	5	3	0	0			
Of which investment firms	0	0	0	0			
Loans and advances	0	0	0	0			
Debt securities, including statement on the use of funds	0	0	0	0			
Equity instruments	0	0		0			
Of which management companies	0	0	0	0			
Loans and advances	0	0	0	0			
Debt securities, including statement on the use of funds	0	0	0	0			
Equity instruments	0	0		0			
Of which insurance companies	3	2	0	0			
Loans and advances	1	0	0	0			
Debt securities, including statement on the use of funds	0	0	0	0			
Equity instruments	3	2		0			
Non-financial undertakings	347	163	0	2			
Loans and advances	161	14	0	2			
Debt securities, including statement on the use of funds	186	149	0	0			
Equity instruments	0	0		0			
Households	0	0	0	0			
Of which: loans secured by residential immovable property	0	0	0	0			
Of which: loans for renovating buildings	0	0	0	0			
Of which: car loans							
Local government financing	0	0	0	0			
Housing financing	0	0	0	0			
Other local government financing	0	0	0	0			
Collateral obtained by taking possession: residential and commercial immovable property	0	0	0	0			

Million of euros



	Reference date of T disclosu	re					
	Climate change adaptation (CCA)						
Million of euros	Of which: sectors relevant to the taxonomy (taxonomy-eligible)						
Willion of euros	Of which	a: environmentally sustaina	ble (in line with the taxonomy)				
		Of which: state funds	ement on the use of Of which: facilitators				
Assets excluded from the numerator to calculate GAR (included in the denominator)	0	0	0	0			
Non-financial and financial companies:							
Non-financial companies (non-SMEs) and SMEs not subject to NFRD disclosure obligations							
Loans and advances							
Of which: loans secured by commercial immovable property							
Of which: loans for renovating buildings							
Debt securities							
Equity instruments							
Counterparties in non-EU countries not subject to NFRD disclosure obligations							
Loans and advances							
Debt securities							
Equity instruments							
Derivatives							
On demand interbank loans							
Cash and cash related assets							
Other assets (goodwill, commodities, etc.)							
Total assets of the GAR	354	166	0	2			
Assets not included in the calculation of the GAR							
Central governments and supranational issuers							
Exposures to central banks							
Trading book							
Total assets	354	166	0	2			
Off-balance-sheet exposures - Companies subject to NFRD disclosure obligations							
Financial guarantees	19	4	0	0			
Assets managed	116	49	0	30			
Of which: debt securities	71	28	0	14			
Of which: equity instruments	44	21	0	16			



	Reference date of T disclosure						
Million of euros	Water and marine resources (WTR)						
	Of which: sectors rele	vant to the taxonomy (taxon	omy-eligible)				
GAR - Assets included in the numerator and denominator							
Loans and advances, debt securities and equity instruments not held to negotiate eligibles in the calculation the GAR	n of 38	239	71	128			
Financial companies	C	0	0	0			
Credit institutions	C	0	0	0			
Loans and advances	C	0	0	0			
Debt securities, including statement on the use of funds	C	0	0	0			
Equity instruments	C	0	0	0			
Other financial undertakings	C	0	0	0			
Of which investment firms	C	0	0	0			
Loans and advances	C	0	0	0			
Debt securities, including statement on the use of funds	C	0	0	0			
Equity instruments	C	0	0	0			
Of which management companies	C	0	0	0			
Loans and advances	C	0	0	0			
Debt securities, including statement on the use of funds	C	0	0	0			
Equity instruments	C	0	0	0			
Of which insurance companies	C	0	0	0			
Loans and advances	C	0	0	0			
Debt securities, including statement on the use of funds	C	0	0	0			
Equity instruments	C	0	0	0			
Non-financial undertakings	38	239	71	128			
Loans and advances	38	237	70	125			
Debt securities, including statement on the use of funds	C	1	1	3			
Equity instruments	C	0	0	0			
Households		0					
Of which: loans secured by residential immovable property		0					
Of which: loans for renovating buildings		0					
Of which: car loans							
Local government financing	C	0	0	0			
Housing financing	C	0	0	0			
Other local government financing	C	0	0	0			
Collateral obtained by taking possession: residential and commercial immovable property	C	0	0	0			



	Reference date of T disclosure						
Million of euros	Water and marine resources (WTR)	Circular economy	(CE) Pollution	(PPC) Biodiv ecosy	versity and stems (BIO)		
	Of which: sectors rele	evant to the taxonon	ny (taxonomy-el	igible)			
Assets excluded from the numerator to calculate GAR (included in the denominator)		0	0	0	0		
Non-financial and financial companies:							
Non-financial companies (non-SMEs) and SMEs not subject to NFRD disclosure obligations							
Loans and advances							
Of which: loans secured by commercial immovable property							
Of which: loans for renovating buildings							
Debt securities							
Equity instruments							
Counterparties in non-EU countries not subject to NFRD disclosure obligations							
Loans and advances							
Debt securities							
Equity instruments							
Derivatives							
On demand interbank loans							
Cash and cash related assets							
Other assets (goodwill, commodities, etc.)							
Total assets of the GAR	3	8	239	71	128		
Assets not included in the calculation of the GAR							
Central governments and supranational issuers							
Exposures to central banks							
Trading book							
Total assets	3	8	239	71	128		
Off-balance-sheet exposures - Companies subject to NFRD disclosure obligations							
Financial guarantees		8	26	3	10		
Assets managed	4	2	113	150	1		
Of which: debt securities	3	5	44	73	0		
Of which: equity instruments		7	69	77	1		



	Reference date of T disclosure							
	TOTAL							
Million of euros		Of which: sectors relevant to the taxonomy (taxonomy-eligible) (CCM + CCA + WTR + CE + PPC + BIO)						
		Of which: env (CCM + CCA)	vironmentally sustainable (in l	ne with the tax	onomy) TOTAL			
	-		Of which: statement on the use of funds	Of which: transition	Of which: facilitators			
GAR - Assets included in the numerator and denominator								
Loans and advances, debt securities and equity instruments not held to negotiate eligibles in the calculation of the GAR	177,412	16,291	25	0 50	4,209			
Financial companies	8,717	1,608		0 2	2 1,173			
Credit institutions	1,202	190	1	0	8 109			
Loans and advances	1,079	180	1	0	4 107			
Debt securities, including statement on the use of funds	122	11		0	5 3			
Equity instruments	1	0			0 0			
Other financial undertakings	7,514	1,418		0 1	3 1,064			
Of which investment firms	0	0	•	0	0 0			
Loans and advances	0	0	•	0	0 0			
Debt securities, including statement on the use of funds	0	0	•	0	0 0			
Equity instruments	0	0			0 0			
Of which management companies	1	0		0	0 0			
Loans and advances	1	0	1	0	0 0			
Debt securities, including statement on the use of funds	0	0	•	0	0 0			
Equity instruments	0	0			0 0			
Of which insurance companies	1,538	83		0	4 42			
Loans and advances	4	0	•	0	0 0			
Debt securities, including statement on the use of funds	0	0	•	0	0 0			
Equity instruments	1,534	83			4 42			
Non-financial undertakings	20,560	7,206	25	0 47	9 3,036			
Loans and advances	19,465	6,455		0 46	4 2,976			
Debt securities, including statement on the use of funds	981	745	25	0 1	4 56			
Equity instruments	115	6	i la		0 3			
Households	147,909	7,471		0	0 0			
Of which: loans secured by residential immovable property	137,043	7,471		0	0 0			
Of which: loans for renovating buildings	6,442	0	1	0	0 0			
Of which: car loans	4,424	0	I	0	0 0			
Local government financing	226	6	i	0	0 0			
Housing financing	70	6	i	0	0 0			
Other local government financing	156	0		0	0 0			
Collateral obtained by taking possession: residential and commercial immovable property	2,755	12			0 0			



	Reference date	of T disclosure							
	TOTAL	TOTAL							
Million of euros	Of which: secto PPC + BIO)	Of which: sectors relevant to the taxonomy (taxonomy-eligible) (CCM + CCA + WTR + CE PPC + BIO)							
	(Of which: environmentally CCM + CCA)	sustainable (in line with t	he taxonomy	/) TOTAL				
	_	Of which: st use of funds	atement on the Of whi transit		which: ilitators				
Assets excluded from the numerator to calculate GAR (included in the denominator)	0	0	0	0	0				
Non-financial and financial companies:									
Non-financial companies (non-SMEs) and SMEs not subject to NFRD disclosure obligations									
Loans and advances									
Of which: loans secured by commercial immovable property									
Of which: loans for renovating buildings									
Debt securities									
Equity instruments									
Counterparties in non-EU countries not subject to NFRD disclosure obligations									
Loans and advances									
Debt securities									
Equity instruments									
Derivatives									
On demand interbank loans									
Cash and cash related assets									
Other assets (goodwill, commodities, etc.)									
Total assets of the GAR	180,167	16,303	250	500	4,209				
Assets not included in the calculation of the GAR									
Central governments and supranational issuers									
Exposures to central banks									
Trading book									
Total assets	180,167	16,303	250	500	4,209				
Off-balance-sheet exposures - Companies subject to NFRD disclosure obligations									
Financial guarantees	2,373	1,490	0	62	593				
Assets managed	4,866	1,913	0	119	720				
Of which: debt securities	3,527	1,289	0	99	375				
Of which: equity instruments	1,338	623	0	20	345				



	Reference date of	f T-1 disclosure					
		Climate change m	itigation (CCM)				
	Contrino	Of which: sectors relevant to the taxonomy (taxonomy-eligible)					
Million of euros	Carrying amount [gross]		Of which: environn	nentally sustainable (i	n line with the taxond	imy)	
	total			Of which: statement on the use of funds	Of which: transition	Of which: facilitators	
GAR - Assets included in the numerator and denominator							
Loans and advances, debt securities and equity instruments not held to negotiate eligibles in the calculation of the GAR	205,165	169,443	9,111	0	462	4,716	
Financial companies	9,353	4,546	668	0	43	574	
Credit institutions	3,824	282	4	0	0	3	
Loans and advances	2,512	187	4	0	0	3	
Debt securities, including statement on the use of funds	1,110	20	0	0	0	0	
Equity instruments	202	75	0		0	0	
Other financial undertakings	5,529	4,264	665	0	43	571	
Of which investment firms	8	0	0	0	0	0	
Loans and advances	8	0	0	0	0	0	
Debt securities, including statement on the use of funds	0	0	0	0	0	0	
Equity instruments	0	0	0		0	0	
Of which management companies	114	0	0	0	0	0	
Loans and advances	72	0	0	0	0	0	
Debt securities, including statement on the use of funds	0	0	0	0	0	0	
Equity instruments	42	0	0		0	0	
Of which insurance companies	515	11	0	0	0	0	
Loans and advances	455	0	0	0	0	0	
Debt securities, including statement on the use of funds	0	0	0	0	0	0	
Equity instruments	60	11	0		0	0	
Non-financial undertakings	41,941	16,018	8,146	0	418	4,143	
Loans and advances	40,356	15,375	7,694	0	408	4,085	
Debt securities, including statement on the use of funds	1,584	643	451	0	10	58	
Equity instruments	1	0	0		0	0	
Households	150,513	148,384	0	0	0	0	
Of which: loans secured by residential immovable property	138,530	138,530	0	0	0	0	
Of which: loans for renovating buildings	6,976	6,976	0	0	0	0	
Of which: car loans	5,007	2,878	0	0	0	0	
Local government financing	3,358	495	297	0	0	0	
Housing financing	60	59	0	0	0	0	
Other local government financing	3,298	437	297	0	0	0	
Collateral obtained by taking possession: residential and commercial immovable	3,738	2,930	0	0	0	0	




	Reference date of T-1 disclosure								
		Climate change mitigation (CCM)							
Million of euros	Carrying	Of which: sectors relevant to the taxonomy (taxonomy-eligible)							
Million of euros	amount [gross]	Of which: environmentally sustainable (in line with the taxonomy)							
	total			Of which: statement on the use of funds	Of which: transitio	Of which: n facilitators			
Assets excluded from the numerator to calculate GAR (included in the denominator)	195,919	0	1	0	0	0	0		
Non-financial and financial companies:	113,153								
Non-financial companies (non-SMEs) and SMEs not subject to NFRD disclosure obligations	91,670								
Loans and advances	89,011								
Of which: loans secured by commercial immovable property	17,882								
Of which: loans for renovating buildings	0								
Debt securities	1,831								
Equity instruments	828								
Counterparties in non-EU countries not subject to NFRD disclosure obligations	21,484								
Loans and advances	19,534								
Debt securities	1,593								
Equity instruments	357								
Derivatives	526								
On demand interbank loans	937								
Cash and cash related assets	2,418								
Other assets (goodwill, commodities, etc.)	78,884								
Total assets of the GAR	404,821	172,374	9,1	11	0 46	2	4,716		
Assets not included in the calculation of the GAR	137,720								
Central governments and supranational issuers	90,268								
Exposures to central banks	33,704								
Trading book	13,748								
Total assets	542,542	172,374	9,1	11	0 46	2	4,716		
Off-balance-sheet exposures - Companies subject to NFRD disclosure obligations									
Financial guarantees	5,657	2,937	2,3	35	0 5	5	1,267		
Assets managed	94,159	120	1	36	0	7	17		
Of which: debt securities	49,080	100	1	25	0	0	14		
Of which: equity instruments	14,058	20		11	0	6	3		



Inition of euros Climate charge adaptation (CA) Construction (Laboranny eligibitis) Of which: sectors releavable (in line with the taxonomy) Of which: sectors releavable (in line with the taxonomy) ORA: Assets included in the numerator and denominator Of which: sectors releavable (in line with the taxonomy) Case: and advances, debt securities and equity instruments not held to negotiate eligibles in the calculation of the case		Reference date of T-	l disclosure		
Of Which environmentally sustainable (in line with the taxonomy) Of Which environmentally sustainable (in line with the taxonomy) Of Which isstement on the use of funds CAR- Assets included in the numerator and denominator 307 109 0 7 Financial companies 1 0 0 0 0 0 Clears and advances, debt securities, including statement on the use of funds 0 <td></td> <td>Climate change adap</td> <td>otation (CCA)</td> <td></td> <td></td>		Climate change adap	otation (CCA)		
Orkehiche entretally sustainable (in line with the taxonomy) GAR-Assets included in the numerator and denominator Of Which: statement on the use of funds Of Which: statement on the use of funds Of Which: statement on the use o	Million of euros	Of which: sectors relev	vant to the taxonomy (t	axonomy-eligible)	
CAR-Assets included in the numerator and denominator of funds Of which: facilitators Lanas and advances, delt securities and equity instruments not held to negotiate eligibles in the calculation of the GAR 307 199 0 7 Financial companies 1 0 <t< td=""><td>Willion of Editos</td><td>Ofv</td><td>which: environmentally</td><td>sustainable (in line with the</td><td>taxonomy)</td></t<>	Willion of Editos	Ofv	which: environmentally	sustainable (in line with the	taxonomy)
Joans and advances, debt securities and equity instruments not held to negotiate eligibles in the calculation of proceeding statement on the use of funds 1 0 0 0 Financial companies 1 0					0f which: facilitators
the GAR the GAR <t< td=""><td>GAR - Assets included in the numerator and denominator</td><td></td><td></td><td></td><td></td></t<>	GAR - Assets included in the numerator and denominator				
Credit institutions 0 0 0 0 Loans and advances 0 0 0 0 Debt securities, including statement on the use of funds 0 0 0 0 Equipi instruments 0 0 0 0 0 0 Other financial undertakings 1 0 </td <td>Loans and advances, debt securities and equity instruments not held to negotiate eligibles in the calculation of the GAR</td> <td>307</td> <td>199</td> <td>0</td> <td>7</td>	Loans and advances, debt securities and equity instruments not held to negotiate eligibles in the calculation of the GAR	307	199	0	7
Loans and advances 0 0 0 0 0 Debt securities, including statement on the use of funds 0	Financial companies	1	0	0	0
Debt securities, including statement on the use of funds 0 0 0 0 Equity instruments 0	Credit institutions	0	0	0	0
Equity instruments 0 0 0 Of which investment firms 0	Loans and advances	0	0	0	0
Other financial undertakings 1 0 0 0 Of which investment firms 0	Debt securities, including statement on the use of funds	0	0	0	0
Of which investment firms 0 <td>Equity instruments</td> <td>0</td> <td>0</td> <td></td> <td>0</td>	Equity instruments	0	0		0
Loans and advances0000Debt securities, including statement on the use of funds0000Equity instruments00000Of which management companies000000Loans and advances00	Other financial undertakings	1	0	0	0
Debt securities, including statement on the use of funds000Equity instruments0000Of which management companies00000Loans and advances000000Debt securities, including statement on the use of funds00<	Of which investment firms	0	0	0	0
Equity instruments000Of which management companies0000Loans and advances00000Debt securities, including statement on the use of funds000	Loans and advances	0	0	0	0
Of which management companies000Loans and advances0000Debt securities, including statement on the use of funds0000Equity instruments00000Of which insurance companies00000Loans and advances000000Debt securities, including statement on the use of funds0000000Equity instruments00 <td>Debt securities, including statement on the use of funds</td> <td>0</td> <td>0</td> <td>0</td> <td>0</td>	Debt securities, including statement on the use of funds	0	0	0	0
Loans and advances0000Debt securities, including statement on the use of funds000 <td< td=""><td>Equity instruments</td><td>0</td><td>0</td><td></td><td>0</td></td<>	Equity instruments	0	0		0
Debt securities, including statement on the use of funds000Equity instruments0000Of which insurance companies00000Loans and advances000000Debt securities, including statement on the use of funds000000Equity instruments00<	Of which management companies	0	0	0	0
Equity instruments 0 0 0 Of which insurance companies 0 </td <td>Loans and advances</td> <td>0</td> <td>0</td> <td>0</td> <td>0</td>	Loans and advances	0	0	0	0
Of which insurance companies 0	Debt securities, including statement on the use of funds	0	0	0	0
Loans and advances0000Debt securities, including statement on the use of funds00000Equity instruments000 </td <td>Equity instruments</td> <td>0</td> <td>0</td> <td></td> <td>0</td>	Equity instruments	0	0		0
Debt securities, including statement on the use of funds000Equity instruments000Non-financial undertakings30619907Loans and advances30519807Debt securities, including statement on the use of funds1100Equity instruments00000Households000000Of which: loans secured by residential immovable property00000Of which: loans for renovating buildings000000Of which: car loans0000000Housing financing00000000Other local government financing00000000Other local government financing000000000Other local government financing000 <t< td=""><td>Of which insurance companies</td><td>0</td><td>0</td><td>0</td><td>0</td></t<>	Of which insurance companies	0	0	0	0
Equity instruments 0 0 0 0 0 0 0 0 0 0 0 0 7 0 0 306 199 0 7 0 0 7 0 0 7 0 0 7 0 0 7 0 0 7 0 0 7 0 0 7 0 0 7 0 0 7 0 0 7 0 0 7 0	Loans and advances	0	0	0	0
Non-financial undertakings 306 199 0 7 Loans and advances 305 198 0 7 Debt securities, including statement on the use of funds 1 1 0 0 Equity instruments 0	Debt securities, including statement on the use of funds	0	0	0	0
Loans and advances30519807Debt securities, including statement on the use of funds11000Equity instruments000000Households00	Equity instruments	0	0		0
Debt securities, including statement on the use of funds1100Equity instruments0000Households00000Of which: loans secured by residential immovable property000000Of which: loans for renovating buildings00000000Of which: car loans000	Non-financial undertakings	306	199	0	7
Equity instruments000Households0000Of which: loans secured by residential immovable property0000Of which: loans for renovating buildings00000Of which: car loans000000Local government financing0000000Other local government financing0000000Other local government financing000000000	Loans and advances	305	198	0	7
Households00000Of which: loans secured by residential immovable property000000Of which: loans for renovating buildings000 <t< td=""><td>Debt securities, including statement on the use of funds</td><td>1</td><td>1</td><td>0</td><td>0</td></t<>	Debt securities, including statement on the use of funds	1	1	0	0
Of which: loans secured by residential immovable property00000Of which: loans for renovating buildings0000000Of which: car loans000 <td< td=""><td>Equity instruments</td><td>0</td><td>0</td><td></td><td>0</td></td<>	Equity instruments	0	0		0
Of which: loans for renovating buildings0000Of which: car loansLocal government financing0000Housing financing00000Other local government financing00000	Households	0	0	0	0
Of which: car loansLocal government financing0000Housing financing00000Other local government financing00000	Of which: loans secured by residential immovable property	0	0	0	0
Local government financing0000Housing financing00000Other local government financing00000	Of which: loans for renovating buildings	0	0	0	0
Housing financing0000Other local government financing00000	Of which: car loans				
Other local government financing 0 0 0 0	Local government financing	0	0	0	0
	Housing financing	0	0	0	0
Collateral obtained by taking possession: residential and commercial immovable property 0 0 0 0 0	Other local government financing	0	0	0	0
	Collateral obtained by taking possession: residential and commercial immovable property	0	0	0	0




	Reference date of T-1	disclosure			
	Climate change adapt	ation (CCA)			
Million of euros	Of which: sectors releva	ant to the taxonomy (taxono	omy-eligible)		
	Ofw	ich: environmentally sustainable (in line with the taxonomy)			
		Of which: stat of funds	ement on the use Of v	which: facilitators	
Assets excluded from the numerator to calculate GAR (included in the denominator)	0	0	0	0	
Non-financial and financial companies:					
Non-financial companies (non-SMEs) and SMEs not subject to NFRD disclosure obligations					
Loans and advances					
Of which: loans secured by commercial immovable property					
Of which: loans for renovating buildings					
Debt securities					
Equity instruments					
Counterparties in non-EU countries not subject to NFRD disclosure obligations					
Loans and advances					
Debt securities					
Equity instruments					
Derivatives					
On demand interbank loans					
Cash and cash related assets					
Other assets (goodwill, commodities, etc.)					
Total assets of the GAR	307	199	0	7	
Assets not included in the calculation of the GAR					
Central governments and supranational issuers					
Exposures to central banks					
Trading book					
Total assets	307	199	0	7	
Off-balance-sheet exposures - Companies subject to NFRD disclosure obligations					
Financial guarantees	75	29	0	18	
Assets managed	0	0	0	0	
Of which: debt securities	0	0	0	0	
Of which: equity instruments	0	0	0	0	



Reference date of T-1 disclosure

Of Whick: sector relevant to the taxonomy taxonomy eligible. Of Whick: sector relevant to the taxonomy taxonomy eligible. Of Whick: sector relevant to the taxonomy taxonom (eligible. Of Whick: sector relevant to the taxonomy taxonom (eligible. Of Whick: sector relevant to the taxonomy taxonom (eligible. Of Whick: sector relevant to the taxonomy taxonom (eligible. Of Whick: sector relevant to the taxonom (eligible. The taxonomy taxonom (eligible. The taxonom (eligible.		TOTAL (CCM + CCA)							
CMM Of Whick: statmable (in line with the taxonom). GAR-Assets included in the numerator and denominator Cff. with cistatmable (in line with the taxonom). Lanes and advances, debt securities and equity instruments not held to negotiate eligibles in the calculation of the GAR. 169,750 9,311 0 452 4,723 Finacial companies 4547 669 0 43 574 Credit instructions 282 4 0 0 33 Debt securities, including statement on the use of funds 187 4 0 0 3 Debt securities, including statement on the use of funds 75 0 <td>Million of euros</td> <td>Of which: sectors rele</td> <td>evant to the tax</td> <td>onomy (taxonomy-eligible)</td> <td></td> <td></td>	Million of euros	Of which: sectors rele	evant to the tax	onomy (taxonomy-eligible)					
CAR- Assets included in the numerator and denominator transition facilitators Laars and advances, delt securities and equity instruments not held to negotiate eligibles in the calculation of the CAR 169,750 9,311 0 462 4,723 Financial companies 4,547 669 0 43 574 Credit instrutions 282 4 0 0 3 Debt securities, including statement on the use of funds 20 0 <td></td> <td>Of</td> <td>which: environ</td> <td>mentally sustainable (in lin</td> <td>e with the taxono</td> <td>my)</td>		Of	which: environ	mentally sustainable (in lin	e with the taxono	my)			
Loans and advances, debt securities and equity instruments not held to negotiate eligibles in the calculation of teg. 750 9,311 0 462 4,723 Financial companies 4,547 669 0 43 574 Credit institutions 282 4 0 0 3 Debt securities, including statement on the use of funds 20 0 0 0 0 Equity instruments 75 0 <td></td> <td></td> <td></td> <td>Of which: statement on the use of funds</td> <td></td> <td></td>				Of which: statement on the use of funds					
the GR the GR the GR	GAR - Assets included in the numerator and denominator								
Credit institutions 282 4 0 0 3 Loans and advances 187 4 0 0 0 Equity instruments 75 0 0 0 0 Other financial undertakings 4,265 665 0 43 971 Of which investment firms 0 </td <td></td> <td>169,750</td> <td>9,311</td> <td>C</td> <td>9 46</td> <td>2 4,723</td>		169,750	9,311	C	9 46	2 4,723			
Loans and advances 187 4 0 0 3 Debt securities, including statement on the use of funds 20 0	Financial companies	4,547	669	C) 4	3 574			
Debt securities, including statement on the use of funds 20 0 0 0 Equip; instruments 75 0 0 0 0 Other financial undertakings 0 </td <td>Credit institutions</td> <td>282</td> <td>4</td> <td>C</td> <td>)</td> <td>0 3</td>	Credit institutions	282	4	C)	0 3			
Equity instruments 75 0 0 0 Of which investment firms 0 <td>Loans and advances</td> <td>187</td> <td>4</td> <td>C</td> <td>)</td> <td>0 3</td>	Loans and advances	187	4	C)	0 3			
Other financial undertakings 4,265 665 0 43 571 Of which investment firms 0	Debt securities, including statement on the use of funds	20	0	C)	0 0			
Of which investment firms 0 0 0 0 0 Loars and advances 0	Equity instruments	75	0			0 0			
Loans and advances 0 0 0 0 0 Debt securities, including statement on the use of funds 0	Other financial undertakings	4,265	665	C) 4	3 571			
Debt securities, including statement on the use of funds 0 0 0 0 Equity instruments 0	Of which investment firms	0	0	C)	0 0			
Equity instruments 0 0 0 0 0 Of which management companies 0<	Loans and advances	0	0	C)	0 0			
Of which management companies 0 0 0 0 0 0 Loans and advances 0<	Debt securities, including statement on the use of funds	0	0	C)	0 0			
Loans and advances0000Debt securities, including statement on the use of funds0000Equity instruments00000Of which insurance companies110000Loans and advances000000Debt securities, including statement on the use of funds0000000Equity instruments1100 <td< td=""><td>Equity instruments</td><td>0</td><td>0</td><td></td><td></td><td>0 0</td></td<>	Equity instruments	0	0			0 0			
Debt securities, including statement on the use of funds 0 0 0 0 0 Equity instruments 0	Of which management companies	0	0	C)	0 0			
Equity instruments 0 0 0 0 Of which insurance companies 11 0 0 0 0 Loans and advances 0 <td>Loans and advances</td> <td>0</td> <td>0</td> <td>C</td> <td>)</td> <td>0 0</td>	Loans and advances	0	0	C)	0 0			
Of which insurance companies 11 0 0 0 0 Loans and advances 0<	Debt securities, including statement on the use of funds	0	0	C)	0 0			
Loans and advances 0 0 0 0 0 Debt securities, including statement on the use of funds 0	Equity instruments	0	0			0 0			
Debt securities, including statement on the use of funds 0 0 0 0 Equity instruments 11 0 0 0 0 Non-financial undertakings 16,324 8,345 0 418 4,149 Loans and advances 15,679 7,893 0 408 4,092 Debt securities, including statement on the use of funds 644 452 0 10 58 Equity instruments 0 0 0 0 0 0 Households 148,384 0 <td< td=""><td>Of which insurance companies</td><td>11</td><td>0</td><td>C</td><td>)</td><td>0 0</td></td<>	Of which insurance companies	11	0	C)	0 0			
Equity instruments 11 0 0 0 Non-financial undertakings 16,324 8,345 0 418 4,149 Loans and advances 15,679 7,893 0 408 4,092 Debt securities, including statement on the use of funds 644 452 0 10 58 Equity instruments 0 0 0 0 0 0 Households 148,384 0 <	Loans and advances	0	0	C)	0 0			
Non-financial undertakings 16,324 8,345 0 418 4,149 Loans and advances 15,679 7,893 0 408 4,092 Debt securities, including statement on the use of funds 644 452 0 10 58 Equity instruments 0	Debt securities, including statement on the use of funds	0	0	C)	0 0			
Loans and advances15,6797,89304084,092Debt securities, including statement on the use of funds64445201058Equity instruments000000Households148,38400000Of which: loans secured by residential immovable property138,53000000Of which: loans for renovating buildings6,9760000000Of which: car loans2,878000 <td>Equity instruments</td> <td>11</td> <td>0</td> <td></td> <td></td> <td>0 0</td>	Equity instruments	11	0			0 0			
Debt securities, including statement on the use of funds64445201058Equity instruments000000Households148,384000000Of which: loans secured by residential immovable property138,530000000Of which: loans for renovating buildings6,976000	Non-financial undertakings	16,324	8,345	C	41	8 4,149			
Equity instruments000Households148,3840000Of which: loans secured by residential immovable property138,5300000Of which: loans for renovating buildings6,97600000Of which: car loans2,878000 <td>Loans and advances</td> <td>15,679</td> <td>7,893</td> <td>C</td> <td>40</td> <td>8 4,092</td>	Loans and advances	15,679	7,893	C	40	8 4,092			
Households148,3840000Of which: loans secured by residential immovable property138,5300000Of which: loans for renovating buildings6,97600000Of which: car loans2,878000000Local government financing49529700000Housing financing590000000Other local government financing437297000000	Debt securities, including statement on the use of funds	644	452	C) 1	0 58			
Of which: loans secured by residential immovable property138,5300000Of which: loans for renovating buildings6,97600000Of which: car loans2,87800 <td>Equity instruments</td> <td>0</td> <td>0</td> <td></td> <td></td> <td>0 0</td>	Equity instruments	0	0			0 0			
Of which: loans for renovating buildings 6,976 0 <td>Households</td> <td>148,384</td> <td>0</td> <td>C</td> <td>)</td> <td>0 0</td>	Households	148,384	0	C)	0 0			
Of which: car loans 2,878 0 0 0 0 Local government financing 495 297 0 0 0 0 Housing financing 59 0 <t< td=""><td>Of which: loans secured by residential immovable property</td><td>138,530</td><td>0</td><td>C</td><td>)</td><td>0 0</td></t<>	Of which: loans secured by residential immovable property	138,530	0	C)	0 0			
Local government financing4952970000Housing financing5900000Other local government financing437297000	Of which: loans for renovating buildings	6,976	0	C)	0 0			
Housing financing590000Other local government financing437297000	Of which: car loans	2,878	0	C)	0 0			
Other local government financing 437 297 0 0 0	Local government financing	495	297	C)	0 0			
· · ·	Housing financing	59	0	C)	0 0			
Collateral obtained by taking possession: residential and commercial immovable property 2,930 0 0 0 0	Other local government financing	437	297	C)	0 0			
	Collateral obtained by taking possession: residential and commercial immovable property	2,930	0	C)	0 0			



		Reference date of T-1 disclosure							
Of which: environmentally sustainable (in line with the taxonomy) Of which: environmentally sustainable (in line with the taxonomy) Of which: transition Of which: transition Of which: transition Of which: transition Assets excluded from the numerator to calculate GAR (included in the denominator) 0		TOTAL (CCM + CCA))						
Of which: environmentally sustainable (in line with the taxonomy) Of which: tastement on Of which: the taxonomy) Assets excluded from the numerator to calculate GAR (included in the denominator) 0	Million of euros	Of which: sectors relevant to the taxonomy (taxonomy-eligible)							
the use of fundstransitionfacilitatorAssets excluded from humerator to calculate GAR (included in the denominator)0000Non-financial and financial companies: </td <td></td> <td>C</td> <td>of which: environmentally su</td> <td colspan="3">istainable (in line with the taxonomy)</td>		C	of which: environmentally su	istainable (in line with the taxonomy)					
Non-financial companies: Non-financial companies (non-SMEs) and SMEs not subject to NFRD disclosure obligations Loans and advances Of which: loans secured by commercial immovable property Of which: loans for renovating buildings Debt securities Equity instruments Counterparties in non-EU countries not subject to NFRD disclosure obligations Loans and advances Debt securities Equity instruments Debt securities Equity instruments Debt securities Equity instruments Derivatives On demand interbank loans Cash and cash related assets Other assets (goodwill, commotites, etc.) Total assets of the GAR 172,680 9,311 0 462 Exposures to central banks Total assets 172,680 9,311 0 462						Of which: facilitators			
Non-financial companies (non-SMEs) and SMEs not subject to NFRD disclosure obligationsLoans and advancesOf which: loans secured by commercial immovable propertyOf which: loans secured by commercial immovable propertyDebt securitiesEquity instrumentsCounterparties in non-EU countries not subject to NFRD disclosure obligationsLoans and advancesDebt securitiesEquity instrumentsDebt securitiesEquity instrumentsDebt securitiesEquity instrumentsDebt securitiesEquity instrumentsCounterparties in and advancesDebt securitiesEquity instrumentsCash and cash related assetsOf the casets (goodwill, commodities, etc.)Total assets of the GARCentral governments and supranational issuersExposures to central banksTrading bookTotal assetsTotal assetsTotal assetsOf the assetsCentral governments and supranational issuersExposures to central banksTotal assetsTotal assetsTotal assetsTotal assetsCentral governments and supranational issuersExposure to central banksTotal assetsTotal assetsTotal assetsTotal assetsCentral governments and supranational issuersExposure to central banksTotal assetsTotal assetsTotal assetsCentral governments and supranational issuersExposure to central banks<	Assets excluded from the numerator to calculate GAR (included in the denominator)	0	0	0	0	0			
Loans and advancesImage: Secure of Which: loans secured by commercial immovable propertyOf which: loans for renovating buildingsImage: Secure of Which: loans for renovating buildingsDebt securitiesImage: Secure of Which: Secure of Wh	Non-financial and financial companies:								
Of which: loans secured by commercial immovable property Image: Commercial immovable property Of which: loans for renovating buildings Image: Commercial immovable property Debt securities Image: Commercial immovable property Equity instruments Image: Commercial immovable property Counterparties in non-EU countries not subject to NFRD disclosure obligations Image: Commercial immovable property Loans and advances Image: Commercial immovable property Debt securities Image: Commercial immovable property Equity instruments Image: Commercial immovable property Det securities Image: Commercial immovable property Cash and cash related assets Image: Commercial immovable property Other assets (goodwill, commoties, etc.) Image: Commercial immovable property Total assets of the GAR Image: Commercial immovable property Exposures to central banks Image: Commercial immovable property Trading book Image: Commercial immovable property Total assets Image: Commercial immovable property Image: Contral banks Image: Commercial immovable property Image: Contral property Image: Contral immovable property Image: Contral immovable property Image: Contral immovable property </td <td>Non-financial companies (non-SMEs) and SMEs not subject to NFRD disclosure obligations</td> <td></td> <td></td> <td></td> <td></td> <td></td>	Non-financial companies (non-SMEs) and SMEs not subject to NFRD disclosure obligations								
Of which: loans for renovating buildings Debt securities Equity instruments Counterparties in non-EU countries not subject to NFRD disclosure obligations Loans and advances Debt securities Equity instruments Debt securities On demand interbank loans Cash and cash related assets Other assets (goodwill, commodities, etc.) Total assets of the GAR 172,680 9,311 0 462 Exposures to central banks Total assets 172,680 9,311 0 462	Loans and advances								
Debt securitiesImage: Constraint of the GARContral governments and suprantional issuers172,680Potal assets172,680Potal assets172,680	Of which: loans secured by commercial immovable property								
Equity instruments Image: Counterparties in non-EU countries not subject to NFRD disclosure obligations Loans and advances Image: Counterparties in non-EU countries not subject to NFRD disclosure obligations Debt securities Image: Counterparties in non-EU countries not subject to NFRD disclosure obligations Debt securities Image: Counterparties in non-EU countries not subject to NFRD disclosure obligations Debt securities Image: Counterparties in non-EU countries not subject to NFRD disclosure obligations Debt securities Image: Counterparties in non-EU countries not subject to NFRD disclosure obligations Debt securities Image: Counterparties in non-EU counterparties in non	Of which: loans for renovating buildings								
Counterparties in non-EU countries not subject to NFRD disclosure obligationsLoans and advancesDebt securitiesEquity instrumentsDerivativesOn demand interbank loansCash and cash related assetsOther assets (goodwill, commodities, etc.)Total assets of the GARAssets not included in the calculation of the GARCentral governments and supranational issuersExposures to central banksTrading bookTotal assetsTotal assetsTotal assets0462	Debt securities								
Loans and advancesImage: constraint of the GARCentral governments and supranational issuers172,6809,3110462Total assets172,6809,3110462	Equity instruments								
Debt securitiesEquity instrumentsDerivativesOn demand interbank loansCash and cash related assetsOther assets (goodwill, commodities, etc.)Total assets of the GAR172,6809,3110462Assets not included in the calculation of the GARCentral governments and supranational issuersExposures to central banksTrading bookTotal assets172,6809,3110462	Counterparties in non-EU countries not subject to NFRD disclosure obligations								
Equity instrumentsDerivativesOn demand interbank loansCash and cash related assetsOther assets (goodwill, commodities, etc.)Total assets of the GAR172,6809,3110462Central governments and supranational issuersExposures to central banksTrading bookTotal assets172,6809,3110462	Loans and advances								
DerivativesImage: constraint of the GARImage: const	Debt securities								
On demand interbank loansImage: constraint of the GAROther assets (goodwill, commodities, etc.)Image: constraint of the GARTotal assets of the GAR172,6809,3110462Assets not included in the calculation of the GARImage: constraint of the GARImage: constraint of the GARCentral governments and supranational issuersImage: constraint of the GARImage: constraint of the GARTrading bookImage: constraint of the GARImage: constraint of the GARTotal assetsImage: constraint of the GARImage: constraint of the GARCentral governments and supranational issuersImage: constraint of the GARTrading bookImage: constraint of the GARImage: constraint of the GARTotal assetsImage: constraint of the GARTotal assetsImage: constraint of the GARImage: constraint of th	Equity instruments								
Cash and cash related assetsCash and cash related assetsOther assets (goodwill, commodities, etc.)	Derivatives								
Other assets (goodwill, commodities, etc.)Iteration <th< td=""><td>On demand interbank loans</td><td></td><td></td><td></td><td></td><td></td></th<>	On demand interbank loans								
Total assets of the GAR172,6809,3110462Assets not included in the calculation of the GARCentral governments and supranational issuers	Cash and cash related assets								
Assets not included in the calculation of the GAR Image: Second seco	Other assets (goodwill, commodities, etc.)								
Central governments and supranational issuers Suprame to central banks Exposures to central banks Suprame to central banks Trading book Suprame to central banks Total assets 172,680 9,311 0 462	Total assets of the GAR	172,680	9,311	0	462	4,723			
Exposures to central banks Image: Section of the section	Assets not included in the calculation of the GAR								
Trading book Image: Comparison of the system o	Central governments and supranational issuers								
Total assets 172,680 9,311 0 462	Exposures to central banks								
	Trading book								
Off-balance-sheet exposures - Companies subject to NFRD disclosure obligations	Total assets	172,680	9,311	0	462	4,723			
	Off-balance-sheet exposures - Companies subject to NFRD disclosure obligations								
Financial guarantees 3,012 2,365 0 55	Financial guarantees	3,012	2,365	0	55	1,284			
Assets managed 120 36 0 7	Assets managed	120	36	0	7	17			
Of which: debt securities 100 25 0 0	Of which: debt securities	100	25	0	0	14			
Of which: equity instruments 20 11 0 6	Of which: equity instruments	20	11	0	6	3			

^{1.} This template will include information on loans and advances, debt securities and equity instruments in the banking book against financial companies, non-financial companies -including SMEs, housing (only residential property, home renewal loans and car loans) and local governments or municipalities (housing financing).

² The following accounting categories of financial assets must be considered: financial assets at amortised cost, financial assets at fair value with changes in other comprehensive income, investments in subsidiaries, joint ventures and associates, financial assets designated at fair value through profit or loss, and financial assets not designated for trading compulsorily measured at fair value through profit or loss, and financial assets in exchange for debt cancellation.
³ Banks with subsidiaries in non-EU countries must provide separately this information on exposure to counterparties in non-EU countries. As for exposures to non-EU countries, in spite of the additional challenges in terms of a lack of disclosure requirements for common information and methodology due to the EU taxonomy and NFRD only being applicable at the EU level, these institutions must disclose a separate EAR in relation exposures to non-EU countries, as far as possible, in the form of estimates and intervals, using approximations and explaining, exceptions and limitations, given the importance of these exposures to credit institutions with subsidiaries in non-EU countries.

⁴ As for car loans, the institutions shall only include exposures generated after the date on which the disclosure obligation starts to apply.



2. GAR: INFORMATION BY SECTOR (TURNOVER)

	Climate change r	nitigation (CCM)			Climate change a	daptation (CCA)		
Breakdown by sector - four-			SMEs and other co NFRD	SMEs and other companies not subject to NFRD		Non-financial companies (subject to NFRD)		ompanies not subject to
Breakdown by sector - four- digit level NACE (code and denomination)	Carrying amount (gross)	Carrying amount (gross)		Carrying amount (gross)		Carrying amount (gross)	
	Million of euros	Of which: environmentally sustainable (CCM)	Million of euros	Of which: environmentally sustainable (CCM)	Million of euros	Of which: environmentally sustainable (CCA)	Million of euros	Of which: environmentally sustainable (CCA)
D35.1.1 - Production of electricity	1,536	744			56	46		
H49.1.0 - Passenger rail transport, interurban	801	620			0	0		
D35.1.4 - Trade of electricity	1,875	361			0	0		
C29.1.0 - Manufacture of motor vehicles	2,990	345			0	0		
C24.1.0 - Manufacture of basic iron and steel and of ferro-alloys	381	286			0	0		
C19.2.0 - Manufacture of refined petroleum products	272	255			0	0		
D35.1.2 - Transmission of electricity	299	221			0	0		
F43.9.9 - Other specialised construction activities n.e.c.	225	164			9	1		
H52.2.3 - Service activities incidental to air transportation	388	145			0	0		
J61.9.0 - Other telecommunications activities	113	93			2	1		
C30.2.0 - Manufacture of railway locomotives and rolling stock	98	86			0	0		
D35.1.3 - Distribution of electricity	117	81			0	0		
L68.1.0 - Buying and selling of real estate for own account	550	82			0	0		
F41.1.0 - Property development	279	57			3	0		
F42.9.9 - Other civil engineering projects n.e.c.	388	55			33	1		
H49.5.0 - Transport via pipeline	57	52			0	0		
C29.3.2 - Manufacture of other parts and accessories for motor vehicles	105	46			0	0		
G45.1.1 - Sale of cars and light motor vehicles	327	44			0	0		



	Climate change n	nitigation (CCM)			Climate change adaptation (CCA)					
Breakdown by sector - four- digit level NACE (code and			SMEs and other co NFRD	ompanies not subject to	Non-financial com	panies (subject to NFRD)	SMEs and other companies not subject to NFRD			
digit level NÁCE (code and denomination)	Carrying amount (gross)		Carrying amount (gross)		Carrying amount (gross)	Carrying amount (gross)			
denomination	Million of euros	Of which: environmentally sustainable (CCM)	Million of euros	Of which: environmentally sustainable (CCM)	Million of euros	Of which: environmentally sustainable (CCA)	Million of euros	Of which: environmentally sustainable (CCA)		
F42.1.1 - Construction of roads and motorways	251	35			3	0				
C27.3.2 - Manufacture of other electronic and electric wires and cables	76	32			0	0				
G46.7.2 - Wholesale trade of metals and metallic minerals	51	30			0	0				
H52.2.9 - Other transportation support activities	148	26			0	0				
J62.0.9 - Other information technology and computer service activities	27	26			1	0				
C30.1.1 - Construction of ships and floating structures	83	25			0	0				
C17.1.1 - Manufacture of pulp	28	23			2	2				
L68.2.0 - Rental of real estate for own account	318	24			1	0				
K64.2.0 - Activities of holding companies	146	24			0	0				
E36.0.0 - Water collection, treatment and supply	696	18			0	0				
H51.2.1 - Freight air transport	96	22			0	0				
N77.1.1 - Renting and leasing of cars and light motor vehicles	931	19			1	0				
J61.2.0 - Wireless telecommunications	48	18			3	0				
D35.2.1 - Gas production	95	18			0	0				



Management	Report 2024
------------	-------------

	Climate change r	mitigation (CCM)			Climate change adaptation (CCA)				
Breakdown by sector - four-	Non-financial com	npanies (subject to NFRD)	SMEs and other co NFRD	ompanies not subject to	Non-financial companies (subject to NFRD)		SMEs and other companies not subject to NFRD		
digit level NÁCE (code and denomination)	Carrying amount ((gross)	Carrying amount (gross)		Carrying amount (gross)		Carrying amount (gross)		
	Million of euros	Of which: environmentally sustainable (CCM)	Million of euros	Of which: environmentally sustainable (CCM)	Million of euros	Of which: environmentally sustainable (CCA)	Million of euros	Of which: environmentally sustainable (CCA)	
M71.1.2 - Engineering activities and related technical consultancy	17	9			3	3			
E38.3.1 - Wreck removal	10	9			0	0			
J61.1.0 - Wired telecommunications	8	1			11	7			
C20.1.3 - Manufacture of other inorganic basic chemicals	60	8			0	0			
B8.9.9 - Other mining and quarrying n.e.c.	38	7			0	0			
F41.2.0 - Construction of buildings	40	6			0	0			
D35.2.2 - Distribution of gaseous fuels through pipelines	6	5			0	0			
H52.2.1 - Ancillary activities related to land transport	237	5			0	0			
F42.2.2 - Construction of electrical and telecommunications networks	6	5			0	0			
C28.9.5 - Manufacture of machinery for paper and paperboard production	5	4			0	0			
D35.2.3 - Gas distribution via pipelines	1,085	4			0	0			
G45.4.0 - Sale, maintenance, and repair of motorcycles and their parts and accessories	4	4			0	0			
C24.2.0 - Manufacture of tubes, pipes, hollow profiles, and their accessories, of steel	4	4			0	0			
K64.9.9 - Other financial services, except insurance and pension funding n.e.c.	25	3			0	0			
C17.1.2 - Manufacture of paper and paperboard	4	3			0	0			
C23.5.1 - Manufacture of cement	49	3			0	0			
N81.1.0 - Combined facilities support services	4	3			0	0			
F43.2.1 - Electrical installations	54	3			0	0			

Management Report 2024



	Climate change n	nitigation (CCM)			Climate change adaptation (CCA)					
Breakdown by sector - four-			SMEs and other co NFRD	ompanies not subject to	Non-financial com	panies (subject to NFRD)		ompanies not subject to		
Breakdown by sector - four- digit level NACE (code and denomination)	Carrying amount (gross)	Carrying amount (gross)		Carrying amount (gross)		Carrying amount (gross)			
denomination)	Million of euros	Of which: environmentally sustainable (CCM)	Million of euros	Of which: environmentally sustainable (CCM)	Million of euros	Of which: environmentally sustainable (CCA)	Million of euros	Of which: environmentally sustainable (CCA)		
E38.1.1 - Collection of non- hazardous waste	4	2			3	0				
C33.1.7 - Repair and maintenance of other transport equipment	2	2			0	0				
C16.2.9 - Manufacture of other wood products; manufacture of articles of cork, straw and plaiting materials	4	2			0	0				
Q86.9.0 - Other human health activities	5	2			0	0				
C22.1.1 - Manufacture of rubber tyres and tubes rebuilding and rebuilding and retreading of tires	5	2			0	0				
G47.1.1 - Retail sale in non- specialised stores, predominantly food, beverages, and tobacco	36	1			0	0				
N77.3.5 - Rental of air transport equipment	15	1			0	0				
C23.9.9 - Manufacture of other non-metallic mineral products n.e.c.	2	1			0	0				
C28.1.1 - Manufacture of engines and turbines, except those for aircraft, motor vehicles, and motorcycles	2	1			0	0				
M69.2.0 - Accounting, bookkeeping, auditing and tax consultancy activities	46	1			0	0				
J59.1.1 - Motion picture, video, and television programme production activities	2	1			1	0				
F42.1.3 - Construction of bridges and tunnels	1	1			0	0				
J62.0.2 - Computer consultancy activities	_	-			5	1				
G46.7.3 - Wholesale trade of wood, construction materials, and sanitary equipment	3	1			0	0				



	Climate change r	nitigation (CCM)			Climate change adaptation (CCA)				
Breakdown by sector - four-	Non-financial com	panies (subject to NFRD)	SMEs and other co NFRD	ompanies not subject to	Non-financial com	panies (subject to NFRD)		ompanies not subject to	
Breakdown by sector - four- digit level NACE (code and denomination)	Carrying amount (gross)	Carrying amount (gross)		Carrying amount (gross)		Carrying amount	(gross)	
denomination)	Million of euros	Of which: environmentally sustainable (CCM)	Million of euros	Of which: environmentally sustainable (CCM)	Million of euros	Of which: environmentally sustainable (CCA)	Million of euros	Of which: environmentally sustainable (CCA)	
C23.1.1 - Manufacture of flat glass	1	1			0	0			
H51.1.0 - Passenger air transport	101	1			0	0			
N82.1.1 - Combined administrative services	1	1			0	0			
H49.4.1 - Road freight transport	7	1			1	0			
F43.2.2 - Plumbing, heating, and air conditioning installation	1	0			0	0			
M70.2.2 - Other management consultancy activities	1	0			0	0			
C23.6.1 - Manufacture of concrete products for construction	2	0			0	0			
A2.1.0 - Forestry and other forestry activities	0	0			0	0			
N81.2.1 - General cleaning of buildings	2	0			0	0			
C25.2.1 - Manufacture of radiators and boilers for central heating	0	0			0	0			
C20.1.5 - Manufacture of fertilizers and nitrogen compounds	10	0			0	0			
J58.1.9 - Other publishing activities	0	0			20	0			
C33.2.0 - Installation of industrial machinery and equipment	0	0			0	0			
C30.9.2 - Manufacture of bicycles and vehicles for disabled people	1	0			0	0			
J60.2.0 - Television programming and broadcasting activities	0	0			32	0			
K65.1.2 - Other insurance, except life insurance	6	0			0	0			
l55.1.0 - Hotels and similar accommodation	765	0			0	0			



	Climate change n	nitigation (CCM)			Climate change a	daptation (CCA)		
Breakdown by sector - four-	Non-financial com	panies (subject to NFRD)	SMEs and other co NFRD	SMEs and other companies not subject to NFRD		Non-financial companies (subject to NFRD)		ompanies not subject to
Breakdown by sector - four- digit level NACE (code and	Carrying amount (gross)	Carrying amount (gross)		Carrying amount (gross)		Carrying amount (gross)	
denomination)	Million of euros	Of which: environmentally sustainable (CCM)	Million of euros	Of which: environmentally sustainable (CCM)	Million of euros	Of which: environmentally sustainable (CCA)	Million of euros	Of which: environmentally sustainable (CCA)
C27.1.2 - Manufacture of distribution and control equipment for electricity	0	0			0	0		
E38.3.2 - Material recovery from classified materials	1	0			0	0		
C20.1.4 - Manufacture of other basic organic chemicals	1	0			0	0		
C23.6.3 - Manufacture of fresh concrete	2	0			0	0		
C24.5.4 - Casting of other non- ferrous metals	4	0			0	0		
G47.1.9 - Other retail sale in non- specialised stores	0	0			0	0		
G46.3.8 - Wholesale trade of fish, crustaceans, and other food products	0	0			0	0		
G46.3.9 - Non-specialised wholesale trade of food products, beverages, and tobacco	2	0			0	0		
J62.0.1 - Computer programming activities	0	0			0	0		
C10.5.1 - Milk preparation and production of dairy products	2	0			0	0		
C25.5.0 - Forging, pressing, stamping, and roll-forming of metals metallurgy of powders	2	0			0	0		
B6.1.0 - Extraction of crude petroleum	0	0			0	0		
G47.6.1 - Retail sale of books in specialised stores	0	0			0	0		
C25.9.9 - Manufacture of other fabricated metal products n.e.c.	6	0			0	0		
C23.1.4 - Manufacture of glass fibres	0	0			0	0		

Management Report 2024



	Climate change n	nate change mitigation (CCM)			Climate change adaptation (CCA)				
Breakdown by sector - four-		panies (subject to NFRD)	SMEs and other companies not subject to NFRD		Non-financial com	panies (subject to NFRD)	SMEs and other companies not subject to NFRD		
digit level NACE (code and denomination)	Carrying amount (gross)	Carrying amount (gross)	Carrying amount (gross)	Carrying amount (gross)	
	Million of euros	Of which: environmentally sustainable (CCM)	Million of euros	Of which: environmentally sustainable (CCM)	Million of euros	Of which: environmentally sustainable (CCA)	Million of euros	Of which: environmentally sustainable (CCA)	
A1.2.1 - Vine cultivation	0	0			0	0			
B8.1.1 - Extraction of ornamental and construction stone, limestone, gypsum, chalk, and slate	0	0			0	0			
B8.1.2 - Quarrying of gravel and sand; extraction of clays and kaolin	0	0			0	0			
E38.2.1 - Treatment and disposal of non-hazardous waste	85	0			0	0			
Others	800	1			2	0			



	Water and marine resources (WTR) Circular economy (CE) Pollution (PPC)		Biodiversity and ecosystems (BIO)					
Breakdown by sector - four-digit level NACE (code and denomination)	Non-financial companies (subject to NFRD)	SMEs and other companies not subject to NFRD	Non-financial companies (subject to NFRD)	SMEs and other companies not subject to NFRD	Non-financial companies (subject to NFRD)	SMEs and other companies not subject to NFRD	Non-financial companies (subject to NFRD)	SMEs and other companies not subject to NFRD
	Carrying am	iount (gross)	Carrying am	iount (gross)	Carrying am	iount (gross)	Carrying amount (gross)	
	Million of euros		Million	of euros	Million	of euros	Million	ofeuros
D35.1.1 - Production of electricity	0		0		0		0	
H49.1.0 - Passenger rail transport, interurban	0		0		0		0	
D35.1.4 - Trade of electricity	0		0		0		0	
C29.1.0 - Manufacture of motor vehicles	0		1		0		0	
C24.1.0 - Manufacture of basic iron and steel and of ferro-alloys	0		0		0		0	
C19.2.0 - Manufacture of refined petroleum products	0		0		0		0	
D35.1.2 - Transmission of electricity	0		0		0		0	
F43.9.9 - Other specialised construction activities n.e.c.	0		0		0		0	
H52.2.3 - Service activities incidental to air transportation	0		0		0		0	
J61.9.0 - Other telecommunications activities	0		11		0		0	
C30.2.0 - Manufacture of railway locomotives and rolling stock	0		0		0		0	
D35.1.3 - Distribution of electricity	9		3		1		0	
L68.1.0 - Buying and selling of real estate for own account	0		0		0		0	
F41.1.0 - Property development	0		0		0		0	
F42.9.9 - Other civil engineering projects n.e.c.	0		0		0		0	
H49.5.0 - Transport via pipeline	0		0		0		0	
C29.3.2 - Manufacture of other parts and accessories for motor vehicles	0		4		0		0	
G45.1.1 - Sale of cars and light motor vehicles	0		1		0		0	
F42.1.1 - Construction of roads and motorways	0		1		0		0	
C27.3.2 - Manufacture of other electronic and electric wires and cables	0		0		0		0	
G46.7.2 - Wholesale trade of metals and metallic minerals	0		0		0		0	
H52.2.9 - Other transportation support activities	0		2		0		0	

Management Report 2024



Water and marine		resources (WTR) Circular economy (CE)		Pollution (PPC)		Biodiversity and ecosystems (BIO)		
Breakdown by sector - four-digit level NACE (code and denomination)	Non-financial companies (subject to NFRD)	SMEs and other companies not subject to NFRD	Non-financial companies (subject to NFRD)	SMEs and other companies not subject to NFRD	Non-financial companies (subject to NFRD)	SMEs and other companies not subject to NFRD	Non-financial companies (subject to NFRD)	SMEs and other companies not subject to NFRD
	Carrying am	iount (gross)	Carrying am	iount (gross)	Carrying amount (gross)		Carrying amount (gross)	
	Million	of euros	Million	of euros	Million	of euros	Million	ofeuros
J62.0.9 - Other information technology and computer service activities	0		60		1		0	
C30.1.1 - Construction of ships and floating structures	0		0		0		0	
C17.1.1 - Manufacture of pulp	0		0		0		0	
L68.2.0 - Rental of real estate for own account	0		3		0		0	
K64.2.0 - Activities of holding companies	0		21		0		0	
E36.0.0 - Water collection, treatment and supply	1		2		3		0	
H51.2.1 - Freight air transport	0		0		0		0	
N77.1.1 - Renting and leasing of cars and light motor vehicles	0		2		0		0	
J61.2.0 - Wireless telecommunications	0		10		0		0	
D35.2.1 - Gas production	0		0		0		0	
M71.1.2 - Engineering activities and related technical consultancy	0		1		0		0	
E38.3.1 - Wreck removal	0		0		0		0	
J61.1.0 - Wired telecommunications	0		1		0		0	
C20.1.3 - Manufacture of other inorganic basic chemicals	0		0		2		0	
B8.9.9 - Other mining and quarrying n.e.c.	0		0		0		0	
F41.2.0 - Construction of buildings	0		0		0		0	
D35.2.2 - Distribution of gaseous fuels through pipelines	0		0		0		0	
H52.2.1 - Ancillary activities related to land transport	0		0		0		0	
F42.2.2 - Construction of electrical and telecommunications networks	0		0		0		0	
C28.9.5 - Manufacture of machinery for paper and paperboard production	0		1		0		0	
D35.2.3 - Gas distribution via pipelines	0		0		0		0	
G45.4.0 - Sale, maintenance, and repair of motorcycles and their parts and accessories	0		0		0		0	



	Water and marine resources (WTR) Circular economy (CE) Po		Pollution (PPC)		Biodiversity and ecosystems (BIO)			
Breakdown by sector - four-digit level NACE (code and denomination)	Non-financial companies (subject to NFRD)	SMEs and other companies not subject to NFRD	Non-financial companies (subject to NFRD)	SMEs and other companies not subject to NFRD	Non-financial companies (subject to NFRD)	SMEs and other companies not subject to NFRD	Non-financial companies (subject to NFRD)	SMEs and other companies not subject to NFRD
	Carrying am	ount (gross)	Carrying amount (gross)		Carrying amount (gross)		Carrying amount (gross)	
	Million	of euros	Million	ofeuros	Million	of euros	Million	ofeuros
C24.2.0 - Manufacture of tubes, pipes, hollow profiles, and their accessories, of steel	0		0		0		0	
K64.9.9 - Other financial services, except insurance and pension funding n.e.c.	0		0		0		0	
C17.1.2 - Manufacture of paper and paperboard	0		0		0		0	
C23.5.1 - Manufacture of cement	0		1		0		0	
N81.1.0 - Combined facilities support services	0		0		0		0	
F43.2.1 - Electrical installations	0		0		0		0	
E38.1.1 - Collection of non-hazardous waste	0		1		0		0	
C33.1.7 - Repair and maintenance of other transport equipment	0		0		0		0	
C16.2.9 - Manufacture of other wood products; manufacture of articles of cork, straw and plaiting materials	0		0		0		0	
Q86.9.0 - Other human health activities	0		0		0		0	
C22.1.1 - Manufacture of rubber tyres and tubes rebuilding and retreading of tires	0		0		0		0	
G47.1.1 - Retail sale in non-specialised stores, predominantly food, beverages, and tobacco	0		1		0		0	
N77.3.5 - Rental of air transport equipment	0		0		0		0	
C23.9.9 - Manufacture of other non- metallic mineral products n.e.c.	0		0		0		0	
C28.1.1 - Manufacture of engines and turbines, except those for aircraft, motor vehicles, and motorcycles	0		0		0		0	
M69.2.0 - Accounting, bookkeeping, auditing and tax consultancy activities	0		0		0		0	
J59.1.1 - Motion picture, video, and television programme production activities	0		1		0		0	
F42.1.3 - Construction of bridges and tunnels	0		0		0		0	



	Water and marine	nd marine resources (WTR) Circular economy (CE) Pollution (PPC)			Biodiversity and ecosystems (BIO)			
Breakdown by sector - four-digit level NACE (code and denomination)	Non-financial companies (subject to NFRD)	SMEs and other companies not subject to NFRD	Non-financial companies (subject to NFRD)	SMEs and other companies not subject to NFRD	Non-financial companies (subject to NFRD)	SMEs and other companies not subject to NFRD	Non-financial companies (subject to NFRD)	SMEs and other companies not subject to NFRD
	Carrying am	iount (gross)	Carrying am	iount (gross)	Carrying amount (gross)		Carrying amount (gross)	
	Million of euros		Million	of euros	Million	of euros	Million	ofeuros
J62.0.2 - Computer consultancy activities	0		2		0		0	
G46.7.3 - Wholesale trade of wood, construction materials, and sanitary equipment	0		0		0		0	
C23.1.1 - Manufacture of flat glass	0		0		0		0	
H51.1.0 - Passenger air transport	0		0		0		0	
N82.1.1 - Combined administrative services	0		0		0		0	
H49.4.1 - Road transport of goods	0		0		0		0	
F43.2.2 - Plumbing, heating and air- conditioning installation	0		0		0		0	
M70.2.2 - Other management consultancy activities	0		0		0		0	
C23.6.1 - Manufacture of concrete elements for construction	0		0		0		0	
A2.1.0 - Forestry and other forestry activities	0		0		0		0	
N81.2.1 - General cleaning of buildings	0		0		0		0	
C25.2.1 - Manufacture of radiators and boilers for central heating	0		0		0		0	
C20.1.5 - Manufacture of fertilizers and nitrogen compounds	0		0		0		0	
J58.1.9 - Other publishing activities	0		0		0		0	
C33.2.0 - Installation of machinery and equipment industrial	0		0		0		0	
C30.9.2 - Manufacture of bicycles and vehicles for disabled people	0		0		0		0	
J60.2.0 - Television programming and broadcasting activities	0		0		0		0	
K65.1.2 - Insurance other than life insurance	0		0		0		0	
I55.1.0 - Hotels and similar accommodation	0		0		0		119	
C27.1.2 - Manufacture of electricity distribution and control equipment	0		0		0		0	
E38.3.2 - Recovery of already classified materials	0		0		0		0	
C20.1.4 - Manufacture of other basic organic chemical products	0		0		0		0	



	Water and marine	resources (WTR)	Circular economy (CE)	Pollution (PPC)		Biodiversity and ec	osystems (BIO)
Breakdown by sector - four-digit level NACE (code and denomination)	Non-financial companies (subject to NFRD)	SMEs and other companies not subject to NFRD	Non-financial companies (subject to NFRD)	SMEs and other companies not subject to NFRD	Non-financial companies (subject to NFRD)	SMEs and other companies not subject to NFRD	Non-financial companies (subject to NFRD)	SMEs and other companies not subject to NFRD
	Carrying am	nount (gross) Carrying am		iount (gross)	Carrying am	iount (gross)	Carrying am	ount (gross)
	Million	of euros	Million	ofeuros	Million	of euros	Million	ofeuros
C23.6.3 - Manufacture of ready-mixed concrete	0		0		0		0	
C24.5.4 - Smelting of other non-ferrous metals	0		0		0		0	
G47.1.9 - Other retail trade in non- specialized stores	0		0		0		0	
G46.3.8 - Wholesale of fish, seafood and other foodstuffs	0		0		0		0	
G46.3.9 - Non-specialized wholesale trade of foodstuffs, beverages and tobacco	0		0		0		0	
J62.0.1 - Computer programming activities	0		0		0		0	
C10.5.1 - Milk preparation and manufacture of milk derivatives	0		0		0		0	
C25.5.0 - Forging, stamping and drawing of metals; powder metallurgy	0		0		0		0	
B6.1.0 - Extraction of crude petroleum	0		0		0		0	
G47.6.1 - Retail trade of books in specialized stores	0		0		0		0	
C25.9.9 - Manufacture of other fabricated metal products n.e.c.	0		0		0		0	
C23.1.4 - Manufacture of glass fibres	0		0		0		0	
A1.2.1 - Vine cultivation	0		0		0		0	
B8.1.1 - Extraction of ornamental and construction stone, limestone, gypsum, chalk, and slate	0		0		0		0	
B8.1.2 - Quarrying of gravel and sand; extraction of clays and kaolin	0		0		0		0	
E38.2.1 - Treatment and disposal of non- hazardous waste	0		0		0		0	
Others	0		36		167		0	



	Non-financial cor	npanies (subject to NFRD)	SMEs and other companies not subject to NFRD		
Breakdown by sector - four-digit level NACE (code and denomination)	Carrying amount	(gross)	Carrying amount	(gross)	
	Million of euros	Of which: environmentally sustainable (CCM + CCA)	Million of euros	Of which: environmentally sustainable (CCM + CCA)	
D35.1.1 - Production of electricity	1,592	790			
H49.1.0 - Passenger rail transport, interurban	801	620			
D35.1.4 - Trade of electricity	1,875	361			
C29.1.0 - Manufacture of motor vehicles	2,991	345			
C24.1.0 - Manufacture of basic iron and steel and of ferro-alloys	381	286			
C19.2.0 - Manufacture of refined petroleum products	273	255			
D35.1.2 - Transmission of electricity	299	221			
F43.9.9 - Other specialised construction activities n.e.c.	235	165			
H52.2.3 - Service activities incidental to air transportation	388	145			
J61.9.0 - Other telecommunications activities	126	94			
C30.2.0 - Manufacture of railway locomotives and rolling stock	98	86			
D35.1.3 - Distribution of electricity	130	81			
L68.1.0 - Buying and selling of real estate for own account	550	82			
F41.1.0 - Property development	282	57			
F42.9.9 - Other civil engineering projects n.e.c.	421	56			
H49.5.0 - Transport via pipeline	57	52			
C29.3.2 - Manufacture of other parts and accessories for motor vehicles	109	46			
G45.1.1 - Sale of cars and light motor vehicles	328	44			
F42.1.1 - Construction of roads and motorways	254	35			
C27.3.2 - Manufacture of other electronic and electric wires and cables	76	32			
G46.7.2 - Wholesale trade of metals and metallic minerals	51	30			
H52.2.9 - Other transportation support activities	150	26			
J62.0.9 - Other information technology and computer service activities	88	26			
C30.1.1 - Construction of ships and floating structures	83	25			
C17.1.1 - Manufacture of pulp	30	25			
L68.2.0 - Rental of real estate for own account	321	24			
K64.2.0 - Activities of holding companies	168	24			
E36.0.0 - Water collection, treatment and supply	702	18			
H51.2.1 - Freight air transport	96	22			
N77.1.1 - Renting and leasing of cars and light motor vehicles	934	19			
J61.2.0 - Wireless telecommunications	61	18			
D35.2.1 - Gas production	95	18			
M71.1.2 - Engineering activities and related technical consultancy	22	11			
E38.3.1 - Wreck removal	11	9			

TOTAL



	TOTAL					
	Non-financial cor	npanies (subject to NFRD)	SMEs and other companies not subject to NFRD			
Breakdown by sector - four-digit level NACE (code and denomination)	Carrying amount		Carrying amount	(gross)		
	Million of euros	Of which: environmentally sustainable (CCM + CCA)		Of which: environmentally sustainable (CCM + CCA)		
J61.1.0 - Wired telecommunications	20	8				
C20.1.3 - Manufacture of other inorganic basic chemicals	61	8				
B8.9.9 - Other mining and quarrying n.e.c.	38	7				
F41.2.0 - Construction of buildings	41	6				
D35.2.2 - Distribution of gaseous fuels through pipelines	6	5				
H52.2.1 - Ancillary activities related to land transport	237	5				
F42.2.2 - Construction of electrical and telecommunications networks	6	5				
C28.9.5 - Manufacture of machinery for paper and paperboard production	6	4				
D35.2.3 - Gas distribution via pipelines	1,085	4				
G45.4.0 - Sale, maintenance, and repair of motorcycles and their parts and accessories	5	4				
C24.2.0 - Manufacture of tubes, pipes, hollow profiles, and their accessories, of steel	4	4				
K64.9.9 - Other financial services, except insurance and pension funding n.e.c.	25	3				
C17.1.2 - Manufacture of paper and paperboard	4	3				
C23.5.1 - Manufacture of cement	50	3				
N81.1.0 - Combined facilities support services	4	3				
F43.2.1 - Electrical installations	54	3				
E38.1.1 - Collection of non-hazardous waste	8	2				
C33.1.7 - Repair and maintenance of other transport equipment	2	2				
C16.2.9 - Manufacture of other wood products; manufacture of articles of cork, straw and plaiting materials	4	2				
Q86.9.0 - Other human health activities	5	2				
C22.1.1 - Manufacture of rubber tyres and tubes rebuilding and retreading of tires	5	2				
G47.1.1 - Retail sale in non-specialised stores, predominantly food, beverages, and tobacco	37	1				
N77.3.5 - Rental of air transport equipment	15	1				
C23.9.9 - Manufacture of other non-metallic mineral products n.e.c.	2	1				
C28.1.1 - Manufacture of engines and turbines, except those for aircraft, motor vehicles, and motorcycles	2	1				
M69.2.0 - Accounting, bookkeeping, auditing and tax consultancy activities	47	1				
J59.1.1 - Motion picture, video, and television programme production activities	4	1				
F42.1.3 - Construction of bridges and tunnels	1	1				
J62.0.2 - Computer consultancy activities	8	1				
G46.7.3 - Wholesale trade of wood, construction materials, and sanitary equipment	3	1				
C23.1.1 - Manufacture of flat glass	1	1				
H51.1.0 - Passenger air transport	101	1				
N82.1.1 - Combined administrative services	1	1				
H49.4.1 - Road freight transport	8	1				



	TOTAL					
	Non-financial cor	npanies (subject to NFRD)	SMEs and other companies not subject to NFRD			
Breakdown by sector - four-digit level NACE (code and denomination)	Carrying amount	(gross)	Carrying amount (gross)			
	Million of euros	Of which: environmentally sustainable (CCM + CCA)	Million of euros	Of which: environmentally sustainable (CCM + CCA)		
F43.2.2 - Plumbing, heating, and air conditioning installation	1	0				
M70.2.2 - Other management consultancy activities	1	0				
C23.6.1 - Manufacture of concrete products for construction	2	0				
A2.1.0 - Forestry and other forestry activities	0	0				
N81.2.1 - General cleaning of buildings	2	0				
C25.2.1 - Manufacture of radiators and boilers for central heating	0	0				
C20.1.5 - Manufacture of fertilizers and nitrogen compounds	10	0				
J58.1.9 - Other publishing activities	20	0				
C33.2.0 - Installation of industrial machinery and equipment	0	0				
C30.9.2 - Manufacture of bicycles and vehicles for disabled people	1	0				
J60.2.0 - Television programming and broadcasting activities	32	0				
K65.1.2 - Other insurance, except life insurance	6	0				
I55.1.0 - Hotels and similar accommodation	884	0				
C27.1.2 - Manufacture of distribution and control equipment for electricity	0	0				
E38.3.2 - Material recovery from classified materials	1	0				
C20.1.4 - Manufacture of other basic organic chemicals	1	0				
C23.6.3 - Manufacture of fresh concrete	2	0				
C24.5.4 - Casting of other non-ferrous metals	4	0				
G47.1.9 - Other retail sale in non-specialised stores	0	0				
G46.3.8 - Wholesale trade of fish, crustaceans, and other food products	0	0				
G46.3.9 - Non-specialised wholesale trade of food products, beverages, and tobacco	2	0				
J62.0.1 - Computer programming activities	0	0				
C10.5.1 - Milk preparation and production of dairy products	2	0				
C25.5.0 - Forging, pressing, stamping, and roll-forming of metals metallurgy of powders	2	0				
B6.1.0 - Extraction of crude petroleum	0	0				
G47.6.1 - Retail sale of books in specialised stores	0	0				
C25.9.9 - Manufacture of other fabricated metal products n.e.c.	6	0				
C23.1.4 - Manufacture of glass fibres	0	0				
A1.2.1 - Vine cultivation	0	0				
B8.1.1 - Extraction of ornamental and construction stone, limestone, gypsum, chalk, and slate	0	0				
B8.1.2 - Quarrying of gravel and sand; extraction of clays and kaolin	0	0				
E38.2.1 - Treatment and disposal of non-hazardous waste	86	0				
Others	1,005	1				



2. GAR: INFORMATION BY SECTOR (CAPEX)

Climate change mitigation (CCM)

	Non-financial companies (subject to NFRD) SMEs and other companies not subje			
Breakdown by sector - four-digit level NACE (code and denomination)	Carrying amount (gross)	Carrying amount (gross)
	Million of euros	Of which: environmentally sustainable (CCM)	Million of euros	Of which: environmentally sustainable (CCM)
D35.1.4 - Trade of electricity	2,631	1,216		
D35.1.1 - Production of electricity	1,878	1,136		
C29.1.0 - Manufacture of motor vehicles	3,208	990		
H49.1.0 - Passenger rail transport, interurban	804	621		
D35.1.2 - Transmission of electricity	444	374		
C24.1.0 - Manufacture of basic iron and steel and of ferro-alloys	377	311		
C16.2.9 - Manufacture of other wood products; manufacture of articles of cork, straw and plaiting materials	288	287		
F43.9.9 - Other specialised construction activities n.e.c.	298	254		
C13.9.1 - Manufacture of knitted fabrics	115	113		
D35.1.3 - Distribution of electricity	201	178		
C29.3.2 - Manufacture of other parts and accessories for motor vehicles	219	110		
L68.1.0 - Buying and selling of real estate for own account	531	114		
J61.9.0 - Other telecommunications activities	108	93		
F41.1.0 - Property development	307	91		
G45.1.1 - Sale of cars and light motor vehicles	330	78		
G47.1.1 - Retail sale in non-specialised stores, predominantly food, beverages, and tobacco	243	78		
C30.2.0 - Manufacture of railway locomotives and rolling stock	98	77		
C27.3.2 - Manufacture of other electronic and electric wires and cables	97	71		
F42.9.9 - Other civil engineering projects n.e.c.	224	69		
H52.2.3 - Service activities incidental to air transportation	218	65		
H49.5.0 - Transport via pipeline	110	58		
C19.2.0 - Manufacture of refined petroleum products	82	57		
H51.2.1 - Freight air transport	135	44		
N77.1.1 - Renting and leasing of cars and light motor vehicles	969	39		
H49.3.9 - Other types of land passenger transport n.e.c.	28	18		
G46.7.2 - Wholesale trade of metals and metallic minerals	48	32		
C20.1.3 - Manufacture of other inorganic basic chemicals	116	26		
D35.2.3 - Gas distribution via pipelines	1,112	30		
K64.2.0 - Activities of holding companies	147	26		
L68.2.0 - Rental of real estate for own account	316	25		
C17.1.2 - Manufacture of paper and paperboard	27	26		
F42.1.1 - Construction of roads and motorways	175	25		
J62.0.9 - Other information technology and computer service activities	27	25		
E36.0.0 - Water collection, treatment and supply	704	18		



	Climate change integation (CCM)					
	Non-financial com	panies (subject to NFRD)	SMEs and other companies not subject to NFRD Carrying amount (gross)			
Breakdown by sector - four-digit level NACE (code and denomination)	Carrying amount (g	gross)				
	Million of euros	Of which: environmentally sustainable (CCM)	Million of euros	Of which: environmentally sustainable (CCM)		
H52.2.9 - Other transportation support activities	142	20				
C17.1.1 - Manufacture of pulp	19	17				
D35.2.1 - Gas production	50	16				
B8.9.1 - Extraction of minerals for chemical products and fertilizers	16	16				
G45.3.1 - Wholesale trade of motor vehicle parts and accessories	21	14				
C30.1.1 - Construction of ships and floating structures	55	13				
C20.5.9 - Manufacture of other chemical products n.e.c.	16	11				
E38.3.1 - Wreck removal	12	9				
C23.5.1 - Manufacture of cement	48	8				
G46.3.8 - Wholesale trade of fish, crustaceans, and other food products	50	8				
H53.2.0 - Other postal and courier activities	55	7				
M71.1.2 - Engineering activities and related technical consultancy	17	7				
D35.2.2 - Distribution of gaseous fuels through pipelines	12	7				
C13.1.0 - Preparation and spinning of textile fibres	9	6				
G45.4.0 - Sale, maintenance, and repair of motorcycles and their parts and accessories	6	6				
J61.2.0 - Wireless telecommunications	20	6				
K64.9.9 - Other financial services, except insurance and pension funding n.e.c.	25	6				
B8.9.9 - Other mining and quarrying n.e.c.	19	6				
J60.2.0 - Television programming and broadcasting activities	3	3				
C23.9.9 - Manufacture of other non-metallic mineral products n.e.c.	5	5				
F42.2.2 - Construction of electrical and telecommunications networks	5	5				
N81.1.0 - Combined facilities support services	5	5				
G47.1.9 - Other retail sale in non-specialised stores	59	4				
H52.2.1 - Ancillary activities related to land transport	223	4				
E38.1.1 - Collection of non-hazardous waste	4	4				
F41.2.0 - Construction of buildings	10	3				
F43.2.1 - Electrical installations	54	3				
F42.1.3 - Construction of bridges and tunnels	4	2				
C28.9.5 - Manufacture of machinery for paper and paperboard production	3	2				
H51.1.0 - Passenger air transport	96	2				
C22.1.1 - Manufacture of rubber tyres and tubes rebuilding and retreading of tires	6	2				
C33.1.7 - Repair and maintenance of other transport equipment	2	2				
C24.2.0 - Manufacture of tubes, pipes, hollow profiles, and their accessories, of steel	2	2				
G46.7.3 - Wholesale trade of wood, construction materials, and sanitary equipment	4	2				

Climate change mitigation (CCM)



	Non-financial com	panies (subject to NFRD)	SMEs and other companies not subject to NFRD		
Breakdown by sector - four-digit level NACE (code and denomination)	Carrying amount (gross)	Carrying amount (gross)		
	Million of euros	Of which: environmentally sustainable (CCM)	Million of euros	Of which: environmentally sustainable (CCM)	
28.1.1 - Manufacture of engines and turbines, except those for aircraft, motor vehicles, and motorcycles	2	2			
77.3.5 - Rental of air transport equipment	15	2			
8.1.9 - Other publishing activities	12	2			
46.7.1 - Wholesale trade of solid, liquid, and gaseous fuels and related products	109	1			
20.1.5 - Manufacture of fertilizers and nitrogen compounds	84	1			
69.2.0 - Accounting, bookkeeping, auditing and tax consultancy activities	47	1			
47.6.1 - Retail sale of books in specialised stores	10	1			
7.5.1 - Manufacture of domestic appliances	7	1			
30.3.0 - Aircraft and spacecraft construction and machinery	4	1			
23.1.1 - Manufacture of flat glass	1	1			
2.1.2 - Construction of surface and underground railway tracks	11	0			
46.1.2 - Intermediaries in the wholesale trade of fuels, minerals, metals, and industrial chemicals	1	1			
2.1.0 - Forestry and other forestry activities	1	1			
47.7.1 - Retail sale of clothing in specialised stores	41	1			
46.4.1 - Wholesale trade of textiles	1	1			
46.6.3 - Wholesale trade of machinery for mining, construction, and civil engineering	7	1			
74.9.0 - Other professional, scientific, and technical activities n.e.c.	12	1			
49.3.1 - Urban and suburban land passenger transport	73	1			
32.1.1 - Combined administrative services	1	1			
3.2.2 - Plumbing, heating, and air conditioning installation	1	0			
1.1.0 - Wired telecommunications	4	0			
70.2.2 - Other management consultancy activities	1	1			
49.4.1 - Road freight transport	7	0			
.2.3 - Cultivation of citrus fruits	5	0			
20.1.4 - Manufacture of other basic organic chemicals	2	0			
9.1.1 - Motion picture, video, and television programme production activities	1	0			
23.6.1 - Manufacture of concrete products for construction	2	0			
46.4.6 - Wholesale trade of pharmaceutical products	3	0			
5.1.0 - Hotels and similar accommodation	782	0			
21.2.0 - Manufacture of pharmaceutical specialties	33	0			
2.0.2 - Computer consultancy activities	0	0			
	0				
46.3.9 - Non-specialised wholesale trade of food products, beverages, and tobacco	13	0			

Climate change mitigation (CCM)



	Climate change a	daptation (CCA)			
	Non-financial com	panies (subject to NFRD)	SMEs and other co NFRD	mpanies not subject to	
Breakdown by sector - four-digit level NACE (code and denomination)	Carrying amount (gross)	Carrying amount (gross)		
	Million of euros	Of which: environmentally sustainable (CCA)	Million of euros	Of which: environmentally sustainable (CCA)	
D35.1.4 - Trade of electricity	0	0			
D35.1.1 - Production of electricity	3	0			
C29.1.0 - Manufacture of motor vehicles	0	0			
H49.1.0 - Passenger rail transport, interurban	0	0			
D35.1.2 - Transmission of electricity	0	0			
C24.1.0 - Manufacture of basic iron and steel and of ferro-alloys	0	0			
C16.2.9 - Manufacture of other wood products; manufacture of articles of cork, straw and plaiting materials	0	0			
F43.9.9 - Other specialised construction activities n.e.c.	1	0			
C13.9.1 - Manufacture of knitted fabrics	88	87			
D35.1.3 - Distribution of electricity	0	0			
C29.3.2 - Manufacture of other parts and accessories for motor vehicles	48	48			
L68.1.0 - Buying and selling of real estate for own account	0	0			
J61.9.0 - Other telecommunications activities	0	0			
F41.1.0 - Property development	0	0			
G45.1.1 - Sale of cars and light motor vehicles	0	0			
G47.1.1 - Retail sale in non-specialised stores, predominantly food, beverages, and tobacco	0	0			
C30.2.0 - Manufacture of railway locomotives and rolling stock	0	0			
C27.3.2 - Manufacture of other electronic and electric wires and cables	0	0			
F42.9.9 - Other civil engineering projects n.e.c.	52	2			
H52.2.3 - Service activities incidental to air transportation	0	0			
H49.5.0 - Transport via pipeline	0	0			
C19.2.0 - Manufacture of refined petroleum products	0	0			
H51.2.1 - Freight air transport	0	0			
N77.1.1 - Renting and leasing of cars and light motor vehicles	2	1			
H49.3.9 - Other types of land passenger transport n.e.c.	43	14			
G46.7.2 - Wholesale trade of metals and metallic minerals	0	0			
C20.1.3 - Manufacture of other inorganic basic chemicals	6	5			
D35.2.3 - Gas distribution via pipelines	0	0			
K64.2.0 - Activities of holding companies	0	0			
L68.2.0 - Rental of real estate for own account	2	1			
C17.1.2 - Manufacture of paper and paperboard	0	0			
F42.1.1 - Construction of roads and motorways	0	0			
J62.0.9 - Other information technology and computer service activities	0	0			
E36.0.0 - Water collection, treatment and supply	2	0			



	Climate change adaptation (CCA)					
	Non-financial com	panies (subject to NFRD)	SMEs and other companies not subject to NFRD			
Breakdown by sector - four-digit level NACE (code and denomination)	Carrying amount (gross)	Carrying amount (gross)			
	Million of euros	Of which: environmentally sustainable (CCA)	Million of euros	Of which: environmentally sustainable (CCA)		
H52.2.9 - Other transportation support activities	4	0				
C17.1.1 - Manufacture of pulp	0	0				
D35.2.1 - Gas production	0	0				
B8.9.1 - Extraction of minerals for chemical products and fertilizers	0	0				
G45.3.1 - Wholesale trade of motor vehicle parts and accessories	0	0				
C30.1.1 - Construction of ships and floating structures	0	0				
C20.5.9 - Manufacture of other chemical products n.e.c.	0	0				
E38.3.1 - Wreck removal	0	0				
C23.5.1 - Manufacture of cement	0	0				
G46.3.8 - Wholesale trade of fish, crustaceans, and other food products	21	0				
H53.2.0 - Other postal and courier activities	0	0				
M71.1.2 - Engineering activities and related technical consultancy	0	0				
D35.2.2 - Distribution of gaseous fuels through pipelines	0	0				
C13.1.0 - Preparation and spinning of textile fibres	0	0				
G45.4.0 - Sale, maintenance, and repair of motorcycles and their parts and accessories	0	0				
J61.2.0 - Wireless telecommunications	6	0				
K64.9.9 - Other financial services, except insurance and pension funding n.e.c.	0	0				
B8.9.9 - Other mining and quarrying n.e.c.	0	0				
J60.2.0 - Television programming and broadcasting activities	24	3				
C23.9.9 - Manufacture of other non-metallic mineral products n.e.c.	0	0				
F42.2.2 - Construction of electrical and telecommunications networks	0	0				
N81.1.0 - Combined facilities support services	0	0				
G47.1.9 - Other retail sale in non-specialised stores	0	0				
H52.2.1 - Ancillary activities related to land transport	0	0				
E38.1.1 - Collection of non-hazardous waste	0	0				
F41.2.0 - Construction of buildings	0	0				
F43.2.1 - Electrical installations	0	0				
F42.1.3 - Construction of bridges and tunnels	0	0				
C28.9.5 - Manufacture of machinery for paper and paperboard production	0	0				
H51.1.0 - Passenger air transport	0	0				
C22.1.1 - Manufacture of rubber tyres and tubes rebuilding and retreading of tires	0	0				
C33.1.7 - Repair and maintenance of other transport equipment	0	0				
C24.2.0 - Manufacture of tubes, pipes, hollow profiles, and their accessories, of steel	0	0				
G46.7.3 - Wholesale trade of wood, construction materials, and sanitary equipment	0	0				



	Climate change adaptation (CCA)				
	Non-financial com	panies (subject to NFRD)	SMEs and other companies not subject to NFRD		
Breakdown by sector - four-digit level NACE (code and denomination)	Carrying amount (gross)	Carrying amount (gross)	
	Million of euros	Of which: environmentally sustainable (CCA)	Million of euros	Of which: environmentally sustainable (CCA)	
C28.1.1 - Manufacture of engines and turbines, except those for aircraft, motor vehicles, and motorcycles	0	0			
N77.3.5 - Rental of air transport equipment	0	0			
J58.1.9 - Other publishing activities	0	0			
G46.7.1 - Wholesale trade of solid, liquid, and gaseous fuels and related products	0	0			
C20.1.5 - Manufacture of fertilizers and nitrogen compounds	0	0			
M69.2.0 - Accounting, bookkeeping, auditing and tax consultancy activities	0	0			
G47.6.1 - Retail sale of books in specialised stores	8	0			
C27.5.1 - Manufacture of domestic appliances	0	0			
C30.3.0 - Aircraft and spacecraft construction and machinery	0	0			
C23.1.1 - Manufacture of flat glass	0	0			
F42.1.2 - Construction of surface and underground railway tracks	1	1			
G46.1.2 - Intermediaries in the wholesale trade of fuels, minerals, metals, and industrial chemicals	0	0			
A2.1.0 - Forestry and other forestry activities	0	0			
G47.7.1 - Retail sale of clothing in specialised stores	0	0			
G46.4.1 - Wholesale trade of textiles	0	0			
G46.6.3 - Wholesale trade of machinery for mining, construction, and civil engineering	0	0			
M74.9.0 - Other professional, scientific, and technical activities n.e.c.	0	0			
H49.3.1 - Urban and suburban land passenger transport	20	0			
N82.1.1 - Combined administrative services	0	0			
F43.2.2 - Plumbing, heating, and air conditioning installation	0	0			
J61.1.0 - Wired telecommunications	0	0			
M70.2.2 - Other management consultancy activities	0	0			
H49.4.1 - Road freight transport	0	0			
A1.2.3 - Cultivation of citrus fruits	2	0			
C20.1.4 - Manufacture of other basic organic chemicals	0	0			
J59.1.1 - Motion picture, video, and television programme production activities	0	0			
C23.6.1 - Manufacture of concrete products for construction	0	0			
G46.4.6 - Wholesale trade of pharmaceutical products	0	0			
I55.1.0 - Hotels and similar accommodation	0	0			
C21.2.0 - Manufacture of pharmaceutical specialties	0	0			
J62.0.2 - Computer consultancy activities	7	0			
G46.3.9 - Non-specialised wholesale trade of food products, beverages, and tobacco	0	0			
Others	4	0			

Climate change adaptation (CCA)



	Water and marine	resources (WTR)	Circular economy (CE)	Pollution (PPC)		Biodiversity and ec	osystems (BIO)
Breakdown by sector - four-digit level NACE (code and denomination)	Non-financial companies (subject to NFRD)	SMEs and other companies not subject to NFRD	Non-financial companies (subject to NFRD)	SMEs and other companies not subject to NFRD	Non-financial companies (subject to NFRD)	SMEs and other companies not subject to NFRD	Non-financial companies (subject to NFRD)	SMEs and other companies not subject to NFRD
	Carrying am	iount (gross)	Carrying am	iount (gross)	Carrying an	ount (gross)	Carrying am	ount (gross)
	Million	of euros						
D35.1.4 - Trade of electricity	0		0		0		0	
D35.1.1 - Production of electricity	0		2		0		0	
C29.1.0 - Manufacture of motor vehicles	0		0		0		0	
H49.1.0 - Passenger rail transport, interurban	0		0		0		0	
D35.1.2 - Transmission of electricity	0		0		1		0	
C24.1.0 - Manufacture of basic iron and steel and of ferro-alloys	0		0		0		0	
C16.2.9 - Manufacture of other wood products; manufacture of articles of cork, straw and plaiting materials	0		0		0		0	
F43.9.9 - Other specialised construction activities n.e.c.	1		0		0		0	
C13.9.1 - Manufacture of knitted fabrics	0		0		0		0	
D35.1.3 - Distribution of electricity	34		6		2		0	
C29.3.2 - Manufacture of other parts and accessories for motor vehicles	0		0		0		0	
L68.1.0 - Buying and selling of real estate for own account	0		3		0		0	
J61.9.0 - Other telecommunications activities	0		39		0		0	
F41.1.0 - Property development	0		0		0		0	
G45.1.1 - Sale of cars and light motor vehicles	0		0		0		0	
G47.1.1 - Retail sale in non-specialised stores, predominantly food, beverages, and tobacco	0		1		0		0	
C30.2.0 - Manufacture of railway locomotives and rolling stock	0		0		0		0	
C27.3.2 - Manufacture of other electronic and electric wires and cables	0		0		0		0	
F42.9.9 - Other civil engineering projects n.e.c.	0		0		0		0	
H52.2.3 - Service activities incidental to air transportation	1		12		0		0	
H49.5.0 - Transport via pipeline	0		0		0		0	
C19.2.0 - Manufacture of refined petroleum products	0		0		0		0	
H51.2.1 - Freight air transport	0		0		0		0	



	Water and marine	resources (WTR)	Circular economy (CE)	Pollution (PPC)		Biodiversity and ec	osystems (BIO)
Breakdown by sector - four-digit level NACE (code and denomination)	Non-financial companies (subject to NFRD)	SMEs and other companies not subject to NFRD	Non-financial companies (subject to NFRD)	SMEs and other companies not subject to NFRD	Non-financial companies (subject to NFRD)	SMEs and other companies not subject to NFRD	Non-financial companies (subject to NFRD)	SMEs and other companies not subject to NFRD
	Carrying am	iount (gross)	Carrying am	iount (gross)	Carrying am	ount (gross)	Carrying am	iount (gross)
	Million	of euros	Million	ofeuros	Million	of euros	Million	of euros
N77.1.1 - Renting and leasing of cars and light motor vehicles	0		0		0		0	
H49.3.9 - Other types of land passenger transport n.e.c.	0		0		0		0	
G46.7.2 - Wholesale trade of metals and metallic minerals	0		0		0		0	
C20.1.3 - Manufacture of other inorganic basic chemicals	0		0		0		0	
D35.2.3 - Gas distribution via pipelines	0		0		0		0	
K64.2.0 - Activities of holding companies	0		17		0		0	
L68.2.0 - Rental of real estate for own account	0		2		0		0	
C17.1.2 - Manufacture of paper and paperboard	0		0		0		0	
F42.1.1 - Construction of roads and motorways	1		0		0		0	
J62.0.9 - Other information technology and computer service activities	0		61		1		0	
E36.0.0 - Water collection, treatment and supply	0		4		4		0	
H52.2.9 - Other transportation support activities	0		7		0		0	
C17.1.1 - Manufacture of pulp	0		5		0		0	
D35.2.1 - Gas production	0		0		0		0	
B8.9.1 - Extraction of minerals for chemical products and fertilizers	0		0		0		0	
G45.3.1 - Wholesale trade of motor vehicle parts and accessories	0		0		0		0	
C30.1.1 - Construction of ships and floating structures	0		0		0		0	
C20.5.9 - Manufacture of other chemical products n.e.c.	0		0		0		0	
E38.3.1 - Wreck removal	0		0		0		0	
C23.5.1 - Manufacture of cement	0		1		0		0	
G46.3.8 - Wholesale trade of fish, crustaceans, and other food products	0		4		0		0	



	Water and marine	resources (WTR)	Circular economy (CE)	Pollution (PPC)		Biodiversity and ecosystems (BIO)	
Breakdown by sector - four-digit level NACE (code and denomination)	Non-financial companies (subject to NFRD)	SMEs and other companies not subject to NFRD	Non-financial companies (subject to NFRD)	SMEs and other companies not subject to NFRD	Non-financial companies (subject to NFRD)	SMEs and other companies not subject to NFRD	Non-financial companies (subject to NFRD)	SMEs and other companies not subject to NFRD
	Carrying am	iount (gross)	Carrying am	ount (gross)	Carrying am	iount (gross)	Carrying am	iount (gross)
	Million	of euros	Million	ofeuros	Million	ofeuros	Million	ofeuros
H53.2.0 - Other postal and courier activities	0		0		0		0	
M71.1.2 - Engineering activities and related technical consultancy	0		0		0		0	
D35.2.2 - Distribution of gaseous fuels through pipelines	0		0		0		0	
C13.1.0 - Preparation and spinning of textile fibres	0		0		0		0	
G45.4.0 - Sale, maintenance, and repair of motorcycles and their parts and accessories	0		0		0		0	
J61.2.0 - Wireless telecommunications	0		21		0		0	
K64.9.9 - Other financial services, except insurance and pension funding n.e.c.	0		0		0		0	
B8.9.9 - Other mining and quarrying n.e.c.	0		0		0		0	
J60.2.0 - Television programming and broadcasting activities	0		0		0		0	
C23.9.9 - Manufacture of other non- metallic mineral products n.e.c.	0		0		0		0	
F42.2.2 - Construction of electrical and telecommunications networks	0		0		0		0	
N81.1.0 - Combined facilities support services	0		0		0		0	
G47.1.9 - Other retail sale in non- specialised stores	0		0		0		0	
H52.2.1 - Ancillary activities related to land transport	0		6		0		0	
E38.1.1 - Collection of non-hazardous waste	0		0		0		0	
F41.2.0 - Construction of buildings	0		0		0		0	
F43.2.1 - Electrical installations	0		0		0		0	
F42.1.3 - Construction of bridges and tunnels	0		0		0		0	
C28.9.5 - Manufacture of machinery for paper and paperboard production	0		1		0		0	
H51.1.0 - Passenger air transport	0		0		0		0	



	Water and marine	resources (WTR)	Circular economy (CE)	Pollution (PPC)		Biodiversity and ecosystems (BIO)		
Breakdown by sector - four-digit level NACE (code and denomination)	Non-financial companies (subject to NFRD)	SMEs and other companies not subject to NFRD	Non-financial companies (subject to NFRD)	SMEs and other companies not subject to NFRD	Non-financial companies (subject to NFRD)	SMEs and other companies not subject to NFRD	Non-financial companies (subject to NFRD)	SMEs and other companies not subject to NFRD	
	Carrying am	iount (gross)	Carrying am	iount (gross)	Carrying am	nount (gross)	Carrying amount (gross)		
	Million	of euros	Million	ofeuros	Million	of euros	Million	ofeuros	
C22.1.1 - Manufacture of rubber tyres and tubes rebuilding and retreading of tires	0		0		0		0		
C33.1.7 - Repair and maintenance of other transport equipment	0		0		0		0		
C24.2.0 - Manufacture of tubes, pipes, hollow profiles, and their accessories, of steel	0		0		0		0		
G46.7.3 - Wholesale trade of wood, construction materials, and sanitary equipment	0		1		0		0		
C28.1.1 - Manufacture of engines and turbines, except those for aircraft, motor vehicles, and motorcycles	0		0		0		0		
N77.3.5 - Rental of air transport equipment	0		0		0		0		
J58.1.9 - Other publishing activities	0		0		0		0		
G46.7.1 - Wholesale trade of solid, liquid, and gaseous fuels and related products	0		0		0		0		
C20.1.5 - Manufacture of fertilizers and nitrogen compounds	0		0		0		0		
M69.2.0 - Accounting, bookkeeping, auditing and tax consultancy activities	0		0		0		0		
G47.6.1 - Retail sale of books in specialised stores	0		0		0		0		
C27.5.1 - Manufacture of domestic appliances	0		0		0		0		
C30.3.0 - Aircraft and spacecraft construction and machinery	0		0		0		0		
C23.1.1 - Manufacture of flat glass	0		0		0		0		
F42.1.2 - Construction of surface and underground railway tracks	0		0		0		0		
G46.1.2 - Intermediaries in the wholesale trade of fuels, minerals, metals, and industrial chemicals	0		0		0		0		
A2.1.0 - Forestry and other forestry activities	0		0		0		0		
G47.7.1 - Retail sale of clothing in specialised stores	0		0		0		0		

Management Report 2024



	Water and marine	resources (WTR)	Circular economy (CE)	Pollution (PPC)		Biodiversity and ec	osystems (BIO)
Breakdown by sector - four-digit level NACE (code and denomination)	Non-financial companies (subject to NFRD)	SMEs and other companies not subject to NFRD	Non-financial companies (subject to NFRD)	SMEs and other companies not subject to NFRD	Non-financial companies (subject to NFRD)	SMEs and other companies not subject to NFRD	Non-financial companies (subject to NFRD)	SMEs and other companies not subject to NFRD
	Carrying am	iount (gross)	Carrying am	ount (gross)	Carrying am	iount (gross)	Carrying am	ount (gross)
	Million	of euros	Million	ofeuros	Million	of euros	Million	ofeuros
G46.4.1 - Wholesale trade of textiles	0		0		0		0	
G46.6.3 - Wholesale trade of machinery for mining, construction, and civil engineering	0		0		0		0	
M74.9.0 - Other professional, scientific, and technical activities n.e.c.	0		0		0		0	
H49.3.1 - Urban and suburban land passenger transport	0		0		0		0	
N82.1.1 - Combined administrative services	0		0		0		0	
F43.2.2 - Plumbing, heating, and air conditioning installation	0		0		0		0	
J61.1.0 - Wired telecommunications	0		4		0		0	
M70.2.2 - Other management consultancy activities	0		0		0		0	
H49.4.1 - Road freight transport	0		0		0		0	
A1.2.3 - Cultivation of citrus fruits	0		0		0		0	
C20.1.4 - Manufacture of other basic organic chemicals	0		0		0		0	
J59.1.1 - Motion picture, video, and television programme production activities	0		1		0		0	
C23.6.1 - Manufacture of concrete products for construction	0		0		0		0	
G46.4.6 - Wholesale trade of pharmaceutical products	0		0		0		0	
I55.1.0 - Hotels and similar accommodation	0		0		0		127	
C21.2.0 - Manufacture of pharmaceutical specialties	0		8		44		0	
J62.0.2 - Computer consultancy activities	0		1		0		0	
G46.3.9 - Non-specialised wholesale trade of food products, beverages, and tobacco	0		0		0		0	
Others	0		31		19		0	



	Non-financial cor	npanies (subject to NFRD)	SMEs and other c NFRD	ompanies not subject to	
Breakdown by sector - four-digit level NACE (code and denomination)	Carrying amount	(gross)	Carrying amount	Carrying amount (gross)	
	Million of euros	Of which: environmentally sustainable (CCM + CCA)	Million of euros	Of which: environmentally sustainable (CCM + CCA)	
D35.1.4 - Trade of electricity	2,631	1,216			
D35.1.1 - Production of electricity	1,883	1,136			
C29.1.0 - Manufacture of motor vehicles	3,208	990			
H49.1.0 - Passenger rail transport, interurban	804	621			
D35.1.2 - Transmission of electricity	445	374			
C24.1.0 - Manufacture of basic iron and steel and of ferro-alloys	377	311			
C16.2.9 - Manufacture of other wood products; manufacture of articles of cork, straw and plaiting materials	288	287			
F43.9.9 - Other specialised construction activities n.e.c.	300	255			
C13.9.1 - Manufacture of knitted fabrics	204	200			
D35.1.3 - Distribution of electricity	244	178			
C29.3.2 - Manufacture of other parts and accessories for motor vehicles	267	158			
L68.1.0 - Buying and selling of real estate for own account	534	114			
J61.9.0 - Other telecommunications activities	148	93			
F41.1.0 - Property development	307	91			
G45.1.1 - Sale of cars and light motor vehicles	330	78			
G47.1.1 - Retail sale in non-specialised stores, predominantly food, beverages, and tobacco	244	78			
C30.2.0 - Manufacture of railway locomotives and rolling stock	98	77			
C27.3.2 - Manufacture of other electronic and electric wires and cables	97	71			
F42.9.9 - Other civil engineering projects n.e.c.	275	70			
H52.2.3 - Service activities incidental to air transportation	230	65			
H49.5.0 - Transport via pipeline	110	58			
C19.2.0 - Manufacture of refined petroleum products	82	58			
H51.2.1 - Freight air transport	135	44			
N77.1.1 - Renting and leasing of cars and light motor vehicles	972	40			
H49.3.9 - Other types of land passenger transport n.e.c.	71	32			
G46.7.2 - Wholesale trade of metals and metallic minerals	48	32			
C20.1.3 - Manufacture of other inorganic basic chemicals	122	31			
D35.2.3 - Gas distribution via pipelines	1,112	30			
K64.2.0 - Activities of holding companies	165	26			
L68.2.0 - Rental of real estate for own account	320	26			
C17.1.2 - Manufacture of paper and paperboard	27	26			
F42.1.1 - Construction of roads and motorways	176	25			
J62.0.9 - Other information technology and computer service activities	88	25			
E36.0.0 - Water collection, treatment and supply	715	18			

TOTAL



	TOTAL				
	Non-financial cor	npanies (subject to NFRD)	SMEs and other companies not subject to NFRD		
Breakdown by sector - four-digit level NACE (code and denomination)	Carrying amount	(gross)	Carrying amount	(gross)	
	Million of euros	Of which: environmentally sustainable (CCM + CCA)	Million of euros	Of which: environmentally sustainable (CCM + CCA)	
H52.2.9 - Other transportation support activities	153	20			
C17.1.1 - Manufacture of pulp	25	17			
D35.2.1 - Gas production	50	16			
B8.9.1 - Extraction of minerals for chemical products and fertilizers	16	16			
G45.3.1 - Wholesale trade of motor vehicle parts and accessories	21	14			
C30.1.1 - Construction of ships and floating structures	55	13			
C20.5.9 - Manufacture of other chemical products n.e.c.	16	11			
E38.3.1 - Wreck removal	12	9			
C23.5.1 - Manufacture of cement	49	8			
G46.3.8 - Wholesale trade of fish, crustaceans, and other food products	75	8			
H53.2.0 - Other postal and courier activities	55	7			
M71.1.2 - Engineering activities and related technical consultancy	17	7			
D35.2.2 - Distribution of gaseous fuels through pipelines	12	7			
C13.1.0 - Preparation and spinning of textile fibres	9	6			
G45.4.0 - Sale, maintenance, and repair of motorcycles and their parts and accessories	6	6			
J61.2.0 - Wireless telecommunications	47	6			
K64.9.9 - Other financial services, except insurance and pension funding n.e.c.	25	6			
B8.9.9 - Other mining and quarrying n.e.c.	19	6			
J60.2.0 - Television programming and broadcasting activities	27	6			
C23.9.9 - Manufacture of other non-metallic mineral products n.e.c.	5	5			
F42.2.2 - Construction of electrical and telecommunications networks	5	5			
N81.1.0 - Combined facilities support services	5	5			
G47.1.9 - Other retail sale in non-specialised stores	59	4			
H52.2.1 - Ancillary activities related to land transport	230	4			
E38.1.1 - Collection of non-hazardous waste	4	4			
F41.2.0 - Construction of buildings	10	3			
F43.2.1 - Electrical installations	54	3			
F42.1.3 - Construction of bridges and tunnels	4	2			
C28.9.5 - Manufacture of machinery for paper and paperboard production	5	2			
H51.1.0 - Passenger air transport	96	2			
C22.1.1 - Manufacture of rubber tyres and tubes rebuilding and retreading of tires	6	2			
C33.1.7 - Repair and maintenance of other transport equipment	2	2			
C24.2.0 - Manufacture of tubes, pipes, hollow profiles, and their accessories, of steel	2	2			
G46.7.3 - Wholesale trade of wood, construction materials, and sanitary equipment	4	2			

TOTAL



	TOTAL				
	Non-financial cor	npanies (subject to NFRD)	SMEs and other c NFRD	ompanies not subject to	
Breakdown by sector - four-digit level NACE (code and denomination)	Carrying amount	(gross)	Carrying amount (gross)		
	Million of euros	Of which: environmentally sustainable (CCM + CCA)	Million of euros	Of which: environmentally sustainable (CCM + CCA)	
C28.1.1 - Manufacture of engines and turbines, except those for aircraft, motor vehicles, and motorcycles	2	2			
N77.3.5 - Rental of air transport equipment	15	2			
J58.1.9 - Other publishing activities	12	2			
G46.7.1 - Wholesale trade of solid, liquid, and gaseous fuels and related products	109	1			
C20.1.5 - Manufacture of fertilizers and nitrogen compounds	84	1			
M69.2.0 - Accounting, bookkeeping, auditing and tax consultancy activities	47	1			
G47.6.1 - Retail sale of books in specialised stores	18	1			
C27.5.1 - Manufacture of domestic appliances	7	1			
C30.3.0 - Aircraft and spacecraft construction and machinery	4	1			
C23.1.1 - Manufacture of flat glass	1	1			
F42.1.2 - Construction of surface and underground railway tracks	12	1			
G46.1.2 - Intermediaries in the wholesale trade of fuels, minerals, metals, and industrial chemicals	1	1			
A2.1.0 - Forestry and other forestry activities	1	1			
G47.7.1 - Retail sale of clothing in specialised stores	41	1			
G46.4.1 - Wholesale trade of textiles	1	1			
G46.6.3 - Wholesale trade of machinery for mining, construction, and civil engineering	7	1			
M74.9.0 - Other professional, scientific, and technical activities n.e.c.	12	1			
H49.3.1 - Urban and suburban land passenger transport	92	1			
N82.1.1 - Combined administrative services	1	1			
F43.2.2 - Plumbing, heating, and air conditioning installation	1	0			
J61.1.0 - Wired telecommunications	8	1			
M70.2.2 - Other management consultancy activities	1	1			
H49.4.1 - Road freight transport	7	0			
A1.2.3 - Cultivation of citrus fruits	7	0			
C20.1.4 - Manufacture of other basic organic chemicals	2	0			
J59.1.1 - Motion picture, video, and television programme production activities	2	0			
C23.6.1 - Manufacture of concrete products for construction	2	0			
G46.4.6 - Wholesale trade of pharmaceutical products	4	0			
I55.1.0 - Hotels and similar accommodation	909	0			
C21.2.0 - Manufacture of pharmaceutical specialties	84	0			
J62.0.2 - Computer consultancy activities	8	0			
G46.3.9 - Non-specialised wholesale trade of food products, beverages, and tobacco	13	0			
Others	808	4			



3. KEY PERFORMANCE INDICATOR OF THE GAR IN TERMS OF STOCK (TURNOVER)


Reference date of T disclosure

% (compared to the total assets included in the denominator)

Climate	change	mitigation	(CCM)
			(,

Proportion of the total covered assets that finance sectors relevant to the taxonomy (taxonomy-eligible)

Proportion of the total covered assets that finance sectors relevant to the taxonomy (which are in line with the taxonomy) Of which: statement on the Of which: Of which: use of funds facilitators transition GAR - Assets included in the numerator and denominator Loans and advances, debt securities and equity instruments not held to negotiate eligibles in the calculation of the 77% 1% 6% 0% 0% GAR 0% 0% **Financial companies** 43% 5% 4% 2% 0% 0% 1% Credit institutions 16% Loans and advances 19% 2% 0% 0% 1% Debt securities, including statement on the use of funds 8% 0% 0% 0% 0% Equity instruments 3% 0% 0% 0% Other financial undertakings 61% 6% 0% 0% 6% Of which investment firms 0% 0% 0% 0% 0% Loans and advances 0% 0% 0% 0% 0% Debt securities, including statement on the use of funds 0% 0% 0% 0% 0% Equity instruments 0% 0% 0% 0% Of which management companies 1% 0% 0% 0% 0% Loans and advances 1% 0% 0% 0% 0% Debt securities, including statement on the use of funds 0% 0% 0% 0% 0% Equity instruments 0% 0% 0% 0% Of which insurance companies 40% 1% 0% 0% 0% Loans and advances 2% 0% 0% 0% 0% Debt securities, including statement on the use of funds 0% 0% 0% 0% 0% Equity instruments 42% 1% 0% 0% Non-financial undertakings 31% 7% 0% 1% 3% Loans and advances 31% 7% 0% 1% 3% Debt securities, including statement on the use of funds 25% 20% 14% 0% 1% Equity instruments 38% 1% 0% 0% Households 99% 5% 0% 0% 0% Of which: loans secured by residential immovable property 100% 5% 0% 0% 0% Of which: loans for renovating buildings 100% 0% 0% 0% 0% Of which: car loans 80% 0% 0% 0% 0% Local government financing 7% 0% 0% 0% 0% Housing financing 100% 8% 0% 0% 0% Other local government financing 5% 0% 0% 0% 0% Collateral obtained by taking possession: residential and commercial immovable property 82% 0% 0% 0% 0% 42.59% 3.03% 0.10%



	Reference date of T disclosure						
	Climate change adaptation (CCA) Proportion of the total covered assets that finance sectors relevant to the taxonomy (taxonomy-eligible) Proportion of the total covered assets that finance sectors relevant to the taxonomy (which are in line with the taxonomy)						
% (compared to the total assets included in the denominator)							
		Of which: s funds	tatement on the use of Of whi	ch: facilitators			
GAR - Assets included in the numerator and denominator							
Loans and advances, debt securities and equity instruments not held to negotiate eligibles in the calculation of the GAR	0 %	0 %	0 %	0 %			
Financial companies	0 %	0 %	0 %	0 %			
Credit institutions	0 %	0 %	0 %	0 %			
Loans and advances	0 %	0 %	0 %	0 %			
Debt securities, including statement on the use of funds	0 %	0 %	0 %	0 %			
Equity instruments	0 %	0 %		0 %			
Other financial undertakings	0 %	0 %	0 %	0 %			
Of which investment firms	0 %	0 %	0 %	0 %			
Loans and advances	0 %	0 %	0 %	0 %			
Debt securities, including statement on the use of funds	0 %	0 %	0 %	0 %			
Equity instruments	0 %	0 %		0 %			
Of which management companies	0 %	0 %	0 %	0 %			
Loans and advances	0 %	0 %	0 %	0 %			
Debt securities, including statement on the use of funds	0 %	0 %	0 %	0 %			
Equity instruments	0 %	0 %		0 %			
Of which insurance companies	0 %	0 %	0 %	0 %			
Loans and advances	0 %	0 %	0 %	0 %			
Debt securities, including statement on the use of funds	0 %	0 %	0 %	0 %			
Equity instruments	0 %	0 %		0 %			
Non-financial undertakings	0 %	0 %	0 %	0 %			
Loans and advances	0 %	0 %	0 %	0 %			
Debt securities, including statement on the use of funds	4 %	3 %	0 %	0 %			
Equity instruments	0 %	0 %		0 %			
Households	0 %	0 %	0 %	0 %			
Of which: loans secured by residential immovable property	0 %	0 %	0 %	0 %			
Of which: loans for renovating buildings	0 %	0 %	0 %	0 %			
Of which: car loans							
Local government financing	0 %	0 %	0 %	0 %			
Housing financing	0 %	0 %	0 %	0 %			
Other local government financing	0 %	0 %	0 %	0 %			
Collateral obtained by taking possession: residential and commercial immovable property	0 %	0 %	0 %	0 %			
Total assets of the GAR	0.05 %	0.02 %	0.00 %	0.00 %			




	Reference date of T disclosure					
% (compared to the total assets included in the denominator)	Water and marine resources (WTR)	Circular economy (CE)	Pollution (PPC)	Biodiversity and ecosystems (BIO)		
GAR - Assets included in the numerator and denominator						
Loans and advances, debt securities and equity instruments not held to negotiate eligibles in the calculation of the GAR	0 %	0 %	0 %	0 %		
Financial companies	0 %	1 %	0 %	0 %		
Credit institutions	0 %	0 %	0 %	0 %		
Loans and advances	0 %	0 %	0 %	0 %		
Debt securities, including statement on the use of funds	0 %	0 %	0 %	0 %		
Equity instruments	0 %	0 %	0 %	0 %		
Other financial undertakings	0 %	1 %	0 %	0 %		
Of which investment firms	0 %	0 %	0 %	0 %		
Loans and advances	0 %	0 %	0 %	0 %		
Debt securities, including statement on the use of funds	0 %	0 %	0 %	0 %		
Equity instruments	0 %	0 %	0 %	0 %		
Of which management companies	0 %	0 %	0 %	0 %		
Loans and advances	0 %	0 %	0 %	0 %		
Debt securities, including statement on the use of funds	0 %	0 %	0 %	0 %		
Equity instruments	0 %	0 %	0 %	0 %		
Of which insurance companies	0 %	0 %	0 %	0 %		
Loans and advances	0 %	0 %	0 %	0 %		
Debt securities, including statement on the use of funds	0 %	0 %	0 %	0 %		
Equity instruments	0 %	0 %	0 %	0 %		
Non-financial undertakings	0 %	0 %	0 %	0 %		
Loans and advances	0 %	0 %	0 %	0 %		
Debt securities, including statement on the use of funds	0 %	0 %	0 %	0 %		
Equity instruments	0 %	0 %	0 %	0 %		
Households		0 %				
Of which: loans secured by residential immovable property		0 %				
Of which: loans for renovating buildings		0 %				
Of which: car loans						
Local government financing	0 %	0 %	0 %	0 %		
Housing financing	0 %	0 %	0 %	0 %		
Other local government financing	0 %	0 %	0 %	0 %		
Collateral obtained by taking possession: residential and commercial immovable property	0 %	0 %	0 %	0 %		
Total assets of the GAR	0.00 %	0.07 %	0.04 %	0.03 %		




Reference date of T disclosure

	Reference date	of I disclo	sure				
	TOTAL						
% (compared to the total assets included in the denominator)	Proportion of the eligible) (CCM + C	Proportion of the total covered assets that finance sectors relevant to the taxonomy (taxonomy- eligible) (CCM + CCA + WTR + CE + PPC + BIO)					
// (compared to and compared in the compared i	P (\	Proportion of the total covered assets that finance sectors relevant to the taxonom (which are in line with the taxonomy) TOTAL (CCM + CCA)					
	_		Of which: statement on the use of funds	Of which: facilitators	Of which: facilitators	- assets	
GAR - Assets included in the numerator and denominator							
Loans and advances, debt securities and equity instruments not held to negotiate eligibles in the calculation of the GAR	77 %	6 %	0 %	6 0 9	% 1%	6 40 %	
Financial companies	44 %	5 %	0 %	6 09	% 4%	ы́ 3%	
Credit institutions	16 %	2 %	0 %	6 09	% 1%	ы́ 1%	
Loans and advances	19 %	2 %	0 %	6 09	% 1%	ы́ 1 %	
Debt securities, including statement on the use of funds	8 %	0 %	0 %	6 O 9	% 0%	6 0%	
Equity instruments	3 %	0 %		0 9	% 0%	6 0%	
Other financial undertakings	62 %	6 %	0 %	6 O 9	% 6%	ó 2 %	
Of which investment firms	0 %	0 %	0 %	6 O 9	% 0%	6 0%	
Loans and advances	0 %	0 %	0 %	6 O 9	% 0%	6 0%	
Debt securities, including statement on the use of funds	0 %	0 %	0 %	6 0 9	% 0%	ώ Ο%	
Equity instruments	0 %	0 %		0 9	% 0%	6 O %	
Of which management companies	1 %	0 %	0 %	6 0 9	% 0%	ώ Ο%	
Loans and advances	1 %	0 %	0 %	6 0 9	% 0%	ώ Ο%	
Debt securities, including statement on the use of funds	0 %	0 %	0 %	6 0 9	% 0%	ώ Ο%	
Equity instruments	0 %	0 %		0 9	% 0%	6 O %	
Of which insurance companies	40 %	1 %	0 %	6 0 9	% 0%	6 1 %	
Loans and advances	2 %	0 %	0 %	6 0 9	% 0%	<u>ю́0%</u>	
Debt securities, including statement on the use of funds	0 %	0 %	0 %	6 0 9	% 0%	6 O %	
Equity instruments	42 %	1 %		0 9	% 0%	6 1 %	
Non-financial undertakings	32 %	8 %	0 %	6 19	% 3%	6 10 %	
Loans and advances	32 %	7 %	0 %	6 19	% 3%	6 10 %	
Debt securities, including statement on the use of funds	30 %	23 %	14 %	6 0 9	% 1%	6 0 %	
Equity instruments	38 %	1 %		0 9	% 0%	6 0%	
Households	99 %	5 %	0 %	6 0 9	% 0%	ő 27 %	
Of which: loans secured by residential immovable property	100 %	5 %	0 %	6 0 9	% 0%	ő 24 %	
Of which: loans for renovating buildings	100 %	0 %	0 %	6 0 9	% 0%	б 1 %	
Of which: car loans	80 %	0 %	0 %	6 0 9	% 0%	б 1 %	
Local government financing	7 %	0 %	0 %	6 0 9	% 0%	6 1%	
Housing financing	100 %	8 %	0 %	6 0 9	% 0%	6 0%	
Other local government financing	5 %	0 %	0 %	6 0 9	% 0%	6 1%	
Collateral obtained by taking possession: residential and commercial immovable property	82 %	0 %	0 %	6 0 9	% 0%	6 1%	
Total assets of the GAR	42.79 %	3.05 %	0.06 %	6 0.10 9	% 0.58 %	6 73.85 %	
	.2 5 76	0.00 /0	0.007	5.10	<u> </u>		



	Reference date	of T-1 disclosu	ire					
	Climate change mitigation (CCM)							
% (compared to the total assets included in the denominator)			sets that finance sectors relevant					
% (compared to the total assets included in the denominator)		Proportion of th (which are in line	e total covered assets that finance with the taxonomy)	ce sectors relevant	to the taxonomy			
			Of which: statement on the use of funds	Of which: transition	Of which: facilitators			
GAR - Assets included in the numerator and denominator								
Loans and advances, debt securities and equity instruments not held to negotiate eligibles in the calculation of th GAR	e 81%	2%	0%	0%	1%			
Financial companies	50%	3%	0%	0%	3%			
Credit institutions	10%	0%	0%	0%	0%			
Loans and advances	9%	0%	0%	0%	0%			
Debt securities, including statement on the use of funds	6%	0%	0%	0%	0%			
Equity instruments	37%	0%		0%	0%			
Other financial undertakings	77%	5%	0%	0%	5%			
Of which investment firms	1%	0%	0%	0%	0%			
Loans and advances	1%	0%	0%	0%	0%			
Debt securities, including statement on the use of funds	0%	0%	0%	0%	0%			
Equity instruments	0%	0%		0%	0%			
Of which management companies	0%	0%	0%	0%	0%			
Loans and advances	0%	0%	0%	0%	0%			
Debt securities, including statement on the use of funds	0%	0%	0%	0%	0%			
Equity instruments	0%	0%		0%	0%			
Of which insurance companies	2%	0%	0%	0%	0%			
Loans and advances	0%	0%	0%	0%	0%			
Debt securities, including statement on the use of funds	0%	0%	0%	0%	0%			
Equity instruments	18%	0%		0%	0%			
Non-financial undertakings	31%	8%	0%	1%	4%			
Loans and advances	31%	8%	0%	1%	4%			
Debt securities, including statement on the use of funds	22%	12%	0%	0%	2%			
Equity instruments	85%	0%		0%	0%			
Households	99%	0%	0%	0%	0%			
Of which: loans secured by residential immovable property	100%	0%	0%	0%	0%			
Of which: loans for renovating buildings	100%	0%	0%	0%	0%			
Of which: car loans	57%	0%	0%	0%	0%			
Local government financing	14%	8%	0%	0%	0%			
Housing financing	97%	0%	0%	0%	0%			
Other local government financing	13%	9%	0%	0%	0%			
Collateral obtained by taking possession: residential and commercial immovable property	78%	0%	0%	0%	0%			
Total assets of the GAR	41.81%	0.99%	0.00%	0.08%	0.49%			



	Reference date of T-1 dis	closure					
	Climate change adaptation (CCA) Proportion of the total covered assets that finance sectors relevant to the taxonomy (taxonomy-eligible)						
% (compared to the total assets included in the denominator)	Proportion of the total covered assets that finance sectors relevant to the taxonomy (which are in line with the taxonomy)						
		Of which: sta funds	atement on the use of Of whi	ch: facilitators			
GAR - Assets included in the numerator and denominator							
Loans and advances, debt securities and equity instruments not held to negotiate eligibles in the calculation of th GAR	e 0 %	0 %	0 %	0 %			
Financial companies	0 %	0 %	0 %	0 %			
Credit institutions	0 %	0 %	0 %	0 %			
Loans and advances	0 %	0 %	0 %	0 %			
Debt securities, including statement on the use of funds	0 %	0 %	0 %	0 %			
Equity instruments	0 %	0 %		0 %			
Other financial undertakings	0 %	0 %	0 %	0 %			
Of which investment firms	0 %	0 %	0 %	0 %			
Loans and advances	0 %	0 %	0 %	0 %			
Debt securities, including statement on the use of funds	0 %	0 %	0 %	0 %			
Equity instruments	0 %	0 %		0 %			
Of which management companies	0 %	0 %	0 %	0 %			
Loans and advances	0 %	0 %	0 %	0 %			
Debt securities, including statement on the use of funds	0 %	0 %	0 %	0 %			
Equity instruments	0 %	0 %		0 %			
Of which insurance companies	0 %	0 %	0 %	0 %			
Loans and advances	0 %	0 %	0 %	0 %			
Debt securities, including statement on the use of funds	0 %	0 %	0 %	0 %			
Equity instruments	0 %	0 %		0 %			
Non-financial undertakings	1 %	1 %	0 %	0 %			
Loans and advances	1 %	1 %	0 %	0 %			
Debt securities, including statement on the use of funds	0 %	0 %	0 %	0 %			
Equity instruments	0 %	0 %		0 %			
Households	0 %	0 %	0 %	0 %			
Of which: loans secured by residential immovable property	0 %	0 %	0 %	0 %			
Of which: loans for renovating buildings	0 %	0 %	0 %	0 %			
Of which: car loans							
Local government financing	0 %	0 %	0 %	0 %			
Housing financing	0 %	0 %	0 %	0 %			
Other local government financing	0 %	0 %	0 %	0 %			
Collateral obtained by taking possession: residential and commercial immovable property	0 %	0 %	0 %	0 %			
Total assets of the GAR	0.09 %	0.06 %	0.00 %	0.00 %			



Reference date of T-1 disclosure

	TOTAL (CCM	+ CCA)				
% (compared to the total assets included in the denominator)		the total cover	ed assets that finance sect	ors relevant to tl	he taxonomy	_ Proportion of
		Proportion of the total covered assets that finance sectors relevan taxonomy (which are in line with the taxonomy)				
	_	Of	which: statement on the		Of which: facilitators	assets
GAR - Assets included in the numerator and denominator						
Loans and advances, debt securities and equity instruments not held to negotiate eligibles in the calculation of th GAR	e 81 %	2 %	0 %	0 %	1 %	ő <u>38</u> %
Financial companies	50 %	3 %	0 %	0 %	3 %	<u>ы́ 2%</u>
Credit institutions	10 %	0 %	0 %	0 %	0 %	б <u>1</u> %
Loans and advances	9 %	0 %	0 %	0 %	0 %	6 0%
Debt securities, including statement on the use of funds	6 %	0 %	0 %	0 %	0 %	6 0%
Equity instruments	37 %	0 %		0 %	0 %	6 O %
Other financial undertakings	77 %	5 %	0 %	0 %	5 %	ώ 1%
Of which investment firms	1 %	0 %	0 %	0 %	0 %	6 O %
Loans and advances	1 %	0 %	0 %	0 %	0 %	6 0%
Debt securities, including statement on the use of funds	0 %	0 %	0 %	0 %	0 %	6 0%
Equity instruments	0 %	0 %		0 %	0 %	6 0%
Of which management companies	0 %	0 %	0 %	0 %	0 %	6 0%
Loans and advances	0 %	0 %	0 %	0 %	0 %	6 0%
Debt securities, including statement on the use of funds	0 %	0 %	0 %	0 %	0 %	6 0%
Equity instruments	0 %	0 %		0 %	0 %	6 0%
Of which insurance companies	2 %	0 %	0 %	0 %	0 %	6 O %
Loans and advances	0 %	0 %	0 %	0 %	0 %	6 O %
Debt securities, including statement on the use of funds	0 %	0 %	0 %	0 %	0 %	6 O %
Equity instruments	18 %	0 %		0 %	0 %	6 O %
Non-financial undertakings	31 %	9 %	0 %	1 %	4 %	б <u>8</u> %
Loans and advances	32 %	9 %	0 %	1 %	4 %	ó 7%
Debt securities, including statement on the use of funds	22 %	12 %	0 %	0 %	2 %	6 O %
Equity instruments	85 %	0 %		0 %	0 %	6 O %
Households	99 %	0 %	0 %	0 %	0 %	6 28 %
Of which: loans secured by residential immovable property	100 %	0 %	0 %	0 %	0 %	6 26 %
Of which: loans for renovating buildings	100 %	0 %	0 %	0 %	0 %	ώ 1%
Of which: car loans	57 %	0 %	0 %	0 %	0 %	6 1%
Local government financing	14 %	8 %	0 %	0 %	0 %	6 1%
Housing financing	97 %	0 %	0 %	0 %	0 %	б O %
Other local government financing	13 %	9 %	0 %	0 %	0 %	ó 1%
Collateral obtained by taking possession: residential and commercial immovable property	78 %	0 %	0 %	0 %	0 %	ó 1%
Total assets of the GAR	41.90 %	1.05 %	0.00 %	0.08 %	0.50 %	6 74.62 %

¹ The institution shall disclose in this template the key performance data of the GAR relating to the stock of loans, calculated using data included in template 1 (covered assets) and applying the formulas proposed in this template.

² Information on the GAR (ratio of green assets of "eligible" activities) will be accompanied by information on the proportion of the total assets covered by the GAR. ³ In addition to the information included in this template, credit institutions can show the proportion of assets that finance sectors relevant to the taxonomy and that are environmentally sustainable (which are in line with the taxonomy). This information would enrich the information relating to the key performance indicator on sustainable environmental assets when compared to the total assets covered.



3. KEY PERFORMANCE INDICATOR OF THE GAR IN TERMS OF STOCK (CAPEX)


Reference date of T disclosure

% (compared to the total assets included in the denominator)

Reference	ce aate	of f alberos	are
Climate	change	mitigation	(CCM)

Proportion of the total covered assets that finance sectors relevant to the taxonomy (taxonomy-eligible)

0/ (compound to the total constainal in the dependence)	rioportion of the tot	ai cover eu assets triat inia	nee sectors relevant to	the taxonomy (ta	ixonomy engible)
% (compared to the total assets included in the denominator)	Pro (wh	portion of the total cover nich are in line with the ta:	ed assets that finance s konomy)	ectors relevant t	o the taxonomy
		Of which: use of fun		Of which: ransition	Of which: facilitators
GAR - Assets included in the numerator and denominator					
Loans and advances, debt securities and equity instruments not held to negotiate eligibles in the calculation of the GAR	78 %	7 %	0 %	0 %	2 %
Financial companies	46 %	8 %	0 %	0 %	6 %
Credit institutions	16 %	3 %	0 %	0 %	1 %
Loans and advances	19 %	3 %	0 %	0 %	2 %
Debt securities, including statement on the use of funds	7 %	1 %	0 %	0 %	0 %
Equity instruments	3 %	0 %		0 %	0 %
Other financial undertakings	66 %	12 %	0 %	0 %	9 %
Of which investment firms	1 %	1 %	0 %	0 %	0 %
Loans and advances	1 %	1 %	0 %	0 %	0 %
Debt securities, including statement on the use of funds	0 %	0 %	0 %	0 %	0 %
Equity instruments	0 %	0 %		0 %	0 %
Of which management companies	1 %	0 %	0 %	0 %	0 %
Loans and advances	1 %	0 %	0 %	0 %	0 %
Debt securities, including statement on the use of funds	0 %	0 %	0 %	0 %	0 %
Equity instruments	0 %	0 %		0 %	0 %
Of which insurance companies	40 %	2 %	0 %	0 %	1 %
Loans and advances	2 %	0 %	0 %	0 %	0 %
Debt securities, including statement on the use of funds	0 %	0 %	0 %	0 %	0 %
Equity instruments	43 %	2 %		0 %	1 %
Non-financial undertakings	35 %	13 %	0 %	1 %	5 %
Loans and advances	35 %	12 %	0 %	1 %	6 %
Debt securities, including statement on the use of funds	44 %	33 %	14 %	1 %	3 %
Equity instruments	39 %	2 %		0 %	1 %
Households	99 %	5 %	0 %	0 %	0 %
Of which: loans secured by residential immovable property	100 %	5 %	0 %	0 %	0 %
Of which: loans for renovating buildings	100 %	0 %	0 %	0 %	0 %
Of which: car loans	80 %	0 %	0 %	0 %	0 %
Local government financing	7 %	0 %	0 %	0 %	0 %
Housing financing	100 %	8 %	0 %	0 %	0 %
Other local government financing	5 %	0 %	0 %	0 %	0 %
Collateral obtained by taking possession: residential and commercial immovable property	82 %	0 %	0 %	0 %	0 %
Total assets of the GAR	43.29 %	3.89 %	0.06 %	0.12 %	1.02 %
Total assets of the GAR	43.29 %	3.89 %	0.06 %	0.12 %	1.02



	Reference date of T disclosure						
	Climate change adaptation (CCA)						
0/ (compared to the total coefficients included in the demonstration)	Proportion of the total covered assets that finance sectors relevant to the taxonomy (taxonomy-eligible)						
% (compared to the total assets included in the denominator)	Proportion of the total covered assets that finance sectors relevant to the taxonomy (which are in line with the taxonomy)						
		Of which: si funds	tatement on the use of Of whi	ch: facilitators			
GAR - Assets included in the numerator and denominator							
Loans and advances, debt securities and equity instruments not held to negotiate eligibles in the calculation of the GAR	0 %	0 %	0 %	0 %			
Financial companies	0 %	0 %	0 %	0 %			
Credit institutions	0 %	0 %	0 %	0 %			
Loans and advances	0 %	0 %	0 %	0 %			
Debt securities, including statement on the use of funds	0 %	0 %	0 %	0 %			
Equity instruments	0 %	0 %		0 %			
Other financial undertakings	0 %	0 %	0 %	0 %			
Of which investment firms	0 %	0 %	0 %	0 %			
Loans and advances	0 %	0 %	0 %	0 %			
Debt securities, including statement on the use of funds	0 %	0 %	0 %	0 %			
Equity instruments	0 %	0 %		0 %			
Of which management companies	0 %	0 %	0 %	0 %			
Loans and advances	0 %	0 %	0 %	0 %			
Debt securities, including statement on the use of funds	0 %	0 %	0 %	0 %			
Equity instruments	0 %	0 %		0 %			
Of which insurance companies	0 %	0 %	0 %	0 %			
Loans and advances	0 %	0 %	0 %	0 %			
Debt securities, including statement on the use of funds	0 %	0 %	0 %	0 %			
Equity instruments	0 %	0 %		0 %			
Non-financial undertakings	1 %	0 %	0 %	0 %			
Loans and advances	0 %	0 %	0 %	0 %			
Debt securities, including statement on the use of funds	10 %	8 %	0 %	0 %			
Equity instruments	0 %	0 %		0 %			
Households	0 %	0 %	0 %	0 %			
Of which: loans secured by residential immovable property	0 %	0 %	0 %	0 %			
Of which: loans for renovating buildings	0 %	0 %	0 %	0 %			
Of which: car loans							
Local government financing	0 %	0 %	0 %	0 %			
Housing financing	0 %	0 %	0 %	0 %			
Other local government financing	0 %	0 %	0 %	0 %			
Collateral obtained by taking possession: residential and commercial immovable property	0 %	0 %	0 %	0 %			
Total assets of the GAR	0.09 %	0.04 %	0.00 %	0.00 %			




	Reference date of T disclosure					
% (compared to the total assets included in the denominator)	Water and marine resources (WTR)	Circular economy (CE)	Pollution (PPC)	Biodiversity and ecosystems (BIO)		
GAR - Assets included in the numerator and denominator						
Loans and advances, debt securities and equity instruments not held to negotiate eligibles in the calculation of the GAR	0 %	0 %	0 %	0 %		
Financial companies	0 %	0 %	0 %	0 %		
Credit institutions	0 %	0 %	0 %	0 %		
Loans and advances	0 %	0 %	0 %	0 %		
Debt securities, including statement on the use of funds	0 %	0 %	0 %	0 %		
Equity instruments	0 %	0 %	0 %	0 %		
Other financial undertakings	0 %	0 %	0 %	0 %		
Of which investment firms	0 %	0 %	0 %	0 %		
Loans and advances	0 %	0 %	0 %	0 %		
Debt securities, including statement on the use of funds	0 %	0 %	0 %	0 %		
Equity instruments	0 %	0 %	0 %	0 %		
Of which management companies	0 %	0 %	0 %	0 %		
Loans and advances	0 %	0 %	0 %	0 %		
Debt securities, including statement on the use of funds	0 %	0 %	0 %	0 %		
Equity instruments	0 %	0 %	0 %	0 %		
Of which insurance companies	0 %	0 %	0 %	0 %		
Loans and advances	0 %	0 %	0 %	0 %		
Debt securities, including statement on the use of funds	0 %	0 %	0 %	0 %		
Equity instruments	0 %	0 %	0 %	0 %		
Non-financial undertakings	0 %	0 %	0 %	0 %		
Loans and advances	0 %	0 %	0 %	0 %		
Debt securities, including statement on the use of funds	0 %	0 %	0 %	0 %		
Equity instruments	0 %	0 %	0 %	0 %		
Households		0 %				
Of which: loans secured by residential immovable property		0 %				
Of which: loans for renovating buildings		0 %				
Of which: car loans						
Local government financing	0 %	0 %	0 %	0 %		
Housing financing	0 %	0 %	0 %	0 %		
Other local government financing	0 %	0 %	0 %	0 %		
Collateral obtained by taking possession: residential and commercial immovable property	0 %	0 %	0 %	0 %		
Total assets of the GAR	0.01 %	0.06 %	0.02 %	0.03 %		




Reference date of T disclosure

	Reference date	of I disclo	sure				
	TOTAL						
% (compared to the total assets included in the denominator)	Proportion of the eligible) (CCM + C	Proportion of the total covered assets that finance sectors relevant to the taxonomy (taxonomy- eligible) (CCM + CCA + WTR + CE + PPC + BIO)					
······································	F ('	Proportion of the total covered assets that finance sectors relevant to the taxonom (which are in line with the taxonomy) TOTAL (CCM + CCA)					
	_		Of which: statement on the use of funds	Of which: facilitators	Of which: facilitators	- assets	
GAR - Assets included in the numerator and denominator							
Loans and advances, debt securities and equity instruments not held to negotiate eligibles in the calculation of the GAR	78 %	7 %	0 %	5 O %	% 2%	6 40 %	
Financial companies	46 %	9 %	0 %	b 0%	6 %	6 3%	
Credit institutions	16 %	3 %	0 %	5 O %	% 1%	6 1%	
Loans and advances	19 %	3 %	0 %	5 O %	% 2%	6 1%	
Debt securities, including statement on the use of funds	7 %	1 %	0 %	5 O %	% 0%	6 0%	
Equity instruments	3 %	0 %		0 %	% 0%	6 0%	
Other financial undertakings	66 %	12 %	0 %	5 O %	% 9%	6 2%	
Of which investment firms	1 %	1 %	0 %	5 O %	% 0%	6 0%	
Loans and advances	1 %	1 %	0 %	5 O %	% 0%	6 0%	
Debt securities, including statement on the use of funds	0 %	0 %	0 %	b 0%	% 0%	6 0 %	
Equity instruments	0 %	0 %	0 %	5 O %	% 0%	6 0%	
Of which management companies	1 %	0 %	0 %	b 0%	% 0%	6 0 %	
Loans and advances	1 %	0 %	0 %	b 0%	% 0%	6 0 %	
Debt securities, including statement on the use of funds	0 %	0 %	0 %	b 0%	% 0%	6 0%	
Equity instruments	0 %	0 %		0 %	% 0%	6 0%	
Of which insurance companies	40 %	2 %	0 %	b 0%	% 1%	6 1%	
Loans and advances	2 %	0 %	0 %	b 0 %	% 0%	6 0 %	
Debt securities, including statement on the use of funds	0 %	0 %	0 %	b 0%	% 0%	6 0%	
Equity instruments	43 %	2 %		0 %	% 1%	6 1%	
Non-financial undertakings	37 %	13 %	0 %	5 19	% 5%	6 10 %	
Loans and advances	36 %	12 %	0 %	b 19	% 6%	6 10 %	
Debt securities, including statement on the use of funds	55 %	41 %	14 %	5 19	% 3%	6 0%	
Equity instruments	39 %	2 %		0 %	% 1%	6 0%	
Households	99 %	5 %	0 %	b 0%	% 0%	6 27 %	
Of which: loans secured by residential immovable property	100 %	5 %	0 %	b 0%	% 0%	6 24 %	
Of which: loans for renovating buildings	100 %	0 %	0 %	b 0%	% 0%	6 1%	
Of which: car loans	80 %	0 %	0 %	b 0%	% 0%	6 1%	
Local government financing	7 %	0 %	0 %	b 0%	% 0%	6 1%	
Housing financing	100 %	8 %	0 %	b 0%	% 0%	6 0%	
Other local government financing	5 %	0 %	0 %	b 0%	% 0%	6 1%	
Collateral obtained by taking possession: residential and commercial immovable property	82 %	0 %	0 %	b 0%	% 0%	6 1%	
Total assets of the GAR	43.49 %	3.93 %	0.06 %	0.12 %	% 1.02 %	6 73.85 %	
		5.55 70	0.00 /	0.127		, , , , , , , , , , , , , , , , , , , ,	



	Reference date	of T-1 disclosu	re					
	Climate change mitigation (CCM)							
% (compared to the total assets included in the denominator)	Proportion of the	total covered as	sets that finance sectors relevant	to the taxonomy (taxonomy-eligible)			
A (compared to the total assets included in the denominator)		Proportion of th (which are in line	e total covered assets that finance with the taxonomy)	ce sectors relevant	to the taxonomy			
			Of which: statement on the use of funds	Of which: transition	Of which: facilitators			
GAR - Assets included in the numerator and denominator								
Loans and advances, debt securities and equity instruments not held to negotiate eligibles in the calculation of the GAR	83%	4%	0%	0%	2%			
Financial companies	49%	7%	0%	0%	6%			
Credit institutions	7%	0%	0%	0%	0%			
Loans and advances	7%	0%	0%	0%	0%			
Debt securities, including statement on the use of funds	2%	0%	0%	0%	0%			
Equity instruments	37%	0%		0%	0%			
Other financial undertakings	77%	12%	0%	1%	10%			
Of which investment firms	2%	2%	0%	0%	0%			
Loans and advances	2%	2%	0%	0%	0%			
Debt securities, including statement on the use of funds	0%	0%	0%	0%	0%			
Equity instruments	0%	0%		0%	0%			
Of which management companies	0%	0%	0%	0%	0%			
Loans and advances	0%	0%	0%	0%	0%			
Debt securities, including statement on the use of funds	0%	0%	0%	0%	0%			
Equity instruments	0%	0%		0%	0%			
Of which insurance companies	2%	0%	0%	0%	0%			
Loans and advances	0%	0%	0%	0%	0%			
Debt securities, including statement on the use of funds	0%	0%	0%	0%	0%			
Equity instruments	18%	0%		0%	0%			
Non-financial undertakings	38%	19%	0%	1%	10%			
Loans and advances	38%	19%	0%	1%	10%			
Debt securities, including statement on the use of funds	41%	28%	0%	1%	4%			
Equity instruments	16%	16%		0%	0%			
Households	99%	0%	0%	0%	0%			
Of which: loans secured by residential immovable property	100%	0%	0%	0%	0%			
Of which: loans for renovating buildings	100%	0%	0%	0%	0%			
Of which: car loans	57%	0%	0%	0%	0%			
Local government financing	15%	9%	0%	0%	0%			
Housing financing	97%	0%	0%	0%	0%			
Other local government financing	13%	9%	0%	0%	0%			
Collateral obtained by taking possession: residential and commercial immovable property	78%	0%	0%	0%	0%			
Total assets of the GAR	42.58%	2.25%	0.00%	0.11%	1.17%			



% (compared to the total assets included in the denominator)	Reference date of T-1 disclosure				
	Climate change adaptat	Climate change adaptation (CCA)			
	Proportion of the total covered assets that finance sectors relevant to the taxonomy (taxonomy-eligible) Proportion of the total covered assets that finance sectors relevant to the taxonomy (which are in line with the taxonomy)				
	GAR - Assets included in the numerator and denominator				
Loans and advances, debt securities and equity instruments not held to negotiate eligibles in the calculation of the GAR	ne 0%	0 %	0 %	0 %	
Financial companies	0 %	0 %	0 %	0 %	
Credit institutions	0 %	0 %	0 %	0 %	
Loans and advances	0 %	0 %	0 %	0 %	
Debt securities, including statement on the use of funds	0 %	0 %	0 %	0 %	
Equity instruments	0 %	0 %		0 %	
Other financial undertakings	0 %	0 %	0 %	0 %	
Of which investment firms	0 %	0 %	0 %	0 %	
Loans and advances	0 %	0 %	0 %	0 %	
Debt securities, including statement on the use of funds	0 %	0 %	0 %	0 %	
Equity instruments	0 %	0 %		0 %	
Of which management companies	0 %	0 %	0 %	0 %	
Loans and advances	0 %	0 %	0 %	0 %	
Debt securities, including statement on the use of funds	0 %	0 %	0 %	0 %	
Equity instruments	0 %	0 %		0 %	
Of which insurance companies	0 %	0 %	0 %	0 %	
Loans and advances	0 %	0 %	0 %	0 %	
Debt securities, including statement on the use of funds	0 %	0 %	0 %	0 %	
Equity instruments	0 %	0 %		0 %	
Non-financial undertakings	1 %	0 %	0 %	0 %	
Loans and advances	1 %	0 %	0 %	0 %	
Debt securities, including statement on the use of funds	0 %	0 %	0 %	0 %	
Equity instruments	0 %	0 %		0 %	
Households	0 %	0 %	0 %	0 %	
Of which: loans secured by residential immovable property	0 %	0 %	0 %	0 %	
Of which: loans for renovating buildings	0 %	0 %	0 %	0 %	
Of which: car loans					
Local government financing	0 %	0 %	0 %	0 %	
Housing financing	0 %	0 %	0 %	0 %	
Other local government financing	0 %	0 %	0 %	0 %	
Collateral obtained by taking possession: residential and commercial immovable property	0 %	0 %	0 %	0 %	
Total assets of the GAR	0.08 %	0.05 %	0.00 %	0.00 %	



Reference date of T-1 disclosure

	TOTAL (CCM + CCA)						
% (compared to the total assets included in the denominator)		Proportion of the total covered assets that finance sectors relevant to the taxonomy (taxonomy-eligible)					
	Proportion of the total covered assets that finance sectors relevant taxonomy (which are in line with the taxonomy)				relevant to the	covered	
		Of which use of fu			Of which: facilitators	assets	
GAR - Assets included in the numerator and denominator							
Loans and advances, debt securities and equity instruments not held to negotiate eligibles in the calculation of the GAR	83 %	5 %	0 %	0 %	2 %	38 %	
Financial companies	49 %	7 %	0 %	0 %	6 %	2 %	
Credit institutions	7 %	0 %	0 %	0 %	0 %	1 %	
Loans and advances	7 %	0 %	0 %	0 %	0 %	0 %	
Debt securities, including statement on the use of funds	2 %	0 %	0 %	0 %	0 %	0 %	
Equity instruments	37 %	0 %		0 %	0 %	0 %	
Other financial undertakings	77 %	12 %	0 %	1 %	10 %	1 %	
Of which investment firms	2 %	2 %	0 %	0 %	0 %	0 %	
Loans and advances	2 %	2 %	0 %	0 %	0 %	0 %	
Debt securities, including statement on the use of funds	0 %	0 %	0 %	0 %	0 %	0 %	
Equity instruments	0 %	0 %		0 %	0 %	0 %	
Of which management companies	0 %	0 %	0 %	0 %	0 %	0 %	
Loans and advances	0 %	0 %	0 %	0 %	0 %	0 %	
Debt securities, including statement on the use of funds	0 %	0 %	0 %	0 %	0 %	0 %	
Equity instruments	0 %	0 %		0 %	0 %	0 %	
Of which insurance companies	2 %	0 %	0 %	0 %	0 %	0 %	
Loans and advances	0 %	0 %	0 %	0 %	0 %	0 %	
Debt securities, including statement on the use of funds	0 %	0 %	0 %	0 %	0 %	0 %	
Equity instruments	18 %	0 %		0 %	0 %	0 %	
Non-financial undertakings	39 %	20 %	0 %	1 %	10 %	8 %	
Loans and advances	39 %	20 %	0 %	1 %	10 %	7 %	
Debt securities, including statement on the use of funds	41 %	29 %	0 %	1 %	4 %	0 %	
Equity instruments	16 %	16 %		0 %	0 %	0 %	
Households	99 %	0 %	0 %	0 %	0 %	28 %	
Of which: loans secured by residential immovable property	100 %	0 %	0 %	0 %	0 %	26 %	
Of which: loans for renovating buildings	100 %	0 %	0 %	0 %	0 %	1 %	
Of which: car loans	57 %	0 %	0 %	0 %	0 %	1 %	
Local government financing	15 %	9 %	0 %	0 %	0 %	1 %	
Housing financing	97 %	0 %	0 %	0 %	0 %	0 %	
Other local government financing	13 %	9 %	0 %	0 %	0 %	1 %	
Collateral obtained by taking possession: residential and commercial immovable property	78 %	0 %	0 %	0 %	0 %	1 %	
Total assets of the GAR	42.66 %	2.30 %	0.00 %	0.11 %	1.17 %	74.62 %	

¹ The institution shall disclose in this template the key performance data of the GAR relating to the stock of loans, calculated using data included in template 1 (covered assets) and applying the formulas proposed in this template. ² Information on the GAR (ratio of green assets of "eligible" activities) will be accompanied by information on the proportion of the total assets covered by the GAR. ³ In addition to the information included in this template, credit institutions can show the proportion of assets that finance sectors relevant to the taxonomy and that are environmentally sustainable (which are in line with the taxonomy). This information would enrich the information relating to the key performance indicator on sustainable environmental assets when compared to the total assets covered.



4. KEY PERFORMANCE INDICATOR OF THE GAR IN TERMS OF FLOW (TURNOVER)

Reference date of T disclosure

Climate change mitigation (CCM)

Proportion of the total covered assets that finance sectors relevant to the taxonomy (taxonomy-eligible)

% (compared to the flow of total eligible assets)


0/ (compared to the flow of total aligible consta)	Froportion of the tota	a covereu assets triat infance s		the taxonomy (t	axonomy-engible)
% (compared to the flow of total eligible assets)	Pro (wh	portion of the total covered as ich are in line with the taxonor	sets that finance ny)	sectors relevant t	o the taxonomy
		Of which: staten use of funds	nent on the	Of which: transition	Of which: facilitators
GAR - Assets included in the numerator and denominator					
Loans and advances, debt securities and equity instruments not held to negotiate eligibles in the calculation of the GAR	65 %	8 %	0 %	0 %	2 %
Financial companies	51 %	8 %	0 %	0 %	6 %
Credit institutions	28 %	3 %	0 %	0 %	1 %
Loans and advances	28 %	3 %	0 %	0 %	1 %
Debt securities, including statement on the use of funds	0 %	0 %	0 %	0 %	0 %
Equity instruments	0 %	0 %		0 %	0 %
Other financial undertakings	72 %	12 %	0 %	0 %	10 %
Of which investment firms	0 %	0 %	0 %	0 %	0 %
Loans and advances	0 %	0 %	0 %	0 %	0 %
Debt securities, including statement on the use of funds	0 %	0 %	0 %	0 %	0 %
Equity instruments	0 %	0 %		0 %	0 %
Of which management companies	4 %	2 %	0 %	0 %	2 %
Loans and advances	4 %	2 %	0 %	0 %	2 %
Debt securities, including statement on the use of funds	0 %	0 %	0 %	0 %	0 %
Equity instruments	0 %	0 %		0 %	0 %
Of which insurance companies	1 %	1 %	0 %	0 %	0 %
Loans and advances	1 %	1 %	0 %	0 %	0 %
Debt securities, including statement on the use of funds	0 %	0 %	0 %	0 %	0 %
Equity instruments	0 %	0 %		0 %	0 %
Non-financial undertakings	35 %	9 %	1 %	1 %	4 %
Loans and advances	35 %	8 %	0 %	1 %	4 %
Debt securities, including statement on the use of funds	48 %	47 %	43 %	0 %	1 %
Equity instruments	0 %	0 %		0 %	0 %
Households	100 %	6 %	0 %	0 %	0 %
Of which: loans secured by residential immovable property	100 %	7 %	0 %	0 %	0 %
Of which: loans for renovating buildings	100 %	0 %	0 %	0 %	0 %
Of which: car loans	100 %	0 %	0 %	0 %	0 %
Local government financing	0 %	0 %	0 %	0 %	0 %
Housing financing	100 %	0 %	0 %	0 %	0 %
Other local government financing	0 %	0 %	0 %	0 %	0 %
Collateral obtained by taking possession: residential and commercial immovable property	92 %	1 %	0 %	0 %	0 %
Total assets of the GAR	31.07 %	3.57 %	0.23 %	0.19 %	1.10 %



	Reference date of T disclosure					
	Climate change adaptation (CCA) Proportion of the total covered assets that finance sectors relevant to the taxonomy (taxonomy-eligible)					
0/ (compared to the flow of total eligible conto)						
% (compared to the flow of total eligible assets)	Propo taxono	rtion of the total covered assets omy (which are in line with the ta	that finance sectors relevar axonomy)	it to the		
		Of which: state funds	ment on the use of Of whi	ch: facilitators		
GAR - Assets included in the numerator and denominator						
Loans and advances, debt securities and equity instruments not held to negotiate eligibles in the calculation of the GAR	e 0 %	0 %	0 %	0 %		
Financial companies	0 %	0 %	0 %	0 %		
Credit institutions	0 %	0 %	0 %	0 %		
Loans and advances	0 %	0 %	0 %	0 %		
Debt securities, including statement on the use of funds	0 %	0 %	0 %	0 %		
Equity instruments	0 %	0 %		0 %		
Other financial undertakings	0 %	0 %	0 %	0 %		
Of which investment firms	0 %	0 %	0 %	0 %		
Loans and advances	0 %	0 %	0 %	0 %		
Debt securities, including statement on the use of funds	0 %	0 %	0 %	0 %		
Equity instruments	0 %	0 %		0 %		
Of which management companies	0 %	0 %	0 %	0 %		
Loans and advances	0 %	0 %	0 %	0 %		
Debt securities, including statement on the use of funds	0 %	0 %	0 %	0 %		
Equity instruments	0 %	0 %		0 %		
Of which insurance companies	7 %	0 %	0 %	0 %		
Loans and advances	7 %	0 %	0 %	0 %		
Debt securities, including statement on the use of funds	0 %	0 %	0 %	0 %		
Equity instruments	0 %	0 %		0 %		
Non-financial undertakings	0 %	0 %	0 %	0 %		
Loans and advances	0 %	0 %	0 %	0 %		
Debt securities, including statement on the use of funds	4 %	1 %	0 %	0 %		
Equity instruments	0 %	0 %		0 %		
Households	0 %	0 %	0 %	0 %		
Of which: loans secured by residential immovable property	0 %	0 %	0 %	0 %		
Of which: loans for renovating buildings	0 %	0 %	0 %	0 %		
Of which: car loans						
Local government financing	0 %	0 %	0 %	0 %		
Housing financing	0 %	0 %	0 %	0 %		
Other local government financing	0 %	0 %	0 %	0 %		
Collateral obtained by taking possession: residential and commercial immovable property	0 %	0 %	0 %	0 %		
Total assets of the GAR	0.06 %	0.01 %	0.00 %	0.00 %		



	Reference date of T disclosure					
% (compared to the flow of total eligible assets)		Circular economy (CE)	Pollution (PPC)	Biodiversity and ecosystems (BIO)		
	Proportion of the tota	al covered assets that fi	nance sectors relevant to the taxono	my (taxonomy-eligible)		
GAR - Assets included in the numerator and denominator						
Loans and advances, debt securities and equity instruments not held to negotiate eligibles in the calculation of the GAR	0 %	ő 1%	6 O %	0 %		
Financial companies	0 %	6 4 %	6 0 %	0 %		
Credit institutions	0 %	б O %	6 0 %	0 %		
Loans and advances	0 %	б O %	6 0 %	0 %		
Debt securities, including statement on the use of funds	0 %	б O %	6 0 %	0 %		
Equity instruments	0 %	б О%	6 0 %	0 %		
Other financial undertakings	0 %	б 7 %	6 0 %	0 %		
Of which investment firms	0 %	6 O %	6 O %	0 %		
Loans and advances	0 %	6 O %	6 O %	0 %		
Debt securities, including statement on the use of funds	0 %	6 O %	6 O %	0 %		
Equity instruments	0 %	6 O %	6 O %	0 %		
Of which management companies	0 %	6 O %	6 0%	0 %		
Loans and advances	0 %	6 O %	6 O %	0 %		
Debt securities, including statement on the use of funds	0 %	6 O %	6 O %	0 %		
Equity instruments	0 %	6 O %	6 0%	0 %		
Of which insurance companies	0 %	6 O %	6 O %	0 %		
Loans and advances	0 %	6 O %	6 O %	0 %		
Debt securities, including statement on the use of funds	0 %	6 O %	6 O %	0 %		
Equity instruments	0 %	6 O %	6 O %	0 %		
Non-financial undertakings	0 %	6 O %	6 O %	0 %		
Loans and advances	0 %	6 O %	6 O %	0 %		
Debt securities, including statement on the use of funds	0 %	6 O %	6 Ο%	0 %		
Equity instruments	0 %	6 O %	6 O %	0 %		
Households		0 %	6			
Of which: loans secured by residential immovable property		0 %	6			
Of which: loans for renovating buildings		0 %	6			
Of which: car loans						
Local government financing	0 %	6 O %	6 O %	0 %		
Housing financing	0 %	6 O %	6 O %	0 %		
Other local government financing	0 %	6 O %	6 O %	0 %		
Collateral obtained by taking possession: residential and commercial immovable property	0 %	6 O %	6 Ο %	0 %		
Total assets of the GAR	0.00 %	۵.27 % 0.27	6 0.02 %	0.06 %		



	Reference da	ate of T disclosur	e			
		TOTAL				
% (compared to the flow of total eligible assets)	Proportion of (taxonomy-elig	— Proportion of				
	P ta	Proportion of the to axonomy (which ar	tal covered assets that finance sec e in line with the taxonomy) TOTAl	tors relevant to th - (CCM + CCA)	e the total covered new	
		Of whi use of	ch: statement on the Of which: funds transition	Of which: facilitators	— assets	
GAR - Assets included in the numerator and denominator						
Loans and advances, debt securities and equity instruments not held to negotiate eligibles in the calculation of the GAR	66 %	8 %	0 %	0% 2	% 29 %	
Financial companies	55 %	8 %	0 %	0% 6	% 4 %	
Credit institutions	28 %	3 %	0 %	D % 1	% 2 %	
Loans and advances	28 %	3 %	0 %	D % 1	% 2 %	
Debt securities, including statement on the use of funds	0 %	0 %	0 %	0 % 0	% 0 %	
Equity instruments	0 %	0 %		0 % 0	% 0 %	
Other financial undertakings	80 %	12 %	0 %	0 % 10	% 2 %	
Of which investment firms	0 %	0 %	0 %	0 % 0	% 0 %	
Loans and advances	0 %	0 %	0 %	0 % 0	% 0 %	
Debt securities, including statement on the use of funds	0 %	0 %	0 %	0 % 0	% 0 %	
Equity instruments	0 %	0 %		0 % 0	% 0 %	
Of which management companies	4 %	2 %	0 %	0% 2	% 0 %	
Loans and advances	4 %	2 %	0 %	0% 2	% 0 %	
Debt securities, including statement on the use of funds	0 %	0 %	0 %	0 % 0	% 0 %	
Equity instruments	0 %	0 %		0 % 0	% 0 %	
Of which insurance companies	8 %	1 %	0 %	0 % 0	% 0 %	
Loans and advances	8 %	1 %	0 %	0 % 0	% 0 %	
Debt securities, including statement on the use of funds	0 %	0 %	0 %	0 % 0	% 0 %	
Equity instruments	0 %	0 %		0 % 0	% 0 %	
Non-financial undertakings	36 %	9 %	1 %	1% 4	% 12 %	
Loans and advances	36 %	8 %	0 %	1% 4	% 12 %	
Debt securities, including statement on the use of funds	52 %	48 %	43 %	D % 1	% 0 %	
Equity instruments	0 %	0 %		0 % 0	% 0 %	
Households	100 %	6 %	0 %	0 % 0	% 13 %	
Of which: loans secured by residential immovable property	100 %	7 %	0 %	0 % 0	% 11 %	
Of which: loans for renovating buildings	100 %	0 %	0 %	0 % 0	% 0%	
Of which: car loans	100 %	0 %	0 %	0 % 0	% 1%	
Local government financing	0 %	0 %	0 %	0 % 0	% 0 %	
Housing financing	100 %	0 %	0 %	0 % 0	% 0%	
Other local government financing	0 %	0 %	0 %	0 % 0	% 0%	
Collateral obtained by taking possession: residential and commercial immovable property	92 %	1 %	0 %	0 % 0	% 0 %	
Total assets of the GAR	31.49 %	3.58 %	0.23 % 0.1	9 % 1.10	% 61.76 %	

¹. The institutions shall disclose in this template the key performance indicators of the GAR on the flow of loans (new loans in net terms), calculated using data included in template 1, relating to covered assets, and applying the formulas proposed in this template.



4. KEY PERFORMANCE INDICATOR OF THE GAR IN **TERMS OF FLOW (CAPEX)**


Reference date of T disclosure

% (compared to the flow of total eligible assets)

Climate	change	mitigation	(CCM)	
Cliniate	change	mugation		

Proportion of the total covered assets that finance sectors relevant to the taxonomy (taxonomy-eligible)

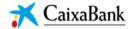
% (compared to the flow of total eligible assets)	Pr (w	oportion of the tota hich are in line with	al covered assets that finance the taxonomy)	sectors relevant	to the taxonomy
			which: statement on the of funds	Of which: transition	Of which: facilitators
GAR - Assets included in the numerator and denominator					
Loans and advances, debt securities and equity instruments not held to negotiate eligibles in the calculation of the GAR	68 %	10 %	0 %	0 %	% 3%
Financial companies	57 %	14 %	0 %	0 %	6 9%
Credit institutions	29 %	4 %	0 %	0 %	6 2%
Loans and advances	29 %	4 %	0 %	0 %	6 2%
Debt securities, including statement on the use of funds	0 %	0 %	0 %	0 %	6 0 %
Equity instruments	0 %	0 %		0 %	6 0%
Other financial undertakings	83 %	22 %	0 %	0 %	6 16 %
Of which investment firms	0 %	0 %	0 %	0 %	6 0%
Loans and advances	0 %	0 %	0 %	0 %	6 0%
Debt securities, including statement on the use of funds	0 %	0 %	0 %	0 %	6 0 %
Equity instruments	0 %	0 %		0 %	6 0 %
Of which management companies	2 %	1 %	0 %	0 %	6 1%
Loans and advances	2 %	1 %	0 %	0 %	6 1%
Debt securities, including statement on the use of funds	0 %	0 %	0 %	0 %	6 0 %
Equity instruments	0 %	0 %		0 %	6 0 %
Of which insurance companies	2 %	2 %	0 %	0 %	6 1%
Loans and advances	2 %	2 %	0 %	0 %	6 1%
Debt securities, including statement on the use of funds	0 %	0 %	0 %	0 %	6 0%
Equity instruments	0 %	0 %		0 %	6 0%
Non-financial undertakings	40 %	14 %	1 %	1 %	6 5%
Loans and advances	39 %	12 %	0 %	1 %	6 5%
Debt securities, including statement on the use of funds	64 %	57 %	43 %	0 %	6 2%
Equity instruments	0 %	0 %		0 %	6 0%
Households	100 %	6 %	0 %	0 %	6 0%
Of which: loans secured by residential immovable property	100 %	7 %	0 %	0 %	6 0%
Of which: loans for renovating buildings	100 %	0 %	0 %	0 %	6 0%
Of which: car loans	100 %	0 %	0 %	0 %	6 0%
Local government financing	0 %	0 %	0 %	0 %	6 0%
Housing financing	100 %	0 %	0 %	0 %	6 0%
Other local government financing	0 %	0 %	0 %	0 %	6 0 %
Collateral obtained by taking possession: residential and commercial immovable property	92 %	1 %	0 %	0 %	6 0%
Total assets of the GAR	32.29 %	4.85 %	0.23 %	0.19 %	6 1.64 %



	Reference date of T disclo	sure				
	Climate change adaptation (CCA) Proportion of the total covered assets that finance sectors relevant to the taxonomy (taxonomy-eligible) Proportion of the total covered assets that finance sectors relevant to the taxonomy (which are in line with the taxonomy)					
% (compared to the flow of total eligible assets)						
		Of which: stat funds	tement on the use of Of whi	ch: facilitators		
GAR - Assets included in the numerator and denominator						
Loans and advances, debt securities and equity instruments not held to negotiate eligibles in the calculation of the GAR	0 %	0 %	0 %	0 %		
Financial companies	0 %	0 %	0 %	0 %		
Credit institutions	0 %	0 %	0 %	0 %		
Loans and advances	0 %	0 %	0 %	0 %		
Debt securities, including statement on the use of funds	0 %	0 %	0 %	0 %		
Equity instruments	0 %	0 %		0 %		
Other financial undertakings	0 %	0 %	0 %	0 %		
Of which investment firms	0 %	0 %	0 %	0 %		
Loans and advances	0 %	0 %	0 %	0 %		
Debt securities, including statement on the use of funds	0 %	0 %	0 %	0 %		
Equity instruments	0 %	0 %		0 %		
Of which management companies	0 %	0 %	0 %	0 %		
Loans and advances	0 %	0 %	0 %	0 %		
Debt securities, including statement on the use of funds	0 %	0 %	0 %	0 %		
Equity instruments	0 %	0 %		0 %		
Of which insurance companies	7 %	0 %	0 %	0 %		
Loans and advances	7 %	0 %	0 %	0 %		
Debt securities, including statement on the use of funds	0 %	0 %	0 %	0 %		
Equity instruments	0 %	0 %		0 %		
Non-financial undertakings	0 %	0 %	0 %	0 %		
Loans and advances	0 %	0 %	0 %	0 %		
Debt securities, including statement on the use of funds	4 %	1 %	0 %	0 %		
Equity instruments	0 %	0 %		0 %		
Households	0 %	0 %	0 %	0 %		
Of which: loans secured by residential immovable property	0 %	0 %	0 %	0 %		
Of which: loans for renovating buildings	0 %	0 %	0 %	0 %		
Of which: car loans						
Local government financing	0 %	0 %	0 %	0 %		
Housing financing	0 %	0 %	0 %	0 %		
Other local government financing	0 %	0 %	0 %	0 %		
Collateral obtained by taking possession: residential and commercial immovable property	0 %	0 %	0 %	0 %		
Total assets of the GAR	0.09 %	0.01 %	0.00 %	0.00 %		
	0.00 //0		0.00 //	0.00 /		



	Reference date of T disclosure					
% (compared to the flow of total eligible assets)		Circular economy (CE)	Pollution (PPC)	Biodiversity and ecosystems (BIO)		
	Proportion of the tota	al covered assets that fi	nance sectors relevant to the taxon	omy (taxonomy-eligible)		
GAR - Assets included in the numerator and denominator						
Loans and advances, debt securities and equity instruments not held to negotiate eligibles in the calculation of the GAR	0 %	6 0%	б О 9	6 0 %		
Financial companies	0 %	6 0%	5 O 9	ω 0 %		
Credit institutions	0 %	6 0%	5 O 9	6 0 %		
Loans and advances	0 %	6 0%	5 O 9	6 0 %		
Debt securities, including statement on the use of funds	0 %	6 0%	5 O 9	6 0 %		
Equity instruments	0 %	6 0%	5 O 9	6 0 %		
Other financial undertakings	0 %	6 0%	5 O 9	6 0 %		
Of which investment firms	0 %	6 0%	5 O 9	6 0 %		
Loans and advances	0 %	6 0%	5 O 9	6 0 %		
Debt securities, including statement on the use of funds	0 %	6 0%	5 O 9	6 0 %		
Equity instruments	0 %	6 0%	5 O 9	6 0 %		
Of which management companies	0 %	6 16%	5 O 9	6 0 %		
Loans and advances	0 %	6 16 %	5 O 9	6 0 %		
Debt securities, including statement on the use of funds	0 %	6 0%	5 O 9	6 0 %		
Equity instruments	0 %	6 0%	5 O 9	6 0 %		
Of which insurance companies	0 %	6 0%	5 O 9	6 0 %		
Loans and advances	0 %	6 0%	5 O 9	6 0 %		
Debt securities, including statement on the use of funds	0 %	6 0%	5 O 9	6 0 %		
Equity instruments	0 %	6 0%	5 O 9	6 0 %		
Non-financial undertakings	0 %	6 0%	5 O 9	6 0 %		
Loans and advances	0 %	6 0%	5 O 9	6 0 %		
Debt securities, including statement on the use of funds	0 %	6 0%	5 O 9	6 0 %		
Equity instruments	0 %	6 0%	5 O 9	6 0 %		
Households		0 %	5			
Of which: loans secured by residential immovable property		0 %	5			
Of which: loans for renovating buildings		0 %	5			
Of which: car loans						
Local government financing	0 %	6 0%	5 O 9	6 0 %		
Housing financing	0 %	6 0%	5 O 9	6 0 %		
Other local government financing	0 %	6 0%	5 O 9	6 0 %		
Collateral obtained by taking possession: residential and commercial immovable property	0 %	6 0%	5 O 9	6 0 %		
Total assets of the GAR	0.00 %	6 0.05 %	o.01 9	6 0.07 %		



	Reference da	ate of T disclosur	e		
	TOTAL				
% (compared to the flow of total eligible assets)	Proportion of (taxonomy-elig	— Proportion of			
	P ta	roportion of the to axonomy (which ar	tal covered assets that finance see e in line with the taxonomy) TOTA	ttors relevant to t L (CCM + CCA)	
		Of whi use of	ch: statement on the Of which: funds transition	Of which: facilitators	- assets
GAR - Assets included in the numerator and denominator					
Loans and advances, debt securities and equity instruments not held to negotiate eligibles in the calculation of the GAR	68 %	10 %	0 %	0%	3 % 29 %
Financial companies	57 %	14 %	0 %	0%	9% 4%
Credit institutions	29 %	4 %	0 %	0%	2% 2%
Loans and advances	29 %	4 %	0 %	0%	2% 2%
Debt securities, including statement on the use of funds	0 %	0 %	0 %	0%	0%
Equity instruments	0 %	0 %		0%	0%
Other financial undertakings	83 %	22 %	0 %	0% 16	5% 2%
Of which investment firms	0 %	0 %	0 %	0%	0%
Loans and advances	0 %	0 %	0 %	0% (0% 0%
Debt securities, including statement on the use of funds	0 %	0 %	0 %	0% (0% 0%
Equity instruments	0 %	0 %		0%	0% 0%
Of which management companies	18 %	1 %	0 %	0%	I% 0%
Loans and advances	18 %	1 %	0 %	0%	1% 0%
Debt securities, including statement on the use of funds	0 %	0 %	0 %	0% (0% 0%
Equity instruments	0 %	0 %		0% (0% 0%
Of which insurance companies	9 %	2 %	0 %	0 %	1% 0%
Loans and advances	9 %	2 %	0 %	0%	I% 09
Debt securities, including statement on the use of funds	0 %	0 %	0 %	0% (0% 0%
Equity instruments	0 %	0 %		0% (0% 0%
Non-financial undertakings	41 %	14 %	1 %	1%	5% 12%
Loans and advances	40 %	12 %	0 %	1%	5% 12%
Debt securities, including statement on the use of funds	68 %	59 %	43 %	0%	2% 0%
Equity instruments	0 %	0 %		0%	0% 0%
Households	100 %	6 %	0 %	0%)% 139
Of which: loans secured by residential immovable property	100 %	7 %	0 %	0%)% 11%
Of which: loans for renovating buildings	100 %	0 %	0 %	0%	0%
Of which: car loans	100 %	0 %	0 %	0%)% 19
Local government financing	0 %	0 %	0 %	0%	0%
Housing financing	100 %	0 %	0 %	0%	0 % 0 %
Other local government financing	0 %	0 %	0 %	0%	0%
Collateral obtained by taking possession: residential and commercial immovable property	92 %	1 %	0 %	0%	0% 0%
Total assets of the GAR	32.51 %	4.87 %	0.23 % 0.1	9 % 1.65	5 % 61.76 %

¹ The institutions shall disclose in this template the key performance indicators of the GAR on the flow of loans (new loans in net terms), calculated using data included in template 1, relating to covered assets, and applying the formulas proposed in this template.



5. KEY PERFORMANCE INDICATOR OF OFF-BALANCE-SHEET EXPOSURES IN TERMS OF FLOW (TURNOVER)

	Reference date of T disclosure						
	Climate change mitig	ation (CCM)					
% (compared to the total eligible off-balance sheet assets)	Proportion of the total eligible)	covered assets that fir	nance sectors relevant to th	e taxonomy (t	axonomy-		
		rtion of the total cover omy (which are in line	ed assets that finance sect with the taxonomy)	ors relevant to	the		
		Of which: si use of fund	atement on the Of whic s transitio		hich: tators		
Financial guarantees (key performance indicator of financial guarantee)	19 %	9 %	0 %	1 %	5 %		
Assets managed (key performance indicator of assets managed)	3 %	1 %	0 %	0 %	0 %		

Reference date of T disclosure

% (compared to the total eligible off-balance sheet assets)	Climate change adaptation (CCA) Proportion of the total covered assets that finance sectors relevant to the taxonomy (taxonomy- eligible)						
		Of which: stateme of funds	ent on the use Of which: facilitators				
	Financial guarantees (key performance indicator of financial guarantee)	0 %	0 %	0 %	0 %		
Assets managed (key performance indicator of assets managed)	0 %	0 %	0 %	0 %			

% (compared to the total eligible off-balance sheet assets)	Reference date of T disclosure					
	Water and marine resources (WTR)	Circular economy (CE)	Pollution (PPC)	Biodiversity a ecosystems (B		
	Proportion of the tota eligible)	l covered assets that fina	ance sectors relevant t	o the taxonomy (tax	konomy-	
Financial guarantees (key performance indicator of financial guarantee)	0 0	% 0	%	0 %	0 %	
Assets managed (key performance indicator of assets managed)	0	% 0	%	0 %	0 %	

Reference date of T disclosure						
TOTAL						
		nce sectors relevant to the	taxonomy (t	axonomy-		
Proportion of the total covered assets that finance sectors relevant to the taxonomy (which are in line with the taxonomy) TOTAL (CCM + CCA)						
	Of which: stat use of funds			hich: tators		
19 %	9 %	0 %	1 %	5 %		
4 %	1 %	0 %	0 %	0 %		
	TOTAL Proportion of the total eligible) (CCM + CCA + Proportion of the total eligible) (CCM + CCA + 19 %	TOTAL Proportion of the total covered assets that finaneligible) (CCM + CCA + WTR + CE + PPC + BIO) Proportion of the total covered taxonomy (which are in line with off which: statuse of funds) 19 % 9 %	TOTAL Proportion of the total covered assets that finance sectors relevant to the eligible) (CCM + CCA + WTR + CE + PPC + BIO) Proportion of the total covered assets that finance sector taxonomy (which are in line with the taxonomy) TOTAL (COS) Of which: statement on the use of funds 19 % 9 % 0 %	TOTAL Proportion of the total covered assets that finance sectors relevant to the taxonomy (taken assets) (CCM + CCA + WTR + CE + PPC + BIO) Proportion of the total covered assets that finance sectors relevant to taxonomy (which are in line with the taxonomy) TOTAL (CCM + CCA) Of which: statement on the Of which: Of which use of funds 19 % 0 % 1 %		

¹ The institutions shall disclose in this template the key performance indicators of off-balance-sheet exposures (financial guarantees ad assets managed) calculated using data included in template 1 relating to the covered assets and applying the formulas proposed in this template.



5. KEY PERFORMANCE INDICATOR OF OFF-BALANCE-SHEET EXPOSURES (CAPEX)

% (compared to the total eligible off-balance sheet assets)	Reference date of T disclosure						
	Climate change mit	igation (CCM)					
	Proportion of the tota eligible)	al covered assets that fin	ance sectors relevant to the	e taxonomy (t	axonomy-		
		portion of the total cover nomy (which are in line v	ed assets that finance secto with the taxonomy)	ors relevant to	o the		
		Of which: st use of funds	atement on the Of which s transitio		hich: tators		
Financial guarantees (key performance indicator of financial guarantee)	23 %	15 %	0 %	1 %	6 %		
Assets managed (key performance indicator of assets managed)	4 %	2 %	0 %	0 %	1 %		

Reference date of T disclosure

% (compared to the total eligible off-balance sheet assets)	Climate change adaptation (CCA) Proportion of the total covered assets that finance sectors relevant to the taxonomy (taxonomy- eligible)						
		Of which: statem of funds	ent on the use Of which: facilitators				
	Financial guarantees (key performance indicator of financial guarantee)	0 %	0 %	0 %	0 %		
Assets managed (key performance indicator of assets managed)	0 %	0 %	0 %	0 %			

Reference date of T disclosure					
Water and marine resources (WTR)	Circular economy (CE)	Pollution (PPC)	Biodiversity ecosystems		
Proportion of the total eligible)	covered assets that find	ance sectors relevant f	to the taxonomy (ta	axonomy-	
0 9	% 0	%	0 %	0 %	
0 9	% 0	%	0 %	0 %	
	Water and marine resources (WTR) Proportion of the total eligible) 0 9	Water and marine resources (WTR)Circular economy (CE)Proportion of the total covered assets that final eligible)0 %	Water and marine resources (WTR)Circular economy (CE)Pollution (PPC)Proportion of the total covered assets that finance sectors relevant religible)0 %0 %	Water and marine resources (WTR)Circular economy (CE)Pollution (PPC)Biodiversity ecosystemsProportion of the total covered assets that finance sectors relevant to the taxonomy (teligible)0 %0 %	

% (compared to the total eligible off-balance sheet assets)	Reference date of T disclosure						
	TOTAL						
		al covered assets that fina + WTR + CE + PPC + BIO)	ance sectors relevant to t	he taxonomy (taxonomy-		
		portion of the total covere momy (which are in line w			o the		
		Of which: sta use of funds	atement on the Of whi transit		/hich: itators		
Financial guarantees (key performance indicator of financial guarantee)	24 %	15 %	0 %	1 %	6 %		
Assets managed (key performance indicator of assets managed)	4 %	2 %	0 %	0 %	1 %		

¹ The institutions shall disclose in this template the key performance indicators of off-balance-sheet exposures (financial guarantees ad assets managed) calculated using data included in template 1 relating to the covered assets and applying the formulas proposed in this template.



5. KEY PERFORMANCE INDICATOR OF OFF-BALANCE-SHEET EXPOSURES IN TERMS OF FLOW (TURNOVER)

	Reference date of T disclosure Climate change mitigation (CCM)						
% (compared to the total eligible off-balance sheet assets)							
	Proportion of the total eligible)	covered assets that fir	nance sectors relevant to th	e taxonomy (t	axonomy-		
		ortion of the total cover omy (which are in line	red assets that finance sect with the taxonomy)	ors relevant to	the		
		Of which: st use of fund	tatement on the Of which s transition		hich: tators		
Financial guarantees (key performance indicator of financial guarantee)	16 %	8 %	0 %	0 %	5 %		
Assets managed (key performance indicator of assets managed)	3 %	1 %	0 %	0 %	0 %		

Reference date of T disclosure

% (compared to the total eligible off-balance sheet assets)	Climate change adaptation (CCA)						
	Proportion of the total covered eligible)	d assets that finance sectors re	levant to the taxonomy	(taxonomy-			
	Proportion of the total covered assets that finance sectors relevant to the taxonomy (which are in line with the taxonomy)						
		Of which: stateme of funds	ent on the use Of which facilitate				
Financial guarantees (key performance indicator of financial guarantee)	0 %	0 %	0 %	0 %			
Assets managed (key performance indicator of assets managed)	0 %	0 %	0 %	0 %			

% (compared to the total eligible off-balance sheet assets)	Reference date of T disclosure					
	Water and marine resources (WTR)	Circular economy (CE)	Pollution (PPC)	Biodiversity and ecosystems (BIO)		
	Proportion of the total covered assets that finance sectors relevant to the taxonomy (taxonomy- eligible)					
Financial guarantees (key performance indicator of financial guarantee)	0	% 0	1 %	0 % 0		
Assets managed (key performance indicator of assets managed)	0	% 0	1 %	0 % 0		

	Reference date of T disclosure						
% (compared to the total eligible off-balance sheet assets)	TOTAL						
		otal covered assets that finan A + WTR + CE + PPC + BIO)	ce sectors relevant to the	taxonomy (ta	axonomy-		
	Proportion of the total covered assets that finance sectors relevant to the taxonomy (which are in line with the taxonomy) TOTAL (CCM + CCA)						
		Of which: state use of funds	ement on the Of which: transition				
Financial guarantees (key performance indicator of financial guarantee)	17 %	8 %	0 %	0 %	5 %		
Assets managed (key performance indicator of assets managed)	4 %	1 %	0 %	0 %	0 %		
	1,0		0,0	0 /0			

^{1.} The institutions shall disclose in this template the key performance indicators of off-balance-sheet exposures (financial guarantees ad assets managed) calculated using data included in template 1 relating to the covered assets and applying the formulas proposed in this template.



5. KEY PERFORMANCE INDICATOR OF OFF-BALANCE-SHEET EXPOSURES IN TERMS OF FLOW (CAPEX)

% (compared to the total eligible off-balance sheet assets)	Reference date of T disclosure						
	Climate change mit	igation (CCM)					
	Proportion of the total eligible)	al covered assets that find	ance sectors relevant to th	ie taxonomy (i	axonomy-		
		oortion of the total covere nomy (which are in line v	ed assets that finance sect vith the taxonomy)	ors relevant to	o the		
		Of which: sta use of funds	atement on the Of whic transiti		hich: tators		
Financial guarantees (key performance indicator of financial guarantee)	19 %	13 %	0 %	0 %	5 %		
Assets managed (key performance indicator of assets managed)	4 %	2 %	0 %	0 %	1 %		

Reference date of T disclosure

% (compared to the total eligible off-balance sheet assets)	Climate change adaptation (CCA)						
	Proportion of the total covered assets that finance sectors relevant to the taxonomy (taxonomy eligible)						
	Proportion of the total covered assets that finance sectors relevant to the taxonomy (which are in line with the taxonomy)						
		Of which: statem of funds	nent on the use Of which: facilitators				
Financial guarantees (key performance indicator of financial guarantee)	0 %	0 %	0 %	0 %			
Assets managed (key performance indicator of assets managed)	0 %	0 %	0 %	0 %			

	Reference date of T disclosure					
% (compared to the total eligible off-balance sheet assets)	Water and marine resources (WTR)	Circular economy (CE)	Pollution (PPC)	Biodiversity ecosystems		
	Proportion of the tota eligible)	l covered assets that fin	ance sectors relevant	to the taxonomy (t	taxonomy-	
Financial guarantees (key performance indicator of financial guarantee)	0	% 0	%	0 %	0 %	
Assets managed (key performance indicator of assets managed)	0	% 0	%	0 %	0 %	

% (compared to the total eligible off-balance sheet assets)	Reference date of T disclosure					
	TOTAL					
		al covered assets that fin + WTR + CE + PPC + BIO)	ance sectors relevant to	the taxonomy	(taxonomy-	
		portion of the total cover pnomy (which are in line v				
		Of which: st use of funds	atement on the Of wh		which: ilitators	
Financial guarantees (key performance indicator of financial guarantee)	20 %	13 %	0 %	0 %	5 %	
Assets managed (key performance indicator of assets managed)	4 %	2 %	0 %	0 %	1 %	

^{1.} The institutions shall disclose in this template the key performance indicators of off-balance-sheet exposures (financial guarantees ad assets managed) calculated using data included in template 1 relating to the covered assets and applying the formulas proposed in this template.



TEMPLATE 1. ACTIVITIES RELATED TO NUCLEAR ENERGY AND FOSSIL GAS

	Nuclear energy related activities	
1	The undertaking carries out, funds or has exposures to research, development, demonstration and deployment of innovative electricity generation facilities that produce energy from nuclear processes with minimal waste from the fuel cycle.	No
2	The undertaking carries out, funds or has exposures to construction and safe operation of new nuclear installations to produce electricity or process heat, including for the purposes of district heating or industrial processes such as hydrogen production, as well as their safety upgrades, using best available technologies.	Yes
3	The undertaking carries out, funds or has exposures to safe operation of existing nuclear installations that produce electricity or process heat, including for the purposes of district heating or industrial processes such as hydrogen production from nuclear energy, as well as their safety upgrades.	Yes
	Fossil gas related activities	
4	The undertaking carries out, funds or has exposures to construction or operation of electricity generation facilities that produce electricity using fossil gaseous fuels.	No
5	The undertaking carries out, funds or has exposures to construction, refurbishment, and operation of combined heat/cool and power generation facilities using fossil gaseous fuels.	Yes
6	The undertaking carries out, funds or has exposures to construction, refurbishment and operation of heat generation facilities that produce heat/cool using fossil gaseous fuels.	No



TEMPLATE 2. ECONOMIC ACTIVITIES IN LINE WITH THE TAXONOMY (DENOMINATOR) (TURNOVER)

Amount and proportion (the information must be presented in monetary amounts and in percentage					
CCM+C	CCM+CCA		tigation (CCM)	Climate change ad	aptation (CCA)
Million of euros	%	Million of euros	%	Million of euros	%
0	0.00%	0	0.00%	_	0.00%
0	0.00%	0	0.00%	_	0.00%
0	0.00%	0	0.00%	_	0.00%
_	0.00%	_	0.00%	_	0.00%
0	0.00%	0	0.00%	_	0.00%
0	0.00%	0	0.00%	_	0.00%
12,617	3.05%	12,549	3.03%	68	0.02%
414,314	100.00%	414,314	100.00%	414,314	100.00%
	CCM+C Million of euros	CCM+CCA Million of euros % 0 0.00% 0 0.00% 0 0.00% 0 0.00% 0 0.00% 0 0.00% 0 0.00% 12,617 3.05%	CCM+CCA Climate change mi Million of euros % Million of euros 0 0.00% 0 0 0.00% 0 0 0.00% 0 0 0.00% 0 0 0.00% 0 0 0.00% 0 0 0.00% 0 10 0.00% 0 12,617 3.05% 12,549	CCM+CCA Climate change mitigation (CCM) Million of euros % 0 0.00% 0 0.00% 0 0.00% 0 0.00% 0 0.00% 0 0.00% 0 0.00% 0 0.00% 0 0.00% 0 0.00% 0 0.00% 0 0.00% 0 0.00% 0 0.00% 0 0.00% 0 0.00% 12,617 3.05% 12,549 3.03%	CCM+CCA Climate change mitigation (CCM) Climate change ad Million of euros % Million of euros % Million of euros 0 0.00% 0 0.00% – 0 0.00% 0 0.00% – 0 0.00% 0 0.00% – 0 0.00% 0 0.00% – 0 0.00% 0 0.00% – 0 0.00% 0 0.00% – 0 0.00% 0 0.00% – 0 0.00% 0 0.00% – 0 0.00% 0 0.00% – 12,617 3.05% 12,549 3.03% 68



TEMPLATE 2. ECONOMIC ACTIVITIES IN LINE WITH THE TAXONOMY (DENOMINATOR) (CAPEX)

Amount and proportion (the information must be presented in monetary amounts and in percentages)							
CCM+CCA		Climate change mitigation (CCM)		Climate change adaptation (C			
Million of euros	%	Million of euros	%	Million of euros	%		
_	0.00%	_	0.00%	_	0.00%		
0	0.00%	0	0.00%	_	0.00%		
0	0.00%	0	0.00%	_	0.00%		
8	0.00%	8	0.00%	_	0.00%		
3	0.00%	3	0.00%	_	0.00%		
0	0.00%	0	0.00%	_	0.00%		
16,291	3.93%	16,125	3.89%	166	0.04%		
414,314	100.00%	414,314	100.00%	414,314	100.00%		
	CCM+C Million of euros 0 0 8 3 3 0 16,291	CCM+CCA Million of euros % — 0.00% 0 0.00% 0 0.00% 3 0.00% 0 0.00% 3 0.00% 16,291 3.93%	CCM+CCA Climate change mi Million of euros % Million of euros — 0.00% — 0 0.00% 0 0 0.00% 0 3 0.00% 3 0 0.00% 3 16,291 3.93% 16,125	CCM+CCA Climate change mitigation (CCM) Million of euros % — 0.00% — 0.00% 0 0.00% 0 0.00% 0 0.00% 0 0.00% 3 0.00% 3 0.00% 16,291 3.93% 16,125 3.89%	CCM+CCA Climate change mitigation (CCM) Climate change ad Million of euros % Million of euros % Million of euros 0.00% 0.00% 0 0.00% 0 0.00% 0 0.00% 0 0.00% 0 0.00% 0 0.00% 3 0.00% 8 0.00% 3 0.00% 3 0.00% 16,291 3.93% 16,125 3.89% 166		



TEMPLATE 3. ECONOMIC ACTIVITIES IN LINE WITH THE TAXONOMY (NUMERATOR) (TURNOVER)

	Amount and proportion (the information must be presented in monetary amounts and in percentag					
	CCM+CCA		Climate change mitigation (CCM)		Climate change ad	aptation (CCA)
Economic activities	Million of euros	%	Million of euros	%	Million of euros	%
Amount and proportion of taxonomy-aligned economic activity referred to in Section 4.26 of Annexes I and II to (EU) Delegated Regulation 2021/2139 in the numerator of the applicable KPI	0	0.00%	0	0.00%	_	0.00%
Amount and proportion of taxonomy-aligned economic activity referred to in Section 4.27 of Annexes I and II to (EU) Delegated Regulation 2021/2139 in the numerator of the applicable KPI	0	0.00%	0	0.00%	_	0.00%
Amount and proportion of taxonomy-aligned economic activity referred to in Section 4.28 of Annexes I and II to (EU) Delegated Regulation 2021/2139 in the numerator of the applicable KPI	15	0.12%	15	0.12%	_	0.00%
Amount and proportion of taxonomy-aligned economic activity referred to in Section 4.29 of Annexes I and II to (EU) Delegated Regulation 2021/2139 in the numerator of the applicable KPI	0	0.00%	0	0.00%	_	0.00%
Amount and proportion of taxonomy-aligned economic activity referred to in Section 4.30 of Annexes I and II to (EU) Delegated Regulation 2021/2139 in the numerator of the applicable KPI	0	0.00%	0	0.00%	0	0.04%
Amount and proportion of taxonomy-aligned economic activity referred to in Section 4.31 of Annexes I and II to (EU) Delegated Regulation 2021/2139 in the numerator of the applicable KPI	0	0.00%	0	0.00%	_	0.00%
Amount and proportion of other taxonomy-aligned economic activities not referred to in rows 1 to 6 above in the numerator of the applicable KPI	12,601	99.88%	12,534	99.88%	68	99.96%
Total amount and proportion of taxonomy-aligned economic activities in the numerator of the applicable KPI	12,617	100.00%	12,549	100.00%	68	100.00%



TEMPLATE 3. ECONOMIC ACTIVITIES IN LINE WITH THE TAXONOMY (NUMERATOR) (CAPEX)

	Amount and proportion (the information must be presented in monetary amounts and in percentag					
	CCM+CCA		Climate change mi	tigation (CCM)	Climate change ad	aptation (CCA)
Economic activities	Million of euros	%	Million of euros	%	Million of euros	%
Amount and proportion of taxonomy-aligned economic activity referred to in Section 4.26 of Annexes I and II to (EU) Delegated Regulation 2021/2139 in the numerator of the applicable KPI	0	0.00%	0	0.00%	_	0.00%
Amount and proportion of taxonomy-aligned economic activity referred to in Section 4.27 of Annexes I and II to (EU) Delegated Regulation 2021/2139 in the numerator of the applicable KPI	2	0.01%	2	0.01%	_	0.00%
Amount and proportion of taxonomy-aligned economic activity referred to in Section 4.28 of Annexes I and II to (EU) Delegated Regulation 2021/2139 in the numerator of the applicable KPI	18	0.11%	18	0.11%	_	0.00%
Amount and proportion of taxonomy-aligned economic activity referred to in Section 4.29 of Annexes I and II to (EU) Delegated Regulation 2021/2139 in the numerator of the applicable KPI	9	0.06%	9	0.06%	_	0.00%
Amount and proportion of taxonomy-aligned economic activity referred to in Section 4.30 of Annexes I and II to (EU) Delegated Regulation 2021/2139 in the numerator of the applicable KPI	5	0.03%	5	0.03%	_	0.00%
Amount and proportion of taxonomy-aligned economic activity referred to in Section 4.31 of Annexes I and II to (EU) Delegated Regulation 2021/2139 in the numerator of the applicable KPI	2	0.01%	2	0.01%	_	0.00%
Amount and proportion of other taxonomy-aligned economic activities not referred to in rows 1 to 6 above in the numerator of the applicable KPI	16,268	99.78%	16,101	99.78%	166	100.00%
Total amount and proportion of taxonomy-aligned economic activities in the numerator of the applicable KPI	16,303	100.00%	16,136	100.00%	166	100.00%



TEMPLATE 4. ECONOMIC ACTIVITIES ELIGIBLE ACCORDING TO THE TAXONOMY BUT NOT IN LINE THEREWITH (TURNOVER)

Amount and proportion (the information must be presented in monetary amounts and in percentages)						
CCM+C	CCM+CCA		tigation (CCM)	Climate change ad	aptation (CCA)	
Million of euros	%	Million of euros	%	Million of euros	%	
0	0.00%	0	0.00%	_	0.00%	
0	0.00%	0	0.00%	_	0.00%	
0	0.00%	0	0.00%	_	0.00%	
206	0.05%	206	0.05%	_	0.00%	
7	0.00%	7	0.00%	0	0.00%	
0	0.00%	0	0.00%	_	0.00%	
163,845	39.55%	163,713	39.51%	132	0.03%	
164,058	39.60%	163,926	39.57%	132	0.03%	
	CCM+C Million of euros 0 0 0 206 7 0 163,845	CCM+CCA Million of euros % 0 0.00% 0 0.00% 0 0.00% 0 0.00% 206 0.05% 7 0.00% 0 0.00% 163,845 39.55%	CCM+CCA Climate change mi Million of euros % Million of euros 0 0.00% 0 0 0.00% 0 0 0.00% 0 0 0.00% 0 206 0.05% 206 7 0.00% 7 0 0.00% 0 163,845 39.55% 163,713	CCM+CCA Climate change mitigation (CCM) Million of euros % 0 0.00% 0 0.00% 0 0.00% 0 0.00% 0 0.00% 0 0.00% 0 0.00% 0 0.00% 0 0.00% 0 0.00% 0 0.00% 0 0.00% 206 0.05% 206 0.05% 7 0.00% 7 0.00% 0 0.00% 0 0.00% 163,845 39.55% 163,713 39.51%	CCM+CCA Climate change mitigation (CCM) Climate change add Million of euros % Million of euros % Million of euros 0 0.00% 0 0.00% 0 0.00% 0 0.00% 0 0.00% 0 0.00% 0 0.00% 0 0.00% 206 0.05% 206 0.05% 7 0.00% 7 0.00% 0 0 0.00% 0 0.00% 163,845 39.55% 163,713 39.51% 132	



TEMPLATE 4. ECONOMIC ACTIVITIES ELIGIBLE ACCORDING TO THE TAXONOMY BUT NOT IN LINE THEREWITH (CAPEX)

CCM+C Million of euros	-	Climate change mi	tigation (CCM)	Climate change ada	ntation (CCA)
Million of euros	0/		Climate change mitigation (CCM)		aptation (CCA)
	%	Million of euros	%	Million of euros	%
_	0.00%	_	0.00%	-	0.00%
0	0.00%	0	0.00%	-	0.00%
0	0.00%	0	0.00%	-	0.00%
83	0.02%	83	0.02%	0	0.00%
2	0.00%	2	0.00%	0	0.00%
0	0.00%	0	0.00%	_	0.00%
163,303	39.42%	163,116	39.37%	187	0.05%
163,388	39.44%	163,201	39.39%	187	0.05%
	 0 0 83 2 0 163,303	- 0.00% 0 0.00% 0 0.00% 83 0.02% 2 0.00% 0 0.00% 163,303 39.42%	- 0.00% - 0 0.00% 0 0 0.00% 0 0 0.00% 0 83 0.02% 83 2 0.00% 2 0 0.00% 0 163,303 39.42% 163,116	0.00% 0.00% 0 0.00% 0 0.00% 0 0.00% 0 0.00% 0 0.00% 0 0.00% 83 0.02% 83 0.02% 2 0.00% 2 0.00% 0 0.00% 0 0.00% 163,303 39.42% 163,116 39.37%	- 0.00% - 0.00% - 0 0.00% 0 0.00% - 0 0.00% 0 0.00% - 83 0.02% 83 0.02% 0 2 0.00% 2 0.00% - 0 0.00% 2 0.00% 0 163,303 39.42% 163,116 39.37% 187



TEMPLATE 5. NON-ELIGIBLE ECONOMIC ACTIVITIES AS PER THE TAXONOMY (TURNOVER)

Economic activities	Million of euros	Percentage
Amount and proportion of economic activity referred to in row 1 of Template 1 that is taxonomy-non-eligible in accordance with Section 4.26 of Annexes I and II to Delegated Regulation 2021/2139 in the denominator of the applicable KPI	0	0.00%
Amount and proportion of economic activity referred to in row 2 of Template 1 that is taxonomy-non-eligible in accordance with Section 4.27 of Annexes I and II to Delegated Regulation 2021/2139 in the denominator of the applicable KPI	0	0.00%
Amount and proportion of economic activity referred to in row 3 of Template 1 that is taxonomy-non-eligible in accordance with Section 4.28 of Annexes I and II to Delegated Regulation 2021/2139 in the denominator of the applicable KPI	95	0.02%
Amount and proportion of economic activity referred to in row 4 of Template 1 that is taxonomy-non-eligible in accordance with Section 4.29 of Annexes I and II to Delegated Regulation 2021/2139 in the denominator of the applicable KPI	1	0.00%
Amount and proportion of economic activity referred to in row 5 of Template 1 that is taxonomy-non-eligible in accordance with Section 4.30 of Annexes I and II to Delegated Regulation 2021/2139 in the denominator of the applicable KPI	0	0.00%
Amount and proportion of economic activity referred to in row 6 of Template 1 that is taxonomy-non-eligible in accordance with Section 4.31 of Annexes I and II to Delegated Regulation 2021/2139 in the denominator of the applicable KPI	0	0.00%
Amount and proportion of other taxonomy-non-eligible economic activities not referred to in rows 1 to 6 above in the denominator of the applicable KPI	237,542	57.33%
Total amount and proportion of taxonomy-non-eligible economic activities in the denominator of the applicable KPI	237,639	57.36%



TEMPLATE 5. NON-ELIGIBLE ECONOMIC ACTIVITIES AS PER THE TAXONOMY (CAPEX)

Economic activities	Million of euros	Percentage
Amount and proportion of economic activity referred to in row 1 of Template 1 that is taxonomy-non-eligible in accordance with Section 4.26 of Annexes I and II to Delegated Regulation 2021/2139 in the denominator of the applicable KPI	0	0.00%
Amount and proportion of economic activity referred to in row 2 of Template 1 that is taxonomy-non-eligible in accordance with Section 4.27 of Annexes I and II to Delegated Regulation 2021/2139 in the denominator of the applicable KPI	0	0.00%
Amount and proportion of economic activity referred to in row 3 of Template 1 that is taxonomy-non-eligible in accordance with Section 4.28 of Annexes I and II to Delegated Regulation 2021/2139 in the denominator of the applicable KPI	108	0.03%
Amount and proportion of economic activity referred to in row 4 of Template 1 that is taxonomy-non-eligible in accordance with Section 4.29 of Annexes I and II to Delegated Regulation 2021/2139 in the denominator of the applicable KPI	1	0.00%
Amount and proportion of economic activity referred to in row 5 of Template 1 that is taxonomy-non-eligible in accordance with Section 4.30 of Annexes I and II to Delegated Regulation 2021/2139 in the denominator of the applicable KPI	0	0.00%
Amount and proportion of economic activity referred to in row 6 of Template 1 that is taxonomy-non-eligible in accordance with Section 4.31 of Annexes I and II to Delegated Regulation 2021/2139 in the denominator of the applicable KPI	_	0.00%
Amount and proportion of other taxonomy-non-eligible economic activities not referred to in rows 1 to 6 above in the denominator of the applicable KPI	234,513	56.60%
Total amount and proportion of taxonomy-non-eligible economic activities in the denominator of the applicable KPI	234,622	56.63%



Templates Pension plans and EPSV business (VidaCaixa)

		Pension plans and EPS	V
Template for the key indicator of gains or losses of asset managers	Indicator	Million of euros	%
The weighted average value of all investments aimed at financing economic activities that are in line with the taxonomy or are linked to these activities, in relation to the value of the total assets covered by the KPI, with the	Turnover-based: %	767.2	2.48%
following weightings for investments in companies	CapEx-based: %	1,071.7	3.46%
The percentage of the assets covered by the KPI in relation to the total investments of insurance or reinsurance companies (total assets managed). Except investments in sovereign entities	Coverage ratio: %	30,982.4	72.30%
Additional and complementary disclosures: breakdown of the KPI denominator			
The percentage of derivatives1 in relation to the total assets covered by the KPI ¹	%	1,935.8	6.25%
Proportion of exposures to financial and non-financial companies that are EU members not subject to Articles	Non-financial undertaking: %	250.4	0.81%
19bis and 29bis of Directive 2013/34/EU in total assets covered by the KPI	Financial companies: %	204.3	0.66%
Proportion of exposures to financial and non-financial companies of non-EU countries not subject to Articles 19bis and 29bis of Directive 2013/34/EU in total assets covered by the KPI	Non-financial undertaking: %	12,197.5	39.37%
	Financial companies: %	2,805.4	9.05%
Proportion of exposures to financial and non-financial companies subject to Articles 19bis and 29bis of Directive	Non-financial undertaking: %	4,234.4	13.67%
2013/34/EU in total assets covered by the KPI	Financial companies: %	2,110.4	6.81%
The proportion of exposures to other counterparties in the total assets covered by the KPI	%	7,244.2	23.38%
The value of all investments financing not taxonomy-eligible economic activities, in relation to the value of the total assets covered by the KPI	%	26,911.9	86.86%
The value of all investments financing taxonomy-eligible economic activities, but are not in line therewith, in relation to the value of the total assets covered by the KPI ²	%	3,303.3	10.66%
Additional and complementary disclosures: breakdown of the KPI numerator			
	Non-financial companies over the business volume: %	327.2	1.06%
The proportion of exposures in line with the taxonomy versus financial and non-financial companies subject to Articles 19bis and 29bis in the total assets covered by the KPI	Financial companies over the business volume: %	61.5	0.20%
	Non-financial companies over the CapEx: %	601.8	1.94%
	Financial companies over the CapEx: %	91.3	0.29%
The proportion of exposures in line with the taxonomy versus other counterparties in the total assets covered	Turnover-based: %	378.5	1.22%
by the KPI	Over the CapEx volume: %	378.5	1.22%

¹ Includes investment derivatives such as futures and options.

² The value of investments funding economic activities that are eligible under the taxonomy but do not fully comply amounts to 10.66% of the total assets measured by the KPI. Of this, 8.40% qualifies towards climate-related goals (Objectives 1 and 2), while 2.26% aligns with non-climate objectives (Objectives 4-6).

Note: For the insurance, pension plan, and voluntary social welfare fund sectors, the eligibility and alignment of portfolio components were assessed using data directly reported by the companies involved, which was supplied by the ESG data specialist, Clarity AI.



		Pension plans and EPSV		
Template for the key indicator of gains or losses of asset managers	Indicator	Million of euros	%	
Breakdown of the KPI numerator by environmental objective				
Activities that are in line with the taxonomy, provided that the assessment of social guarantees and the lack	of significant damage is positive:			
	Total over the turnover: %	757.5	2.44%	
1) Climate change mitigation	Total over the CapEx volume: %	1,070.9	3.46%	
	Transition activities over the turnover: %	11.7	0.04%	
	Transition activities over the CapEx volume: %	32.0	0.10%	
	Facilitating activities over the turnover: %	235.8	0.76%	
	Facilitating activities over the CapEx volume: %	331.9	1.07%	
	Total over the turnover: %	9.7	0.03%	
2) Climate change adaptation	Total over the CapEx volume: %	0.8	0.00%	
	Facilitating activities over the turnover: %	2.9	0.01%	
	Facilitating activities over the CapEx volume: %	-	0.00%	
	Total over the turnover: %	ND	ND	
	Total over the CapEx volume: %	ND	ND	
2) Sustainable use and protection of water and marine recourses	Transition activities over the turnover: %	ND	ND	
3) Sustainable use and protection of water and marine resources	Transition activities over the CapEx volume: %	ND	ND	
	Facilitating activities over the turnover: %	ND	ND	
	Facilitating activities over the CapEx volume: %	ND	ND	



Template for the key indicator of gains or losses of asset managers	Indicator	Million of euros	%	
	Total over the turnover: %	ND	ND	
	Total over the CapEx volume: %	ND	ND	
4) Transition to a circular economy	Transition activities over the turnover: %	ND	ND	
	Transition activities over the CapEx volume: %	ND	ND	
	Facilitating activities over the turnover: %	ND	ND	
	Facilitating activities over the CapEx volume: %	ND	ND	
	Total over the turnover: %	ND	ND	
	Total over the CapEx volume: %	ND	ND	
5) Pollution prevention and control	Transition activities over the turnover: %	ND	ND	
	Transition activities over the CapEx volume: %	ND	ND	
	Facilitating activities over the turnover: %	ND	ND	
	Facilitating activities over the CapEx volume: %	ND	ND	
	Total over the turnover: %	ND	ND	
	Total over the CapEx volume: %	ND	ND	
6) Protection and restoration of biodiversity and ecosystems	Transition activities over the turnover: %	ND	ND	
of Protection and restoration of biodiversity and ecosystems	Transition activities over the CapEx volume: %	ND	ND	
	Facilitating activities over the turnover: %	ND	ND	
	Facilitating activities over the CapEx volume: %	ND	ND	



Templates nuclear energy and gas (Pension plans and EPSV)

Template 1 - Activities related to nuclear energy and fossil gas	Indicator	Pension plans and EPSV (breakdown Annex IV)
Nuclear energy related activities		
1. The undertaking carries out, funds or has exposures to research, development, demonstration and deployment of innovative electricity generation facilities that produce energy from nuclear processes with minimal waste from the fuel cycle.	YES/NO	YES
The undertaking carries out, funds or has exposures to construction and safe operation of new nuclear installations to produce electricity or process heat, including for the purposes of district heating or industrial processes such as hydrogen production, as well as their safety upgrades, using best available technologies.	YES/NO	YES
3. The undertaking carries out, funds or has exposures to safe operation of existing nuclear installations that produce electricity or process heat, including for the purposes of district heating or industrial processes such as hydrogen production from nuclear energy, as well as their safety upgrades.	YES/NO	YES
Fossil gas related activities		
4. The undertaking carries out, funds or has exposures to construction or operation of electricity generation facilities that produce electricity using fossil gaseous fuels.	YES/NO	YES
5. The undertaking carries out, funds or has exposures to construction, refurbishment, and operation of combined heat/cool and power generation facilities using fossil gaseous fuels.	YES/NO	YES
6. The undertaking carries out, funds or has exposures to construction, refurbishment and operation of heat generation facilities that produce heat/cool using fossil gaseous fuels.	YES/NO	YES



Template 2 - Economic activities in line with the taxonomy (denominator) - Turnover-	(CCM + CCA) Climate		Climate change mitigation		Adaptation to climate change	
based	Million of euros	%	Million of euros	%	Million of euros	%
1. Amount and proportion of taxonomy-aligned economic activity referred to in Section 4.26 of Annexes I and II to (EU) Delegated Regulation 2021/2139 in the denominator of the applicable KPI	0.01	0.00%	0.01	0.00%	_	0.00%
2. Amount and proportion of taxonomy-aligned economic activity referred to in Section 4.27 of Annexes I and II to (EU) Delegated Regulation 2021/2139 in the denominator of the applicable KPI	0.02	0.00%	0.02	0.00%	_	0.00%
3. Amount and proportion of taxonomy-aligned economic activity referred to in Section 4.28 of Annexes I and II to (EU) Delegated Regulation 2021/2139 in the denominator of the applicable KPI	2.01	0.01%	2.01	0.01%	_	0.00%
4. Amount and proportion of taxonomy-aligned economic activity referred to in Section 4.29 of Annexes I and II to (EU) Delegated Regulation 2021/2139 in the denominator of the applicable KPI	0.00	0.00%	0.00	0.00%	_	0.00%
5. Amount and proportion of taxonomy-aligned economic activity referred to in Section 4.30 of Annexes I and II to (EU) Delegated Regulation 2021/2139 in the denominator of the applicable KPI	0.09	0.00%	0.09	0.00%	_	0.00%
6. Amount and proportion of taxonomy-aligned economic activity referred to in Section 4.31 of Annexes I and II to (EU) Delegated Regulation 2021/2139 in the denominator of the applicable KPI	0.10	0.00%	0.10	0.00%	_	0.00%
7. Amount and proportion of other taxonomy-aligned economic activities not referred to in rows 1 to 6 above in the denominator of the applicable KPI	765.00	2.47%	755.27	2.44%	9.73	0.03%
8. Total applicable KPI	30,982.41	100.00%	30,982.41	100.00%	30,982.41	100.00%



Template 2 - Economic activities in line with the taxonomy (denominator) - CapEx-	(CCM + CCA)		Climate change mitigation		Adaptation to climate change	
based	Million of euros	%	Million of euros	%	Million of euros	%
 Amount and proportion of taxonomy-aligned economic activity referred to in Section 4.26 of Annexes I and II to (EU) Delegated Regulation 2021/2139 in the denominator of the applicable KPI 	0.01	0.00%	0.01	0.00%	_	0.00%
2. Amount and proportion of taxonomy-aligned economic activity referred to in Section 4.27 of Annexes I and II to (EU) Delegated Regulation 2021/2139 in the denominator of the applicable KPI	0.20	0.00%	0.20	0.00%	_	0.00%
3. Amount and proportion of taxonomy-aligned economic activity referred to in Section 4.28 of Annexes I and II to (EU) Delegated Regulation 2021/2139 in the denominator of the applicable KPI	1.49	0.00%	1.49	0.00%	-	0.00%
4. Amount and proportion of taxonomy-aligned economic activity referred to in Section 4.29 of Annexes I and II to (EU) Delegated Regulation 2021/2139 in the denominator of the applicable KPI	0.13	0.00%	0.13	0.00%	_	0.00%
5. Amount and proportion of taxonomy-aligned economic activity referred to in Section 4.30 of Annexes I and II to (EU) Delegated Regulation 2021/2139 in the denominator of the applicable KPI	0.59	0.00%	0.59	0.00%	_	0.00%
6. Amount and proportion of taxonomy-aligned economic activity referred to in Section 4.31 of Annexes I and II to (EU) Delegated Regulation 2021/2139 in the denominator of the applicable KPI	0.04	0.00%	0.04	0.00%	_	0.00%
7. Amount and proportion of other taxonomy-aligned economic activities not referred to in rows 1 to 6 above in the denominator of the applicable KPI	1,069.22	3.45%	1,068.43	3.45%	0.79	0.00%
8. Total applicable KPI	30,982.41	100.00%	30,982.41	100.00%	30,982.41	100.00%



Template 3 - Economic activities in line with the taxonomy (numerator) - Turnover-	(CCM + CCA)		Climate change mitigation		Adaptation to climate change	
based	Million of euros	%	Million of euros	%	Million of euros	%
 Amount and proportion of taxonomy-aligned economic activity referred to in Section 4.26 of Annexes I and II to (EU) Delegated Regulation 2021/2139 in the numerator of the applicable KPI 	0.01	0.00%	0.01	0.00%	_	0.00%
2. Amount and proportion of taxonomy-aligned economic activity referred to in Section 4.27 of Annexes I and II to (EU) Delegated Regulation 2021/2139 in the numerator of the applicable KPI	0.02	0.00%	0.02	0.00%	_	0.00%
3. Amount and proportion of taxonomy-aligned economic activity referred to in Section 4.28 of Annexes I and II to (EU) Delegated Regulation 2021/2139 in the numerator of the applicable KPI	2.01	0.26%	2.01	0.26%	_	0.00%
4. Amount and proportion of taxonomy-aligned economic activity referred to in Section 4.29 of Annexes I and II to (EU) Delegated Regulation 2021/2139 in the numerator of the applicable KPI	0.00	0.00%	0.00	0.00%	_	0.00%
5. Amount and proportion of taxonomy-aligned economic activity referred to in Section 4.30 of Annexes I and II to (EU) Delegated Regulation 2021/2139 in the numerator of the applicable KPI	0.09	0.01%	0.09	0.01%	_	0.00%
6. Amount and proportion of taxonomy-aligned economic activity referred to in Section 4.31 of Annexes I and II to (EU) Delegated Regulation 2021/2139 in the numerator of the applicable KPI	0.10	0.01%	0.10	0.01%	_	0.00%
7. Amount and proportion of other taxonomy-aligned economic activities not referred to in rows 1 to 6 above in the numerator of the applicable KPI	765.00	99.71%	755.27	99.71%	9.73	100%
8. Total amount and proportion of taxonomy-aligned economic activities in the numerator of the applicable KPI	767.23	100%	757.49	100%	9.73	100%



	(CCM + CCA)		Climate change mitigation		Adaptation to climate change	
Template 3 - Economic activities in line with the taxonomy (numerator) - CapEx-based	Million of euros	%	Million of euros	%	Million of euros	%
1. Amount and proportion of taxonomy-aligned economic activity referred to in Section 4.26 of Annexes I and II to (EU) Delegated Regulation 2021/2139 in the numerator of the applicable KPI	0.01	0.00%	0.01	0.00%	_	0.00%
2. Amount and proportion of taxonomy-aligned economic activity referred to in Section 4.27 of Annexes I and II to (EU) Delegated Regulation 2021/2139 in the numerator of the applicable KPI	0.20	0.02%	0.20	0.02%	_	0.00%
3. Amount and proportion of taxonomy-aligned economic activity referred to in Section 4.28 of Annexes I and II to (EU) Delegated Regulation 2021/2139 in the numerator of the applicable KPI	1.49	0.14%	1.49	0.14%	_	0.00%
4. Amount and proportion of taxonomy-aligned economic activity referred to in Section 4.29 of Annexes I and II to (EU) Delegated Regulation 2021/2139 in the numerator of the applicable KPI	0.13	0.01%	0.13	0.01%	_	0.00%
5. Amount and proportion of taxonomy-aligned economic activity referred to in Section 4.30 of Annexes I and II to (EU) Delegated Regulation 2021/2139 in the numerator of the applicable KPI	0.59	0.05%	0.59	0.05%	_	0.00%
6. Amount and proportion of taxonomy-aligned economic activity referred to in Section 4.31 of Annexes I and II to (EU) Delegated Regulation 2021/2139 in the numerator of the applicable KPI	0.04	0.00%	0.04	0.00%	_	0.00%
7. Amount and proportion of other taxonomy-aligned economic activities not referred to in rows 1 to 6 above in the numerator of the applicable KPI	1,069.22	99.77%	1,068.43	99.77%	0.79	100%
8. Total amount and proportion of taxonomy-aligned economic activities in the numerator of the applicable KPI	1,071.67	100%	1,070.89	100%	0.79	100%



Template 4 - Taxonomy-eligible economic activities, but not in line therewith -	(CCM + CCA)		Climate change mitigation		Adaptation to climate change	
Turnover-based	Million of euros	%	Million of euros	%	Million of euros	%
1. Amount and proportion of taxonomy-eligible but not taxonomy-aligned economic activity referred to in Section 4.26 of Annexes I and II to (EU) Delegated Regulation 2021/2139 in the denominator of the applicable KPI	0.00	0.00%	0.00	0.00%	_	0.00%
2. Amount and proportion of taxonomy-eligible but not taxonomy-aligned economic activity referred to in Section 4.27 of Annexes I and II to (EU) Delegated Regulation 2021/2139 in the denominator of the applicable KPI	0.04	0.00%	0.04	0.00%	_	0.00%
3. Amount and proportion of taxonomy-eligible but not taxonomy-aligned economic activity referred to in Section 4.28 of Annexes I and II to (EU) Delegated Regulation 2021/2139 in the denominator of the applicable KPI	0.24	0.00%	0.24	0.00%	_	0.00%
4. Amount and proportion of taxonomy-eligible but not taxonomy-aligned economic activity referred to in Section 4.29 of Annexes I and II to (EU) Delegated Regulation 2021/2139 in the denominator of the applicable KPI	22.54	0.07%	22.54	0.07%	_	0.00%
5. Amount and proportion of taxonomy-eligible but not taxonomy-aligned economic activity referred to in Section 4.30 of Annexes I and II to (EU) Delegated Regulation 2021/2139 in the denominator of the applicable KPI	3.60	0.01%	3.60	0.01%	_	0.00%
6. Amount and proportion of taxonomy-eligible but not taxonomy-aligned economic activity referred to in Section 4.31 of Annexes I and II to (EU) Delegated Regulation 2021/2139 in the denominator of the applicable KPI	0.09	0.00%	0.09	0.00%	_	0.00%
7. Amount and proportion of other taxonomy-eligible but not taxonomy-aligned economic activities not referred to in rows 1 to 6 above in the denominator of the applicable KPI	2,575.68	8.31%	2,437.93	7.87%	137.75	0.44%
8. Total amount and proportion of taxonomy eligible but not taxonomy-aligned economic activities in the denominator of the applicable KPI	2,602.19	8.40%	2,464.43	7.95%	137.75	0.44%




Template 4 - Taxonomy-eligible economic activities, but not in line therewith - CapEx-	(CCM + CCA)	(CCM + CCA) Cl		itigation	Adaptation to climate change	
based	Million of euros	%	Million of euros	%	Million of euros	%
 Amount and proportion of taxonomy-eligible but not taxonomy-aligned economic activity referred to in Section 4.26 of Annexes I and II to (EU) Delegated Regulation 2021/2139 in the denominator of the applicable KPI 	0.00	0.00%	0.00	0.00%	_	0.00%
2. Amount and proportion of taxonomy-eligible but not taxonomy-aligned economic activity referred to in Section 4.27 of Annexes I and II to (EU) Delegated Regulation 2021/2139 in the denominator of the applicable KPI	0.00	0.00%	0.00	0.00%	-	0.00%
3. Amount and proportion of taxonomy-eligible but not taxonomy-aligned economic activity referred to in Section 4.28 of Annexes I and II to (EU) Delegated Regulation 2021/2139 in the denominator of the applicable KPI	0.13	0.00%	0.13	0.00%	-	0.00%
4. Amount and proportion of taxonomy-eligible but not taxonomy-aligned economic activity referred to in Section 4.29 of Annexes I and II to (EU) Delegated Regulation 2021/2139 in the denominator of the applicable KPI	8.81	0.03%	8.81	0.03%	_	0.00%
5. Amount and proportion of taxonomy-eligible but not taxonomy-aligned economic activity referred to in Section 4.30 of Annexes I and II to (EU) Delegated Regulation 2021/2139 in the denominator of the applicable KPI	0.90	0.00%	0.90	0.00%	_	0.00%
6. Amount and proportion of taxonomy-eligible but not taxonomy-aligned economic activity referred to in Section 4.31 of Annexes I and II to (EU) Delegated Regulation 2021/2139 in the denominator of the applicable KPI	0.12	0.00%	0.12	0.00%	_	0.00%
7. Amount and proportion of other taxonomy-eligible but not taxonomy-aligned economic activities not referred to in rows 1 to 6 above in the denominator of the applicable KPI	2,786.35	8.99%	2,777.76	8.97%	8.59	0.03%
8. Total amount and proportion of taxonomy eligible but not taxonomy-aligned economic activities in the denominator of the applicable KPI	2,796.31	9.03%	2,787.72	9.00%	8.59	0.03%



Template 5 - Non-eligible economic activities as per the taxonomy (denominator) - Turnover-based	Million of euros	%
1. Amount and proportion of economic activity referred to in row 1 of Template 1 that is taxonomy-non-eligible in accordance with Section 4.26 of Annexes I and II to Delegated Regulation 2021/2139 in the denominator of the applicable KPI	_	0.00%
2. Amount and proportion of economic activity referred to in row 2 of Template 1 that is taxonomy-non-eligible in accordance with Section 4.27 of Annexes I and II to Delegated Regulation 2021/2139 in the denominator of the applicable KPI	_	0.00%
3. Amount and proportion of economic activity referred to in row 3 of Template 1 that is taxonomy-non-eligible in accordance with Section 4.28 of Annexes I and II to Delegated Regulation 2021/2139 in the denominator of the applicable KPI	_	0.00%
4. Amount and proportion of economic activity referred to in row 4 of Template 1 that is taxonomy-non-eligible in accordance with Section 4.29 of Annexes I and II to Delegated Regulation 2021/2139 in the denominator of the applicable KPI	_	0.00%
5. Amount and proportion of taxonomy-eligible but not taxonomy-aligned economic activity referred to in Section 4.30 of Annexes I and II to (EU) Delegated Regulation 2021/2139 in the denominator of the applicable KPI	_	0.00%
6. Amount and proportion of economic activity referred to in row 6 of Template 1 that is taxonomy-non-eligible in accordance with Section 4.31 of Annexes I and II to Delegated Regulation 2021/2139 in the denominator of the applicable KPI	_	0.00%
7. Amount and proportion of other taxonomy-non-eligible economic activities not referred to in rows 1 to 6 above in the denominator of the applicable KPI	27,612.99	89.12%
8. Total amount and proportion of taxonomy-non-eligible economic activities in the denominator of the applicable KPI	27,612.99	89.12%

Template 5 - Non-eligible economic activities according to the taxonomy (denominator) - Based on CapEx	Million of euros	%
1. Amount and proportion of economic activity referred to in row 1 of Template 1 that is taxonomy-non-eligible in accordance with Section 4.26 of Annexes I and II to Delegated Regulation 2021/2139 in the denominator of the applicable KPI	_	0.00%
2. Amount and proportion of economic activity referred to in row 2 of Template 1 that is taxonomy-non-eligible in accordance with Section 4.27 of Annexes I and II to Delegated Regulation 2021/2139 in the denominator of the applicable KPI	_	0.00%
3. Amount and proportion of economic activity referred to in row 3 of Template 1 that is taxonomy-non-eligible in accordance with Section 4.28 of Annexes I and II to Delegated Regulation 2021/2139 in the denominator of the applicable KPI	_	0.00%
4. Amount and proportion of economic activity referred to in row 4 of Template 1 that is taxonomy-non-eligible in accordance with Section 4.29 of Annexes I and II to Delegated Regulation 2021/2139 in the denominator of the applicable KPI	_	0.00%
5. Amount and proportion of taxonomy-eligible but not taxonomy-aligned economic activity referred to in Section 4.30 of Annexes I and II to (EU) Delegated Regulation 2021/2139 in the denominator of the applicable KPI	_	0.00%
6. Amount and proportion of economic activity referred to in row 6 of Template 1 that is taxonomy-non-eligible in accordance with Section 4.31 of Annexes I and II to Delegated Regulation 2021/2139 in the denominator of the applicable KPI	_	0.00%
7. Amount and proportion of other taxonomy-non-eligible economic activities not referred to in rows 1 to 6 above in the denominator of the applicable KPI	27,114.42	87.52%
8. Total amount and proportion of taxonomy-non-eligible economic activities in the denominator of the applicable KPI	27,114.42	87.52%



Templates insurance business (VidaCaixa)

		Insurance and UL	
Template for the key indicator of gains or losses of insurance and reinsurance companies (investments)	Indicator	Million of euros	%
The weighted average value of all investments aimed at financing economic activities that are in line with the axonomy or are linked to these activities, in relation to the value of the total assets covered by the KPI, with the	Turnover-based: %	1,124.93	3.33%
ollowing weightings for investments in companies	CapEx-based: %	1,669.85	4.94%
The percentage of the assets covered by the KPI in relation to the total investments of insurance or reinsurance companies (total assets managed). Except investments in sovereign entities	Coverage ratio: %	33,801.24	37.45%
Additional and complementary disclosures: breakdown of the KPI denominator			
The percentage of derivatives1 in relation to the total assets covered by the KPI ¹	%	1,379.16	4.08%
Proportion of exposures to financial and non-financial companies that are EU members not subject to Articles	Non-financial undertaking: %	1,443.55	4.27%
19bis and 29bis of Directive 2013/34/EU in total assets covered by the KPI	Financial companies: %	1,661.39	4.92%
Proportion of exposures to financial and non-financial companies of non-EU countries not subject to Articles	Non-financial undertaking: %	10,075.93	29.81%
19bis and 29bis of Directive 2013/34/EU in total assets covered by the KPI	Financial companies: %	3,729.65	11.03%
Toportion of exposures to financial and non-financial companies subject to Articles Topis and 20015 of Directive	Non-financial undertaking: %	6,395.21	18.92%
2013/34/EU in total assets covered by the KPI	Financial companies: %	4,747.91	14.05%
The proportion of exposures to other counterparties in the total assets covered by the KPI	%	4,368.45	12.92%
The proportion of investments by insurance and reinsurance companies that are not linked to life insurance contracts and by virtue of which the investment risk is borne by policyholders, which are aimed at financing activities that are in line with the taxonomy or are linked to these activities	%	14,788.88	43.75%
The value of all investments financing not taxonomy-eligible economic activities, in relation to the value of the otal assets covered by the KPI	%	28,314.29	83.77%
The value of all investments financing taxonomy-eligible economic activities, but are not in line therewith, in relation to the value of the total assets covered by the KPI ²	%	4,362.03	12.90%
Additional and complementary disclosures: breakdown of the KPI numerator		0.00	0.00%
	Non-financial companies over the business volume: %	673.37	1.99%
The proportion of exposures in line with the taxonomy versus financial and non-financial companies subject to Articles 19bis and 29bis in the total assets covered by the KPI	Financial companies over the business volume: $\%$	179.71	0.53%
	Non-financial companies over the CapEx: %	1,061.77	3.14%
	Financial companies over the CapEx: %	336.24	0.99%
contracts and by virtue of which the investment risk is borne by policyholders, which are aimed at financing	Turnover-based: %	717.56	2.12%
activities that are in line with the taxonomy or are linked to these activities	Over the CapEx volume: %	1,010.67	2.99%
The proportion of exposures in the with the taxonomy versus other counterparties in the total assets covered	Turnover-based: %	271.84	0.80%
by the KPI	Over the CapEx volume: %	271.84	0.80%

¹ Includes investment derivatives such as futures and options.

² The value of investments funding economic activities that are eligible under the taxonomy but do not fully comply amounts to 12.90% of the total assets measured by the KPI. Of this, 10.43% qualifies towards climate-related goals (Objectives 1 and 2), while 2.47% align with non-climate objectives (Objectives 4-6). Note: For the insurance, pension plan, and voluntary social welfare fund sectors, the eligibility and alignment of portfolio components were assessed using data directly reported by the companies involved, which was supplied by the ESG data specialist, Clarity AI.



		Insurance and UL	
Template for the key indicator of gains or losses of insurance and reinsurance companies (investments)	Indicator	Million of euros	%
Breakdown of the KPI numerator by environmental objective			
Activities that are in line with the taxonomy, provided that the assessment of social guarantees and the lack of signature of the second secon	gnificant damage is positive:		
	Total over the turnover: %	1,113.81	3.30%
	Total over the CapEx volume: %	1,668.54	4.94%
1) Climate change mitigation	Transition activities over the turnover: %	35.70	0.11%
	Transition activities over the CapEx volume: %	68.16	0.20%
	Facilitating activities over the turnover: %	525.83	1.56%
	Facilitating activities over the CapEx volume: %	756.28	2.24%
	Total over the turnover: %	11.12	0.03%
2) Climate change adaptation	Total over the CapEx volume: %	1.31	0.00%
	Facilitating activities over the turnover: %	0.00	0.00%
	Facilitating activities over the CapEx volume: %	0.00	0.00%
	Total over the turnover: %	ND	ND
	Total over the CapEx volume: %	ND	ND
2) Sustainable use and protection of water and marine resources	Transition activities over the turnover: %	ND	ND
3) Sustainable use and protection of water and marine resources	Transition activities over the CapEx volume: %	ND	ND
	Facilitating activities over the turnover: %	ND	ND
	Facilitating activities over the CapEx volume: %	ND	ND



		Insurance and UL	
Template for the key indicator of gains or losses of insurance and reinsurance companies (investments)	Indicator	Million of euros	%
	Total over the turnover: %	ND	ND
	Total over the CapEx volume: %	ND	ND
ነ) Transition to a circular economy	Transition activities over the turnover: %	ND	ND
	Transition activities over the CapEx volume: %	ND	ND
	Facilitating activities over the turnover: %	ND	ND
	Facilitating activities over the CapEx volume: %	ND	ND
	Total over the turnover: %	ND	ND
	Total over the CapEx volume: %	ND	ND
5) Pollution prevention and control	Transition activities over the turnover: %	ND	ND
	Transition activities over the CapEx volume: %	ND	ND
	Facilitating activities over the turnover: %	ND	ND
	Facilitating activities over the CapEx volume: %	ND	ND
	Total over the turnover: %	ND	ND
	Total over the CapEx volume: %	ND	ND
6) Protection and restoration of biodiversity and ecosystems	Transition activities over the turnover: %	ND	ND
	Transition activities over the CapEx volume: %	ND	ND
	Facilitating activities over the turnover: %	ND	ND
	Facilitating activities over the CapEx volume: %	ND	ND



Templates nuclear energy and gas (insurance business)

Template 1 - Activities related to nuclear energy and fossil gas	Indicator	Insurance and UL (breakdown Annex X)
Nuclear energy related activities		
1. The undertaking carries out, funds or has exposures to research, development, demonstration and deployment of innovative electricity generation facilities that produce energy from nuclear processes with minimal waste from the fuel cycle.	YES/NO	YES
The undertaking carries out, funds or has exposures to construction and safe operation of new nuclear installations to produce electricity or process heat, including for the purposes of district heating or industrial processes such as hydrogen production, as well as their safety upgrades, using best available technologies.	YES/NO	YES
3. The undertaking carries out, funds or has exposures to safe operation of existing nuclear installations that produce electricity or process heat, including for the purposes of district heating or industrial processes such as hydrogen production from nuclear energy, as well as their safety upgrades.	YES/NO	YES
Fossil gas related activities		
4. The undertaking carries out, funds or has exposures to construction or operation of electricity generation facilities that produce electricity using fossil gaseous fuels.	YES/NO	YES
5. The undertaking carries out, funds or has exposures to construction, refurbishment, and operation of combined heat/cool and power generation facilities using fossil gaseous fuels.	YES/NO	YES
6. The undertaking carries out, funds or has exposures to construction, refurbishment and operation of heat generation facilities that produce heat/cool using fossil gaseous fuels.	YES/NO	YES



Template 2 - Economic activities in line with the taxonomy (denominator) - Turnover-	(CCM + CCA)		Climate change mitigation Adaptation to a		Adaptation to clin	climate change	
based	Million of euros	%	Million of euros	%	Million of euros	%	
1. Amount and proportion of taxonomy-aligned economic activity referred to in Section 4.26 of Annexes I and II to (EU) Delegated Regulation 2021/2139 in the denominator of the applicable KPI	0.04	0.00%	0.04	0.00%	_	0.00%	
2. Amount and proportion of taxonomy-aligned economic activity referred to in Section 4.27 of Annexes I and II to (EU) Delegated Regulation 2021/2139 in the denominator of the applicable KPI	0.23	0.00%	0.23	0.00%	_	0.00%	
3. Amount and proportion of taxonomy-aligned economic activity referred to in Section 4.28 of Annexes I and II to (EU) Delegated Regulation 2021/2139 in the denominator of the applicable KPI	77.62	0.23%	77.62	0.23%	_	0.00%	
4. Amount and proportion of taxonomy-aligned economic activity referred to in Section 4.29 of Annexes I and II to (EU) Delegated Regulation 2021/2139 in the denominator of the applicable KPI	0.00	0.00%	0.00	0.00%	_	0.00%	
5. Amount and proportion of taxonomy-aligned economic activity referred to in Section 4.30 of Annexes I and II to (EU) Delegated Regulation 2021/2139 in the denominator of the applicable KPI	0.13	0.00%	0.13	0.00%	_	0.00%	
6. Amount and proportion of taxonomy-aligned economic activity referred to in Section 4.31 of Annexes I and II to (EU) Delegated Regulation 2021/2139 in the denominator of the applicable KPI	0.17	0.00%	0.17	0.00%	_	0.00%	
7. Amount and proportion of other taxonomy-aligned economic activities not referred to in rows 1 to 6 above in the denominator of the applicable KPI	1,046.74	3.10%	1,035.62	3.06%	11.12	0.03%	
8. Total applicable KPI	33,801.24	100.00%	33,801.24	100.00%	33,801.24	100.00%	



Template 2 - Economic activities in line with the taxonomy (denominator) - CapEx-	(CCM + CCA)		Climate change mitigation Adaptation to cli		limate change	
based	Million of euros	%	Million of euros	%	Million of euros	%
1. Amount and proportion of taxonomy-aligned economic activity referred to in Section 4.26 of Annexes I and II to (EU) Delegated Regulation 2021/2139 in the denominator of the applicable KPI	0.03	0.00%	0.03	0.00%	_	0.00%
2. Amount and proportion of taxonomy-aligned economic activity referred to in Section 4.27 of Annexes I and II to (EU) Delegated Regulation 2021/2139 in the denominator of the applicable KPI	10.74	0.03%	10.74	0.03%	_	0.00%
3. Amount and proportion of taxonomy-aligned economic activity referred to in Section 4.28 of Annexes I and II to (EU) Delegated Regulation 2021/2139 in the denominator of the applicable KPI	65.06	0.19%	65.06	0.19%	_	0.00%
4. Amount and proportion of taxonomy-aligned economic activity referred to in Section 4.29 of Annexes I and II to (EU) Delegated Regulation 2021/2139 in the denominator of the applicable KPI	0.11	0.00%	0.11	0.00%	_	0.00%
5. Amount and proportion of taxonomy-aligned economic activity referred to in Section 4.30 of Annexes I and II to (EU) Delegated Regulation 2021/2139 in the denominator of the applicable KPI	1.03	0.00%	1.03	0.00%	_	0.00%
6. Amount and proportion of taxonomy-aligned economic activity referred to in Section 4.31 of Annexes I and II to (EU) Delegated Regulation 2021/2139 in the denominator of the applicable KPI	0.06	0.00%	0.06	0.00%	_	0.00%
7. Amount and proportion of other taxonomy-aligned economic activities not referred to in rows 1 to 6 above in the denominator of the applicable KPI	1,592.83	4.71%	1,591.52	4.71%	1.31	0.00%
8. Total applicable KPI	33,801.24	100.00%	33,801.24	100.00%	33,801.24	100.00%



Template 3 - Economic activities in line with the taxonomy (numerator) - Turnover-	(CCM + CCA)		Climate change n	Climate change mitigation Adaptation to clim		
based	Million of euros	%	Million of euros	%	Million of euros	%
 Amount and proportion of taxonomy-aligned economic activity referred to in Section 4.26 of Annexes I and II to (EU) Delegated Regulation 2021/2139 in the numerator of the applicable KPI 	0.04	0.00%	0.04	0.00%	_	0.00%
2. Amount and proportion of taxonomy-aligned economic activity referred to in Section 4.27 of Annexes I and II to (EU) Delegated Regulation 2021/2139 in the numerator of the applicable KPI	0.23	0.02%	0.23	0.02%	_	0.00%
3. Amount and proportion of taxonomy-aligned economic activity referred to in Section 4.28 of Annexes I and II to (EU) Delegated Regulation 2021/2139 in the numerator of the applicable KPI	77.62	6.90%	77.62	6.97%	_	0.00%
4. Amount and proportion of taxonomy-aligned economic activity referred to in Section 4.29 of Annexes I and II to (EU) Delegated Regulation 2021/2139 in the numerator of the applicable KPI	0.00	0.00%	0.00	0.00%	_	0.00%
5. Amount and proportion of taxonomy-aligned economic activity referred to in Section 4.30 of Annexes I and II to (EU) Delegated Regulation 2021/2139 in the numerator of the applicable KPI	0.13	0.01%	0.13	0.01%	_	0.00%
6. Amount and proportion of taxonomy-aligned economic activity referred to in Section 4.31 of Annexes I and II to (EU) Delegated Regulation 2021/2139 in the numerator of the applicable KPI	0.17	0.02%	0.17	0.02%	_	0.00%
7. Amount and proportion of other taxonomy-aligned economic activities not referred to in rows 1 to 6 above in the numerator of the applicable KPI	1,046.74	93.05%	1,035.62	92.98%	11.12	100.00%
8. Total amount and proportion of taxonomy-aligned economic activities in the numerator of the applicable KPI	1,124.93	100.00%	1,113.81	100.00%	11.12	100.00%



	(CCM + CCA)		Climate change mitigation		Adaptation to climate change	
Template 3 - Economic activities in line with the taxonomy (numerator) - CapEx-based	Million of euros	%	Million of euros	%	Million of euros	%
 Amount and proportion of taxonomy-aligned economic activity referred to in Section 4.26 of Annexes I and II to (EU) Delegated Regulation 2021/2139 in the numerator of the applicable KPI 	0.03	0.00%	0.03	0.00%	_	0.00%
2. Amount and proportion of taxonomy-aligned economic activity referred to in Section 4.27 of Annexes I and II to (EU) Delegated Regulation 2021/2139 in the numerator of the applicable KPI	10.74	0.64%	10.74	0.64%	_	0.00%
3. Amount and proportion of taxonomy-aligned economic activity referred to in Section 4.28 of Annexes I and II to (EU) Delegated Regulation 2021/2139 in the numerator of the applicable KPI	65.06	3.90%	65.06	3.90%	_	0.00%
4. Amount and proportion of taxonomy-aligned economic activity referred to in Section 4.29 of Annexes I and II to (EU) Delegated Regulation 2021/2139 in the numerator of the applicable KPI	0.11	0.01%	0.11	0.01%	_	0.00%
5. Amount and proportion of taxonomy-aligned economic activity referred to in Section 4.30 of Annexes I and II to (EU) Delegated Regulation 2021/2139 in the numerator of the applicable KPI	1.03	0.06%	1.03	0.06%	_	0.00%
6. Amount and proportion of taxonomy-aligned economic activity referred to in Section 4.31 of Annexes I and II to (EU) Delegated Regulation 2021/2139 in the numerator of the applicable KPI	0.06	0.00%	0.06	0.00%	_	0.00%
7. Amount and proportion of other taxonomy-aligned economic activities not referred to in rows 1 to 6 above in the numerator of the applicable KPI	1,592.83	95.39%	1,591.52	95.38%	1.31	100.00%
8. Total amount and proportion of taxonomy-aligned economic activities in the numerator of the applicable KPI	1,669.85	100.00%	1,668.54	100.00%	1.31	100.00%



Template 4 - Taxonomy-eligible economic activities, but not in line therewith -	(CCM + CCA)		Climate change m	nitigation	Adaptation to clin	climate change	
Turnover-based	Million of euros	%	Million of euros	%	Million of euros	%	
 Amount and proportion of taxonomy-eligible but not taxonomy-aligned economic activity referred to in Section 4.26 of Annexes I and II to (EU) Delegated Regulation 2021/2139 in the denominator of the applicable KPI 	0.00	0.00%	0.00	0.00%	_	0.00%	
2. Amount and proportion of taxonomy-eligible but not taxonomy-aligned economic activity referred to in Section 4.27 of Annexes I and II to (EU) Delegated Regulation 2021/2139 in the denominator of the applicable KPI	0.04	0.00%	0.04	0.00%	_	0.00%	
3. Amount and proportion of taxonomy-eligible but not taxonomy-aligned economic activity referred to in Section 4.28 of Annexes I and II to (EU) Delegated Regulation 2021/2139 in the denominator of the applicable KPI	0.36	0.00%	0.36	0.00%	-	0.00%	
4. Amount and proportion of taxonomy-eligible but not taxonomy-aligned economic activity referred to in Section 4.29 of Annexes I and II to (EU) Delegated Regulation 2021/2139 in the denominator of the applicable KPI	45.64	0.14%	45.64	0.14%	_	0.00%	
5. Amount and proportion of taxonomy-eligible but not taxonomy-aligned economic activity referred to in Section 4.30 of Annexes I and II to (EU) Delegated Regulation 2021/2139 in the denominator of the applicable KPI	6.71	0.02%	6.71	0.02%	_	0.00%	
6. Amount and proportion of taxonomy-eligible but not taxonomy-aligned economic activity referred to in Section 4.31 of Annexes I and II to (EU) Delegated Regulation 2021/2139 in the denominator of the applicable KPI	0.51	0.00%	0.51	0.00%	_	0.00%	
7. Amount and proportion of other taxonomy-eligible but not taxonomy-aligned economic activities not referred to in rows 1 to 6 above in the denominator of the applicable KPI	3,471.77	10.27%	3,301.31	9.77%	170.46	0.50%	
8. Total amount and proportion of taxonomy eligible but not taxonomy-aligned economic activities in the denominator of the applicable KPI	3,525.03	10.43%	3,354.57	9.92%	170.46	0.50%	



Template 4 - Taxonomy-eligible economic activities, but not in line therewith - CapEx-	(CCM + CCA) Climate change mitigation		itigation	Adaptation to climate change		
based	Million of euros	%	Million of euros	%	Million of euros	%
 Amount and proportion of taxonomy-eligible but not taxonomy-aligned economic activity referred to in Section 4.26 of Annexes I and II to (EU) Delegated Regulation 2021/2139 in the denominator of the applicable KPI 	0.00	0.00%	0.00	0.00%	_	0.00%
2. Amount and proportion of taxonomy-eligible but not taxonomy-aligned economic activity referred to in Section 4.27 of Annexes I and II to (EU) Delegated Regulation 2021/2139 in the denominator of the applicable KPI	0.01	0.00%	0.01	0.00%	_	0.00%
3. Amount and proportion of taxonomy-eligible but not taxonomy-aligned economic activity referred to in Section 4.28 of Annexes I and II to (EU) Delegated Regulation 2021/2139 in the denominator of the applicable KPI	0.28	0.00%	0.28	0.00%	_	0.00%
4. Amount and proportion of taxonomy-eligible but not taxonomy-aligned economic activity referred to in Section 4.29 of Annexes I and II to (EU) Delegated Regulation 2021/2139 in the denominator of the applicable KPI	22.19	0.07%	22.19	0.07%	-	0.00%
5. Amount and proportion of taxonomy-eligible but not taxonomy-aligned economic activity referred to in Section 4.30 of Annexes I and II to (EU) Delegated Regulation 2021/2139 in the denominator of the applicable KPI	3.20	0.01%	3.20	0.01%	_	0.00%
6. Amount and proportion of taxonomy-eligible but not taxonomy-aligned economic activity referred to in Section 4.31 of Annexes I and II to (EU) Delegated Regulation 2021/2139 in the denominator of the applicable KPI	0.94	0.00%	0.94	0.00%	-	0.00%
7. Amount and proportion of other taxonomy-eligible but not taxonomy-aligned economic activities not referred to in rows 1 to 6 above in the denominator of the applicable KPI	3,724.22	11.02%	3,715.89	10.99%	8.33	0.02%
8. Total amount and proportion of taxonomy eligible but not taxonomy-aligned economic activities in the denominator of the applicable KPI	3,750.85	11.10%	3,742.51	11.07%	8.33	0.02%



Template 5 - Non-eligible economic activities as per the taxonomy (denominator) - Turnover-based	Million of euros	%
1. Amount and proportion of economic activity referred to in row 1 of Template 1 that is taxonomy-non-eligible in accordance with Section 4.26 of Annexes I and II to Delegated Regulation 2021/2139 in the denominator of the applicable KPI	_	0.00%
2. Amount and proportion of economic activity referred to in row 2 of Template 1 that is taxonomy-non-eligible in accordance with Section 4.27 of Annexes I and II to Delegated Regulation 2021/2139 in the denominator of the applicable KPI	_	0.00%
3. Amount and proportion of economic activity referred to in row 3 of Template 1 that is taxonomy-non-eligible in accordance with Section 4.28 of Annexes I and II to Delegated Regulation 2021/2139 in the denominator of the applicable KPI	_	0.00%
4. Amount and proportion of economic activity referred to in row 4 of Template 1 that is taxonomy-non-eligible in accordance with Section 4.29 of Annexes I and II to Delegated Regulation 2021/2139 in the denominator of the applicable KPI	_	0.00%
5. Amount and proportion of taxonomy-eligible but not taxonomy-aligned economic activity referred to in Section 4.30 of Annexes I and II to (EU) Delegated Regulation 2021/2139 in the denominator of the applicable KPI	_	0.00%
6. Amount and proportion of economic activity referred to in row 6 of Template 1 that is taxonomy-non-eligible in accordance with Section 4.31 of Annexes I and II to Delegated Regulation 2021/2139 in the denominator of the applicable KPI	_	0.00%
7. Amount and proportion of other taxonomy-non-eligible economic activities not referred to in rows 1 to 6 above in the denominator of the applicable KPI	29,151.28	84.15%
8. Total amount and proportion of taxonomy-non-eligible economic activities in the denominator of the applicable KPI	29,151.28	84.15%

Template 5 - Non-eligible economic activities as per the taxonomy (denominator) - CapEx-based	Million of euros	%
1. Amount and proportion of economic activity referred to in row 1 of Template 1 that is taxonomy-non-eligible in accordance with Section 4.26 of Annexes I and II to Delegated Regulation 2021/2139 in the denominator of the applicable KPI	_	0.00%
2. Amount and proportion of economic activity referred to in row 2 of Template 1 that is taxonomy-non-eligible in accordance with Section 4.27 of Annexes I and II to Delegated Regulation 2021/2139 in the denominator of the applicable KPI	-	0.00%
3. Amount and proportion of economic activity referred to in row 3 of Template 1 that is taxonomy-non-eligible in accordance with Section 4.28 of Annexes I and II to Delegated Regulation 2021/2139 in the denominator of the applicable KPI	_	0.00%
4. Amount and proportion of economic activity referred to in row 4 of Template 1 that is taxonomy-non-eligible in accordance with Section 4.29 of Annexes I and II to Delegated Regulation 2021/2139 in the denominator of the applicable KPI	_	0.00%
5. Amount and proportion of taxonomy-eligible but not taxonomy-aligned economic activity referred to in Section 4.30 of Annexes I and II to (EU) Delegated Regulation 2021/2139 in the denominator of the applicable KPI	_	0.00%
6. Amount and proportion of economic activity referred to in row 6 of Template 1 that is taxonomy-non-eligible in accordance with Section 4.31 of Annexes I and II to Delegated Regulation 2021/2139 in the denominator of the applicable KPI	-	0.00%
7. Amount and proportion of other taxonomy-non-eligible economic activities not referred to in rows 1 to 6 above in the denominator of the applicable KPI	28,380.55	81.69%
8. Total amount and proportion of taxonomy-non-eligible economic activities in the denominator of the applicable KPI	28,380.55	81.69%